

History, classification and importance of starter cultures in dairy industry

Starter cultures are selected bacterial or fungal strains of food-grade microorganisms of known and stable metabolic activities, either pure or mixed, used to initiate a fermentation process.



Introduction to Starters.....

Starter cultures are a group of active, carefully selected and desirable microorganisms that are used in the production of cultured dairy products (dahi, yoghurt and cheese). These cultures are needed to produce the desired effect in the finished product through the process of fermentation.

Since natural microflora of milk is inefficient and destroyed by the heat treatments, a starter can produce particular characteristics (appearance, body, texture, flavour) in the milk.

They produce lactic acid from lactose. Certain starters are added specifically for their ability to produce flavour compounds (diacetyl). The lower pH of cultured products can be inhibitory to certain spoilage organisms.

Function of Starters.....

Function	Result							
Acid production	Gel formation							
	Expulsion (syneresis) of whey for texturing							
	Preservation of milk							
	\Box Helps in the development of flavour							
Flavour	□ Formation of flavour compounds like diacetyl and							
	acetaldehyde							
Preservation	□ Lowering of pH and redox potential							
1 reservation	Dowering of pit and redox potential							
	Production of lactic acid							
	Production of antibiotics							
	\Box Production of H ₂ O ₂							
	□ Production of acetate							
Gas formation	Eye formation in certain cheeses							
	□ Production of open texture Ex. blue veined cheese							
Stabilizer formation	-							
Stabilizer formation	Development of body and viscosity							
	Ex. Polysaccharide materials							
Lactose utilization	\Box Reduces the development of gas and off flavours							
	Suitable for lactose intolerant people							
Lowering of redox potential	□ Helps in preservation							
F								
	Helps in development of flavour							
Protochusic and linelysic								
Proteolysis and lipolysis	Helpful in the ripening/maturation of cheeses							
Miscellaneous compounds	Production of alcohol in kefir and kumis							

History of Starter Cultures and Fermented Milks

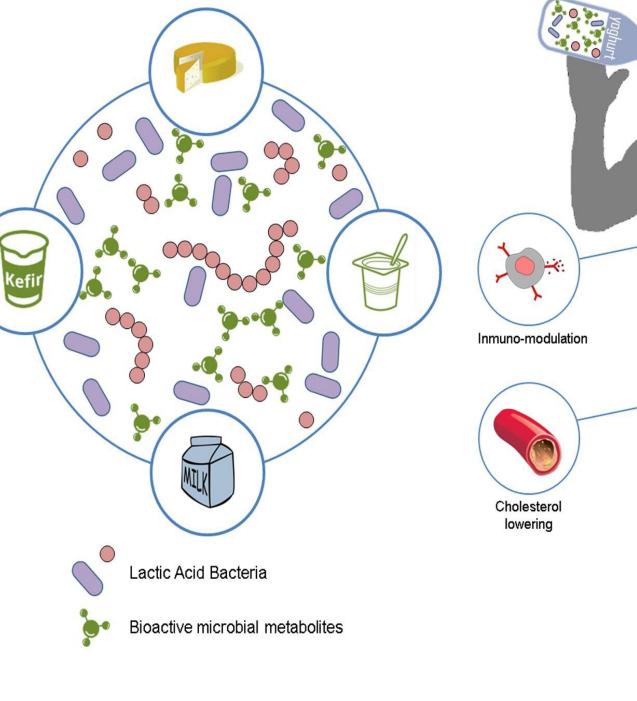
- Fermented foods are of great significance since they provide vast quantities of nutritious foods in a wide diversity of flavors, aromas and textures enriching the human diet.
- Over 3500 traditional, fermented foods exist worldwide. Fermented foods have been with us since early ages and of these fermented milks have long been an important component of nutrition and diet. Originally fermented milks were developed as a means of preserving nutrients.
- Our ancestors acquired the knowledge to use milk though they did not know about the existence of microorganisms. When milk was left at room temperature, it was spontaneously fermented and was used as such or after dilution with water. By trial and error, the practice of inoculating milk with a small amount of previously fermented milk was developed. Heating the milk before inoculation increased the quality of the product and specific, traditional fermented milk products were developed.
- About 200 years ago, cheese and butter production became industrialized. Traditional products were standardized and starters were grown in manufacturing plants. In the late 19th century companies specialized in starter production were founded where starters were undefined, containing an unknown mixture of different strains of the suitable species. Later, starters were analyzed and defined, composed of specific strains with selected properties selected to give a standard product.

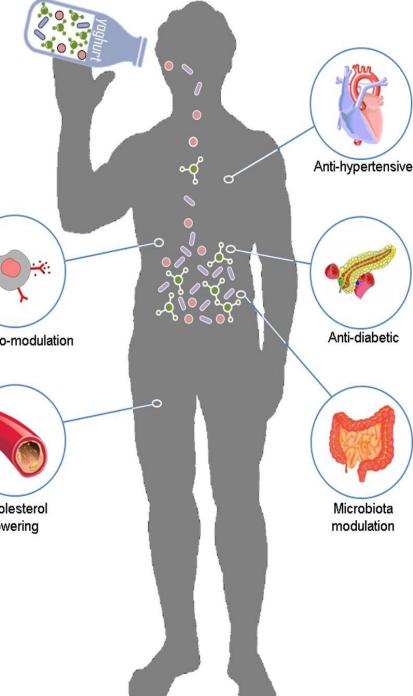
- Consumption of fermented milks has generally increased around the globe over a period from 2001-2004.
- According to another report by Euromonitor, largest fermented dairy market till 2003 was Japan, where the leading brand Yakult is the reference product available for more than 50 years. The next most significant markets are South Korea and Brazil, followed by a number of Western European markets including US probiotic drinking yoghurts (on the basis of portability, snack appeal and health claim).
- In the Indian subcontinent, fermented milk products such as dahi, lassi, buttermilk and shrikhand figure prominently in people's diet.



Significance of Starters in Milk Fermentation.....

- Enrichment of human diet through a wide variety of flavours, aroma and texture of foods.
- Preservation of foods via lactic acid, alcoholic, acetic acid and alkaline fermentations.
- Bio-enrichment of food substantially with proteins, essential amino acids, essential fatty acids and vitamins.
- Detoxification during food fermentation processing.
- Nutritional and physiological benefits such as promotion of growth and digestion, settling effect on the GI tract by deceasing harmful bacteria, improvement of bowel movements, suppression of cancer, suppression of blood cholesterol, suppression of tumors and fulfilling the needs of lactose intolerant people.





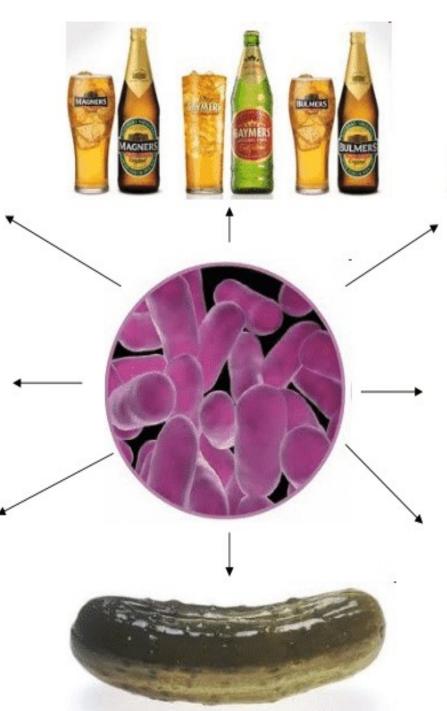
Scope of Fermented Milk Industry.....

- Among various milk products, the fastest market growth is almost six times to that of total dairy sector growth and observed for probiotic based fermented milk products during the last decade. The increasing demand from consumers for dairy products with 'functional' properties is a key factor driving value sales growth in developed markets. This led to the promotion of value-added products (probiotic and other functional yoghurts, reduced-fat, enriched milk products, fermented dairy drinks and organic cheese).
- Another important global trend is increasing demand for consumer convenience.
- Fermented milks containing various nutrients are being tested as curatives for specific diseases and are approaching medical food effectiveness in conventional food format and will continue to be introduced to the food supply.







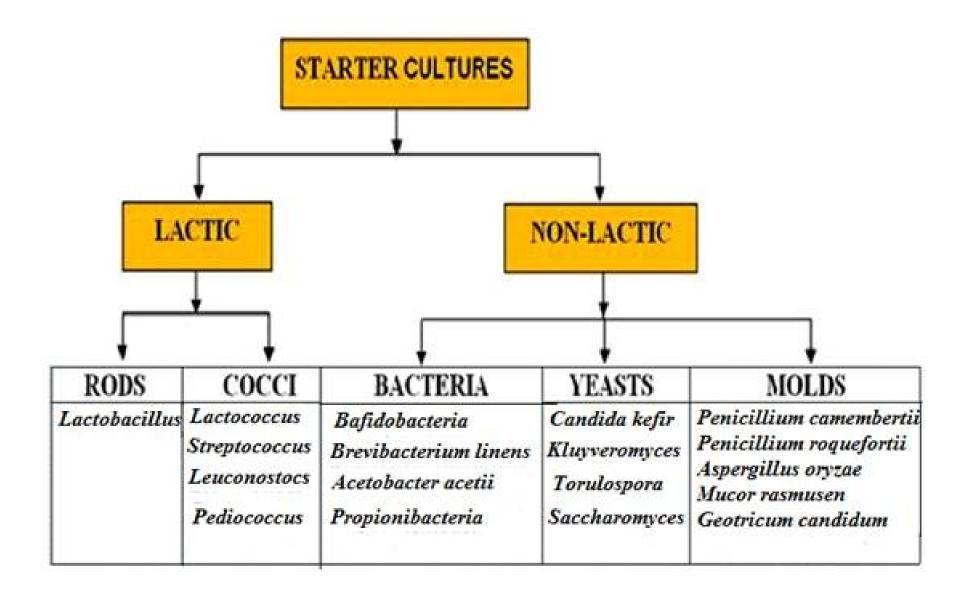


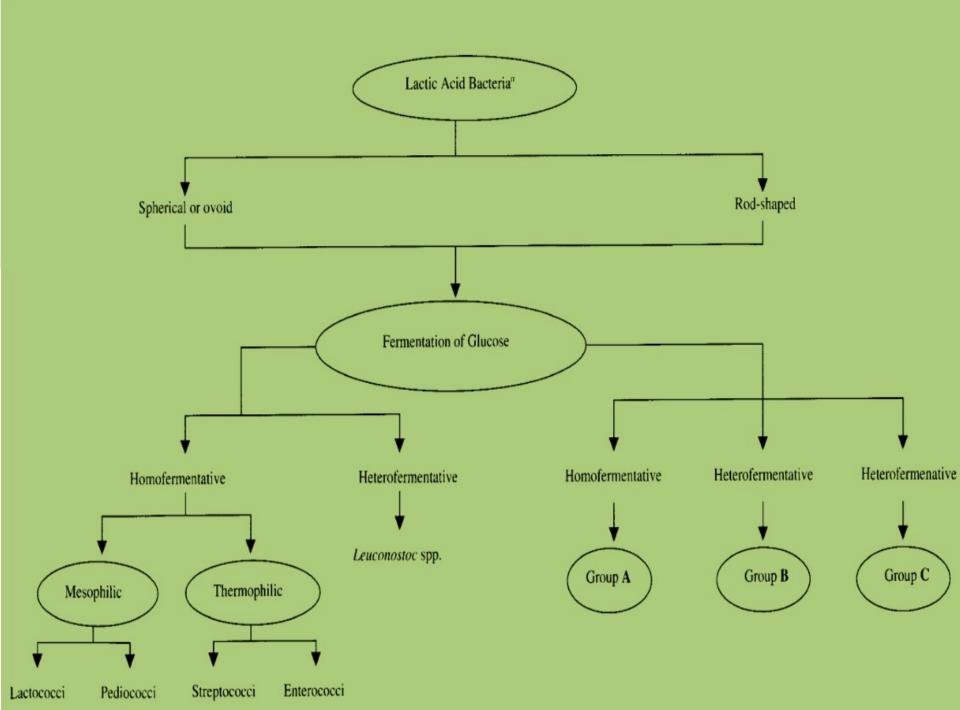






Classification /taxonomic groups as per Bergey's Manual





Genus Lactococcus:

- Consist of L. lactis subsp. lactis, subsp. cremoris and subsp. lactis biovar diacetylactis.
- Share closely related characteristics (a) possession of identical isoprenoid quinones and enzyme, β-phosphogalactase (b) indistinguishable lactic dehydrogenase (c) have identical % of guanine and cytosine.
- *L. lactis* is of significance in dairy fermentations. Cells are cocci, homofermentative, mesophilic in nature that usually occur in chains, although single and paired cells are also found. When grown in milk, more than 95% of their end product is lactic acid.
- Optimum growth temperature is between 25-30°C.
- They are weakly proteolytic and can use milk proteins. Variant, L. lactis subsp. lactis var. diacetylactis converts citrate to diacetyl, CO2, and other compounds. Some lactococci produce
 exopolysaccharide.

Lactococcus lactis subsp lactis				Acid producer but non-flavour producer		
Lactococcus lactis subsp cremoris			oris	Acid producer but non-flavour producer		
Lactococcus	lactis	subsp	lactis	biovar	Both acid & flavour producer	
diacetylactis						

Genus Streptococcus:

- Gram-positive organisms that usually form pairs or chains. In 1937, Sherman separated the genus according to physiological and growth characteristics, especially with regards to temperature limitations on growth. Four general groups designated by Sherman are (1) pyogenic (*S. agalactiae*) (2) viridans (*S.* thermophilus) (3) enterococcus (*S. faecalis*) (4) lactic (*S.* lactis, *S. cremoris*, *S. diacetylactis*).
- The only species used as starter culture is *Streptococcus thermophilus*. This is a yoghurt culture, which is thermophilic in nature with optimum growth temperature of 38-42 C. All are homofermentative organisms.

Genus Leuconostoc:

- Leuconostoc spp. used in the dairy industry are heterofermentative organisms capable of producing diacetyl, carbon dioxide, and acetoin from citrate. Do not hydrolyze arginine, require various B vitamins for growth.
- These organisms are normally used along with lactic acid bacteria in multiple or mixed strain cheese starter cultures, which produces flavour compounds.
- They grow poorly in milk; probably because they are adapted to growth on vegetables and roots and therefore lack sufficient proteolytic ability to grow in milk. When used in cultured milk starters, they convert excess acetaldehyde to diacetyl, thus reducing undesirable "green" flavor.
- L. cremoris, L. citrovorum, L. dextranicum

- Genus Lactobacillus:
- Lactobacillus delbruekii subsp. bulgaricus is used for the preparation of yoghurt along with Streptococcus salivarius subsp. thermophilus. These two organisms exhibit a symbiotic relationship.
- Lactobacillus acidophilus is a probiotic culture, used for preparation of acidophilus milk and other probiotic milk products like Bioghurt etc.



• The members of lactobacilli are classified based on fermentation of glucose into 3 groups:

Classification of lactobacillus based on glucose fermentation

Obligately homofermentative



Ferment hexose sugars to lactic acid by the EMP pathway.

Ferment hexose sugars either only to lactic acid or to LA, acetic acid, ethanol. Pentose sugars are fermented to lactic and acetic acid via the phosphoketolase pathway. This group not usually found in starter cultures but is associated with beneficial secondary fermentation during cheese ripening.

Ferment hexose sugars to LA, acetic acid (or ethanol), and CO2 using the phosphoketolase pathway. These lactobacilli can cause undesirable flavor and gas formation during ripening of cheese.

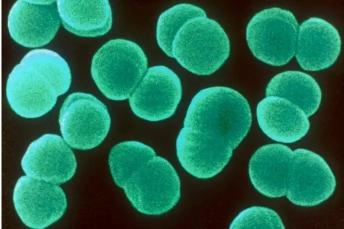
•Facultatively heterofermentative

•Obligately heterofermentative

		Gro	Lactic acid	
Species	Products	at 15°C	at 45°C	isomer
Homofermentative				
L. delbrueckii subsp. bulgaricus	Yogurt, koumiss, kefir, Italian and Swiss cheeses	-	+	D
subsp. lactis	Hard cheese	-	+	D
L. acidophilus	Acidophilus milk, laban	-	+	DL
L. helveticus	Yogurt, Swiss cheese	-	+	DL
Facultatively hetero- fermentative				
<i>L. casei</i> subsp. <i>casei</i> Obligately heterofer- mentative	Hard cheese	+	-	L
L. kefir	Kefir	+	-	DL

Genus Pediococcus:

- The only strains of this genus to be used in dairy starter cultures is *P. acidilactici* and *P. pentosaceus*.
- It divide alternatively in two perpendicular directions to form tetrads that differentiate them morphologically from other lactic acid bacteria.
- The cells do not form spores or capsules, Gram-positive cocci of uniform size, produce DL-lactate, catalase negative and are non-motile.
- Pediococcus spp. have been found in cheese, but represented only a small proportion of the total lactic acid bacteria in the product.



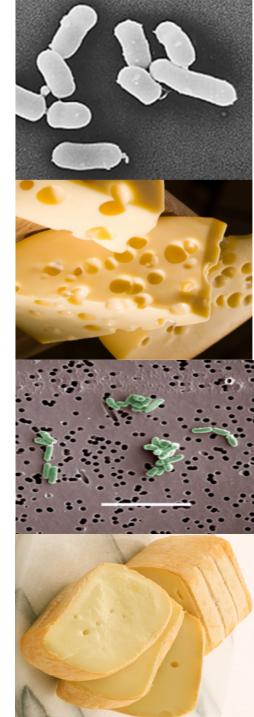
Genus Bifidobacterium:

- Produce lactic and acetic acids in the ratio of 2:3. They have the enzyme fructose-6-phosphate phosphoketolase which is lacking in LAB. Found in the gut of infants, intestines of man, various animals and honeybees. These organisms are generally used in preparation of therapeutic fermented milk products in combination with yoghurt, acidophilus milk or yakult starter cultures.
- Members: B. bifidum, B. longum, B. infantis, B. breve etc.
- The optimum growth temperature is 37-41°C.
- Anaerobic conditions are essential for optimum growth.
- Milk fermented with bifidobacteria has a distinctive vinegar taste due to the production of acetate plus lactate from the metabolism of carbohydrates.



Genus Propionibacterium:

- Propionibacterium spp. are non-sporeforming, pleomorphic, Gram-positive rods that produce large amounts of propionic and acetic acid and CO2 from sugars and LA.
- *P. freudenreichii* and *P. shermanii* are used in Swiss cheese. It has the ability to produce large gas holes in the cheese during ripening/maturation period. *P. jensenii*, *P. thoenii* and *P. acidipropionici* are other organisms present in these genera.
- Genus Brevibacterium:
- B. linens is used as starter culture in preparation of bacterial surface ripened cheeses. It imparts distinctive, reddish orange colour to the rind of Brick and Limburger cheese.



- Genus Enterococcus:
- Gram-positive, catalase-negative cocci, produce L(+) lactic acid homofermentatively from glucose, and also derive energy from degradation of amino acids. They have a phosphoenolpyruvate phosphotransferase (PEP-PTS) system for uptake of lactose and other carbohydrates.
- Used as food safety indicators and have a possible involvement in foodborne illness.
- Enterococci are also used as starter cultures in some southern European cheeses.
- E. faecalis and E. faecium are probiotics for prevention and treatment of intestinal disorders.

Molds are used for the manufacture of some semi-soft cheese varieties and in some fermented milk products. They enhance the flavour and modify slightly the body and texture of curd.

- White mold is used in manufacture of surface mold ripened cheeses (Camembert and Brie cheeses). eg: P. *camemberti*, P. *candidum*
- Blue mold is used in manufacture of internal mold ripened cheeses (Roquefort, Blue Stilton, Danish blue, Gorgonzola cheeses). eg: P. roqueforti
- Other molds like *Mucor rasmusen* used in Norway for the manufacture of ripened skim milk cheese. *Aspergillus oryzae* – used in Japan for the manufacture of Soya milk cheese. *Geotrichum candidum* is used in the manufacture of Villi (cultured product of Finland) where the mold grows on the surface of the milk to form the white velvety layer.



Mold ripened dairy products



Yeasts are used in the manufacture of Kefir and Kumiss Kefir grains: Kefir grains consist of a mixture of different microorganisms such as Candida kefir, Kluyveromyces marxianus, Saccharomyces kefir, Torulopsis kefir. Kumiss: The important starter microflora of kumiss include Torulopsis spp., Kluyveromyces marxianus var lactis, Saccharomyces cerevisiae

