


PRACTICE-7 TO STUDY ABOUT DISEASES OF TURMERIC AND CORIANDER

Practice-7

M.S.Swaminathan School of Agriculture, CUTM




Identification of Turmeric and or and the second se


Shaping Lives... Empowering Communities...

ERSITY



Leaf spot of turmeric





Stem gall of coriander

Procedure of slide preparation

- Place a drop of fluid(Cotton blue or Lactophenol) in the center of the **slide**.
- Position sample(Thickness of 5mm) on liquid, using tweezers.
- At an angle, place one side of the cover slip against the **slide** making contact with outer edge of the liquid drop.
- Lower the cover slowly, avoiding air bubbles.
- Remove excess water with the paper towel.

enturion NIVERSITY

Shaping Lives... Empowering Communities..