


(Cicer arietinum)

Sha in Lives. CALD SEASE
Empowering Communities...

WILT		Fusarium oxysporum f.sp. ciceri
RUST		Uromyces ciceris-arietini
ASCOCHYTA BLIGHT		Ascochyta rabiei (Perfect stage: Mycosphaerella pinodes
STEM AND ROOT ROT OR DRY ROOT ROT		Rhizoctonia bataticola (Pycnidial stage:Macrophomina phaseolina) (Sexual stage: Thanatephorus cucumeris)
GREY MOULD		Botrytis cinerea
BACTERIAL DISEASE		
SEEDLING ROT AND LEAF BLIGHT		Xanthomonas campestris pv.cassiae



WILT

- The disease occurs at two stages of crop growth, seedling stage and flowering stage or adult stage.
- The field symptoms of wilt and death of seedlings or adult plants in patches.
- In field plants show typical symptoms of wilting, i.e., drooping of petioles, rachis and leaflets followed by sudden death of plant.
- All the leaves turn yellow and then light brown and droop prematurely.
- Vascular discolouration is observed on longitudinal splitting of stem.
- Sometimes only a few branches are affected, resulting in partial wilt.
- Seedlings collapse and lie flat on the ground retaining their dull green colour.
- When split open or cut transversely, brown to black discolouration of the internal tissues can be seen.
- The infected plant easily pulled out than the normal plant.

WILT SYMPTOM





PATHOGEN: Fusarium oxysporum f.sp. ciceri

The fungus produces hyaline to light brown, septate and profusely branched hyphae.

<u>Centification</u> on dia are oval to cylindrical, hyaline, single celled, normally arise on University Conidiophores.

- Macroconidia which borne on branched conidiophores, are thin walled, 3
- to 5 septate, fusoid and pointed at both ends.
- **Chlamydospores are rough walled or** smooth, terminal or intercalary, may be formed singly or in pairs in chains.

DISEASE CYCLE

- The fungus may be seed-borne and survives in infected plant debris in soil.
- The primary infection is through chlamydospores in soil, which remain viable upto next crop season.
- The weed hosts also serve as a source of inoculum.
- The secondary spread is through irrigation water, cultural operations and implements.

FAVOURABLE CONDITIONS

High soil temperature (Above 250C), high soil moisture, monocropping and presence of weed hosts like *Cyperus rotundus*, *Tribulus terrestris and Convolvulus arvensis*.



MANAGEMENT

Staping Live at the seeds with Carbendazim or Thiram at 2 g/kg or treat the seeds with Trichoderma viride at 4 g/kg or Pseudonomas fluorescens @ 10g/kg of seed.

- Apply heavy doses of organic manure or green manure.
- Follow 6-year crop rotation with non-host crops.
- Grow resistant cultivers like Kranthi (ICCC 37), Swetha (ICCV-2), ICCV 10, Avrodhi, G 24, C 214, BG 244, Pusa 212 and JG 315.



ASCOCHYTA BLIGHT

- Centurion parts of the plant are attacked.
- Stories disease is usually seen in flowering and podding time as patches of blighted plants in the field.

 Empowering Communities...
- On leaves, small water-soaked necrotic spots appear that enlarge rapidly under favourable conditions leading to blighting of leaves.
- On leaflets, the lesions are round or elongated, with grey centres surrounded by brownish margin
- In hot dry weather, the infection remains in the form of discrete lesions on the leaves, stems, pods and seeds.
- Similar spots may appear on the stem and pods.
- Pycnidia are observed on the blighted parts..
- The spots on the stem and pods have pycnidia arranged in concentric circles as minute block dots.
- The stem and petioles usually break at the point of infection due to girdling.
- If the main stem is girdled at the collar region, the whole plant dies.

PATHOGEN: Ascochyta rabiei (imperfect stage)

[Subdivision-Deuteromycotina, order-Sphaeriales, Family-Mycosphaerellaceae]

Perfect stage: Mycosphaerella pinodes

- [Subdivision-Ascomycotina, order-Sphaeropsidales, Family-Sphaeropsidaceae]
- The fungus produces hyaline to brown and septate mycelium.
- Pycnidia are spherical to sub-globose with a prominent ostiole.
- Conidia are borne on short conidiophores inside the pycnidia. They are hyaline, oval to oblong, straight or

ASCOCHYTA BLIGHT SYMPTOM



FAVOURABLE CONDITIONS

• Neghtute operatures of 100C and day temperature of 200C, rains accompanied by cloudy weather and lexovs is transpy favour the disease spread.

Empowering Communities... DISEASE CYCLE

- The fungus survives in the infected plant debris as pycnidia.
- The pathogen is also externally and internally seed-borne.
- The primary spread is from seed-borne pycnidia and plant debris in the soil.
- The secondary spreads is mainly through air-borne conidia.
- Rain splash also helps in the spread of the disease.

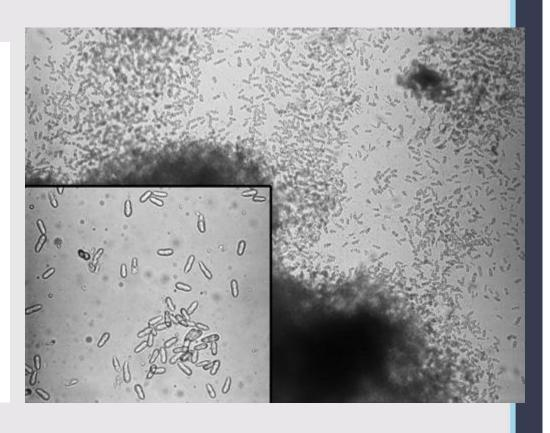
MANAGEMENT


- Grow resistant/tolerant varieties like Gaurav, C 235, G 543, GG 588, GG 688, BG 261 and GNJ 214
- Remove and destroy the infected plant debris in the field.
- Follow crop rotation with cereals.
- Deep sowing of seeds, i.e., 15cm or deeper.
- Intercropping with wheat, barley and mustard.
- Treat the seeds with Thiram 2g or Carbendazim 2 g /kg.



PYCNIDIA AND CONIDIA







GREY MOULD

- For the Grey mould is most likely to first appear as a soft rot at the base of the stem in the collar region.
- The affected tissues become covered with a fluffy grey mould initially.
- As the disease progresses affected plants wither and die.
- > Small black sclerotia may form on the surface of affected tissue when the plant dies.
- In older plants sometimes only a few branches on a plant are affected and the rest of the plant appears quite normal.
- Seedling infection can cause damping-off and considerable thinning of a crop.



GREY MOULD



Causal organism: Botrytis cinerea

Sub-division: Deuteromycotina

Softerist cycle

a saprophyte on decaying plant debris and as soil-borne sclerotia.

• Secondary infection: These fungal spores can be carried from plant to plant by air currents and spread the disease rapidly.

Favourable conditions

• High soil temperature (Above 25°C), high soil moisture, monocropping and presence of weed hosts like *Cyperus rotundus*, *Tribulus terrestris and Convolvulus arvensis*.

Management

Treat the seeds with Carboxin + Thiram (Vitavax power)at 2 g/kg or treat the Centurion with Trichoderma viride at 4 g/kg or Pseudonomas fluorescens @ 10g/kg

Shaping Orthogonal Seeds.

- Apply heavy doses of organic manure or green manure.
- Follow 6-year crop rotation with non-host crops.