


The Economic Impacts of Speculation

Dr. Madhumita Das



Introduction

- Speculative markets serve to improve the price and allocation patterns across space and time as well as to help transfer risks.
- If we look behind the veil of money, we see that ideal speculation reallocates goods from times of feast (when prices are low) to times of famine (when prices are high).



Ideal speculative markets can increase economic efficiency.

- Say that identical consumers have utility schedules in which satisfaction in one year is independent of that in every other year.
- Now suppose that in the first of 2 years there is a big crop say, 3 units per person—while the second year has a small crop of only 1 unit per person.
- If this crop deficiency could be foreseen perfectly, how should the consumption of the 2-year, 4-unit total be spread over the 2 years?
- Neglecting storage, interest, and insurance costs, total utility and economic efficiency for the 2 years together will be maximized only when consumption is equal in each year.

Centurion UNIVERSITY Shaping Lives...

Empowering Communities...

- Why is uniform consumption better than any other division of the available total? Because of the law of diminishing marginal utility.
- This is how we might reason: "Suppose I consume more in the first year than in the second. My marginal utility (MU) in the first year will be low, while it will be high in the second year.
- So if I carry some crop over from the first to the second year, I will be moving consumption from low- MU times to high-MU times.
- When consumption levels are equalized, MU s will be equal and I will be maximizing my total utility."





P₁

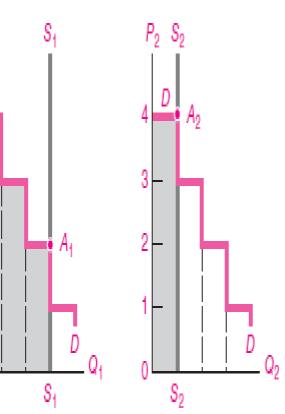
D

4

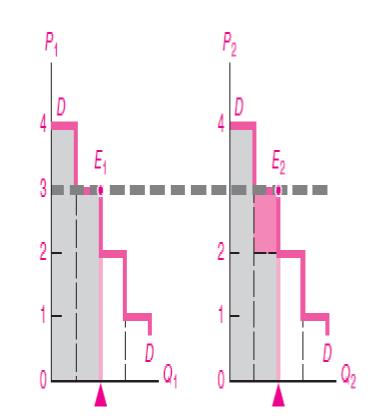
3


2

1




(b) With Carryover





- If we measure utility in dollars, with each dollar always denoting the same marginal utility, the demand curves for the risky commodity would look just like the marginal utility schedule of Figure.
- The two curves of Figure (*a*) show what would happen with no carryover and with unequal consumption. Here, price is determined fi rst at *A* 1, where higher *S* 1 *S* 1 intersects *DD*, and second at *A* 2, where the lower supply *S* 2 *S* 2 intersects *DD*.
- Total utility of the blue shaded areas would add up to only (4 + 3 + 2) + 4, or \$13.



But with optimal carryover of 1 unit to the second year, as shown in Figure 11-2 (b), P s and Q s will be equalized at E 1 and E 2, and the total utility of the shaded areas will add up to (4 + 3) + (4 + 3), or \$14 per person.

- A little analysis can show that the gain in utility of \$1 is measured by Figure (b)'s dark green block, which represents the excess of the second unit's marginal utility over that of the third.
- This shows why the equality of marginal utilities, which is achieved by ideal speculation, is optimal.



THANK YOU