


## **VALUE ADDITION**






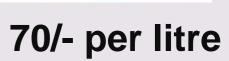
### Value addition


### Value addition

At the most basic level, a value added product simply means any product or action that helps you raise the value of your products or that enables you to increase your profit margin.









### Why value addition:

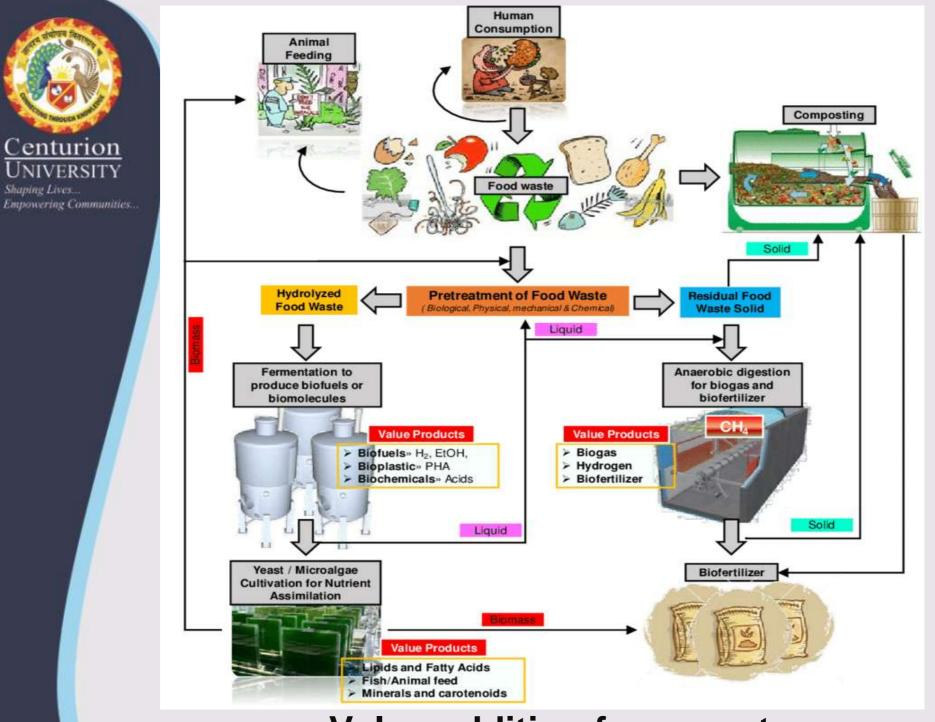
•Reduce post harvest loss thereby increasing the availability of the food.

- •Benefits to farmers and to consumer.
- •Better nutrition.
- •High employment.
- •Increase in export trade and foreign exchange.
- •Improvement in quality of life.



### Methods of value addition

- Value addition by harvesting at proper stage.
- Value addition by cleaning, grading and packing.
- Value addition by processing of fruits.
- Value addition by prolonging shelf life.
- Value addition in processing waste.




#### Value addition from waste



## Preservation.

 The science which deals with the methods of prevention of decay or spoilage of food, thus allowing it to be store in a fit condition for future use.





## **Need for Food Preservation**

- increasing availability of certain foods throughout the year.
- utilization of surplus crops and prevent wastage.
- saving money by preserving foods.
- easier to store, distribute and transport.
- meeting the needs of the people for food in secluded and difficult areas.
- maintaining or creating nutritional value, texture and flavour of food.



## **Principles of preservation**

- Prevention or delay of microbial decomposition.
- Prevention or delay of self decomposition of food.
- Prevention damage by insects, animals, mechanical causes, etc.



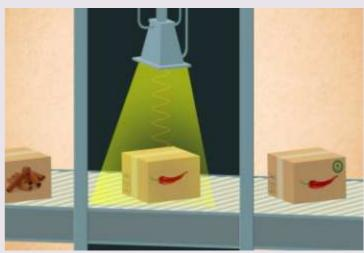





## Prevention or delay of microbial decomposition.

- Asepsis.
- Filtration.
- Drying.
- Anaerobic conditions.
- Chemicals.
- Antibiotics.
- Low temperature







## Prevention or delay of self decomposition of food.

- Blanching.
- Delaying chemical reaction.



Centurion UNIVERSITY Shaping Lives... Empowering Communities..

## Prevention damage by insects, animals, mechanical causes, etc.









Mechanical damage and decay on stored pepper





## METHODS OF PRE SERVATION



## 1.Asepsis.

- Maintaining of general cleanliness(washing/wiping) while picking, grading, packing and transporting of fruits and vegetables.
- Prevents entry of microorganism.





## Preservation by high temperature

Application of heat to the foods leads to the destruction of microorganisms.

- The specific treatment varies with:
- i) The organisms that has to be killed.
- ii) The nature of the food to be preserved
- iii) Other means of preservation that may be used in addition to high temperature.




# 2.Preservation by high temperature



## Preservation by high temperature

High temperatures used for preservation are:


- a) Pasteurization temperature below 100°C.
- b) Heating at about 100°C.
- c) Sterilization temperature above 100°C.



## Pasteurization

- kills part but not all the microorganisms present and the temperature applied is below 1000 C.
- steam, hot H2O, dry heat or electric currents are used.
- Product is cooled immediately after






•

## Methods of pasteurization

- HTST method High temperature and short time (above 70°C)
- LTH method Low temperature and higher time (or) Holding method (60-70°C)





## Methods of pasteurization

- 1. Bottle or holding pasteurization : for preserving fruit juices at home.
- Overflow method : juice is heated at 2.5°C higher than pasteurization temperature before sealing and 2.5°C lower after sealing.
- Flash pasteurization: used in canning of natural orange juice. Juice is heated at 5.5°C above pasteurization and kept for 1 minute.

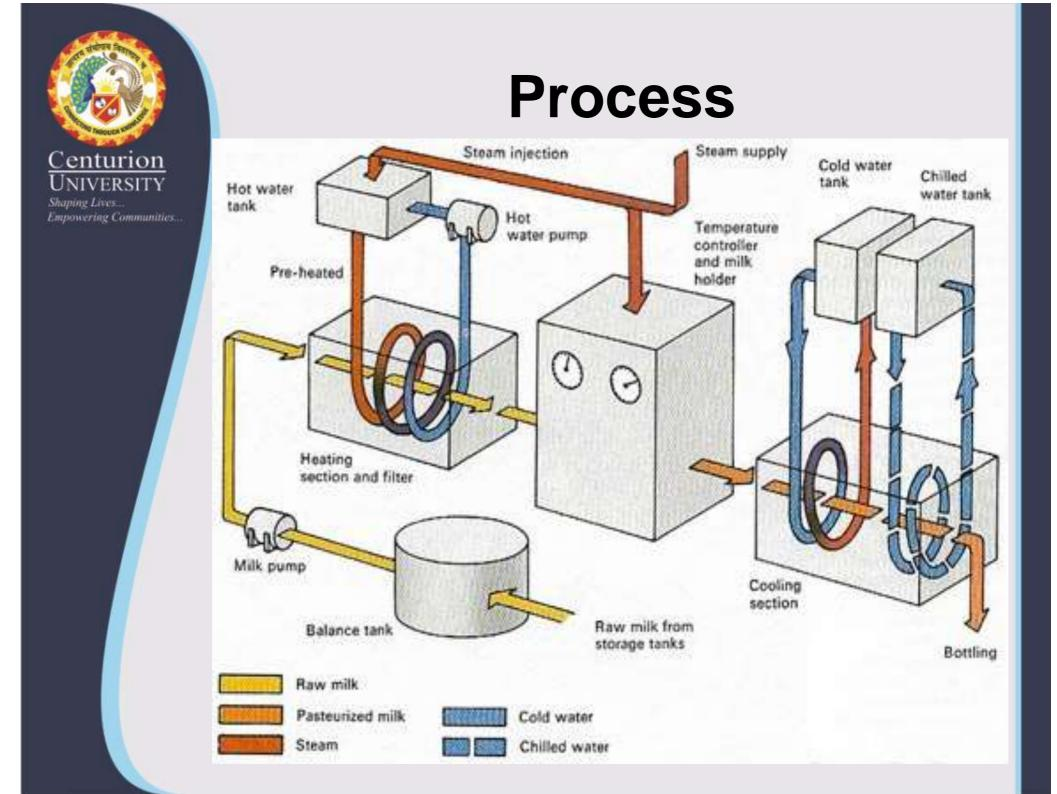





#### FLASH PASTEURIZER

#### **BOTTLE PASTEURIZER**








## Heating at about 100°C.


 Blanching fresh vegetables before freezing or drying involves heating briefly at about 100°C.





## Sterilization

- Temperature above 100<sup>o</sup>C.
- Microorganisms are completely destroyed.
- steam pressure sterilizers such as pressure cookers and autoclaves are used.
- Fruits and tomato products : 100°C for 30min.
- Vegetables : 30-90 min. at 116<sup>o</sup>C



## **Sterilization methods**

- Aseptic canning : Cans are sterilized prior to filling.
- 2. Hot filling : hot product is filled into clean but not necessarily sterile containers.








# 3.Preservation by cold temperature



## PRESERVATION BY LOW TEMPERATURE

- Microbial growth and enzyme reactions are retarded in foods.
- lower the temperature, the greater the retardation.

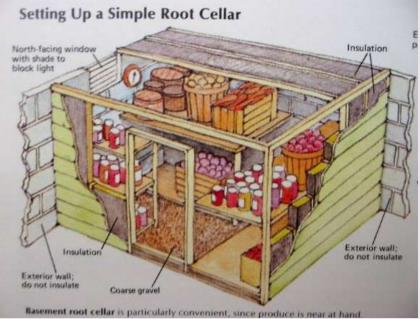
- Low temperature can be produced by:
- 1. Cellar storage (about 15o C).
- 2. Refrigerated (or) chilling (0 to 5o C).




## **Cellar storage**

- The temperature in cellar is lower than 15°C.
- Example: Root crops, potatoes, cabbage, apples, onions etc.









## **Refrigerated (or) chilling**

- Temperature is about 0 to 5<sup>o</sup>C.
  - By means of ice or mechanical refrigeration.
- Enzymatic and microbial changes in the foods are not prevented but are slowed considerably.
- eggs, dairy products, meats, sea foods, vegetables and fruits are stored for limited period of time.






# 4.Preservation by chemicals



### **Chemical preservation**

- A preservative is a substance which is capable of inhibiting, retarding or arresting the growth of microorganisms.
- interferes with the mechanism of cell division, permeability of cell membrane and activity of enzymes.
- preserved squashes and crushes can be kept for a fairly long time even after opening the seal of the bottle.
- should not be injurious to health and should be non-irritant.



## chemical preservatives


- According to the FPO (1955).
- 1. Sulphur dioxide.
- 2. Benzoic acid





#### **Benzoic acid**

Sulphur dioxide.



## Sulphur dioxide

- Oldest antimicrobial agents.
- Preservation of juice, pulp, nectar, squash, crush, cordial and other products.
- It acts as an antioxidant and bleaching agent.
- retards non enzymatic browning.
- Sulphur dioxide has a better preservative action than sodium benzoate against bacteria and moulds.



## Sulphite salts

sodium sulphite.

- sodium bisulphite.
- potassium sulphite.
- potassium bisulphite.
- sodium metabisulphite.
- potassium metabisulphite(MOSTLY USED) stable source of sulphur di oxide.






Metables: Recommended for steam blanch are in such cup of steaming water and blanch are installed to be stored in excess of these metahisted flat. When

And the other preparing fruits and the for the second seco

Becalibur Produces, Secret






•

## Recommendation

According to FPO, the maximum amount of So2 allowed is:


- Fruit juice is 700 ppm.
- Squash, Crush and Cordial 350 ppm.
- RTS and nectar 100 ppm.



## Advantages

- Better preserving action against bacterial fermentation.
- retain the colour of the beverage.
- preserves the surface layer of juices.
- excess of So2 present can be removed either by heating the juice to about 71o C.





## Disadvantages


- It has a bleaching action.
- cannot be used for juices which are to be packed in tin containers.
- Gives a slight taste and colour to freshly prepared beverages.





## **Benzoic acid**

- It is only partially soluble in  $H_2O$ .
- sodium benzoate is commonly used.
- pure sodium benzoate is tasteless and odourless.
- 1 part of **sodium benzoate** is soluble in 1.8 parts of water at ordinary temperature.
- 0.34 parts of **benzoic acid** is soluble in 100 parts of water.




## Recommendation

- According to FPO its permitted level is:
- 1. RTS and nectar is 100 ppm.
- 2. squash, crush and cordial 600 ppm.








## Advanatges.

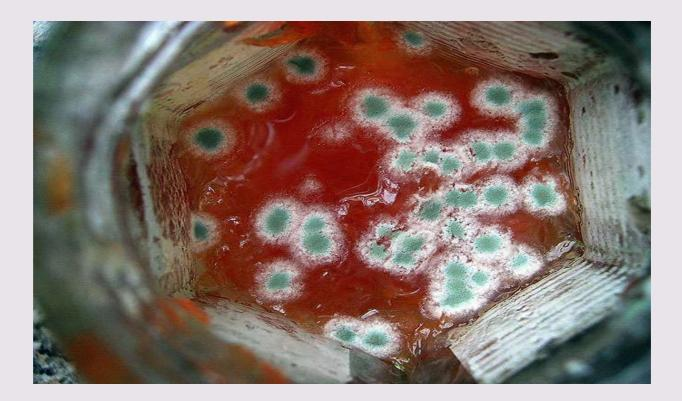
- It used in coloured products of tomato, jamun, pomegranate, plum, watermelon, strawberry, coloured grapes etc.
- Antibacterial action of benzoic acid is increased in the presence of Co2 and acid.
- Benzoic acid is more effective against yeasts.






## Disadvantages

- Cannot be added in solid form.
- It may darken the product on the long run.
- Not that effective against moulds.





•

# 5. Preservation by drying

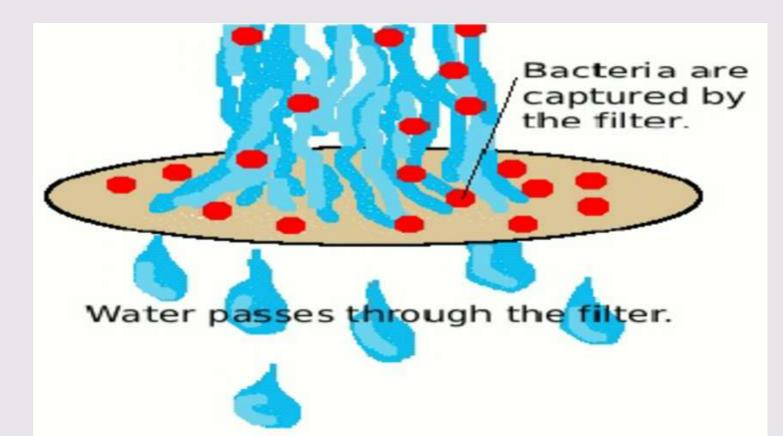
- Removal of moisture to restrict microbial growth.
- Sun drying is the oldest method.
- Mango juice powder is usually prepared by this method.





## 6. Preservation by filtration

- Fruits juices are passed through to filter to retain microorganisms.
- It is used for soft drinks, juices and wine.






## 7. Preservation by carbonation

- Dissolving sufficient CO<sub>2</sub> in a beverage.
- Creates anaerobic conditions and prevent browning and effect of microorganisms.
- Fruit juice beverages:1-8g/litre





## 8. Preservation by sugar.

- Syrups with 66% or ore sugar do not ferment.
- The main principle is **osmosis**.





## 9. Preservation by fermention.

- Oldest method of preservation.
- Foods are preserved in organic acids by microbial action.
- Wines, beers, fermented drinks, fermented pickles etc are preserved.
- 14% alcohol acts as preservatives in wine bottles.
- 2% acetic acid controls spoilage in most products.




### **Fermented products**



#### pickles

#### kimchi




## **Preservation by salt**

- 15-20% salt concentration is enough to preserve products.
- Salt in the form of brine is used in canning and pickling.
- Causes high osmotic pressure.
- Dehydrating food and microorganisms.
- Reduces solubility of oxygen in water.







## 11. Preservation by acids

- Common acidic additives are vinegar(pickles, chutney, etc) and citric acid(squashes, jams, etc).
- 2% acetic acid prevents spoilage .





# 12. Preservation by oil and spices

- A layer of oil top of a food produce create anaerobic condition for microorganisms.
- Turmeric, pepper and asafoetida have a little bacteriostatic effect.







# 13. Preservation by antibiotics.

- Metabolic products of microoraganisms with germicidal effects are antibiotics.
- Examples:
- 1. Nisin canning of mushrooms, tomatoes, milk products, etc.
- 2. Subtilin (10-20 PPM)- asparagus,corn and peas.
- 3. Pimaricin (antifungal)- treats fruits and fruit juices.



### **Antibiotics**





## 14. Preservation by irradiation

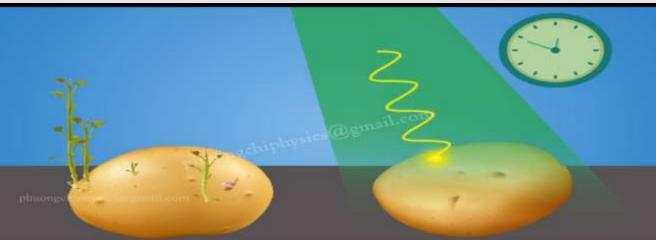
- Sterilization by ionizing radiation(gama rays,electronic beams,etc).
- Also known as cold sterilization.
- According to WHO and internation atomic energy agency 1Mrad is not hazardous.






### **Dosage for different organisms**

- 10<sup>3</sup> 10<sup>7</sup> rad kills microorganisms.
- $10^3 10^6$  rad kills insects.
- $10^2 10^3$  rad harmful to humans.
- 10<sup>3</sup> 10<sup>4</sup> rad inhibits sprounting in potato, onion, carrot, etc.
- 3.0  $\times$  10<sup>6</sup> rad bacterial endosperms.
- 5.0  $\times$  10<sup>4</sup> rad yeast.





# THANK YOU