THERAPEUTIC DRUG MONITORING

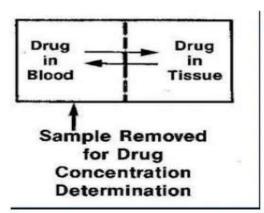


Suman Kumar Mekap

Asst. Professor (Pharmacology) School of Pharmacy and Life Sciences Centurion University, Bhubaneswar

What is therapeutic drug monitoring

 Therapeutic Drug Monitoring is measurement of the plasma concentration level of a drug and the coordination of this serum level with a serum therapeutic range.



Why therapeutic drug monitoring

 Therapeutic drug monitoring can guide the clinician to provide effective and safe drug therapy in the individual patient using serum drug concentration.

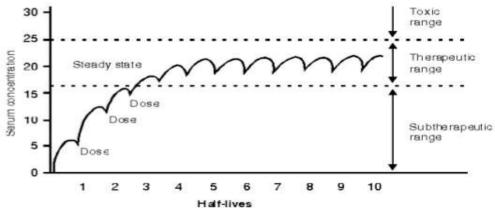


Why should drug level be monitored?

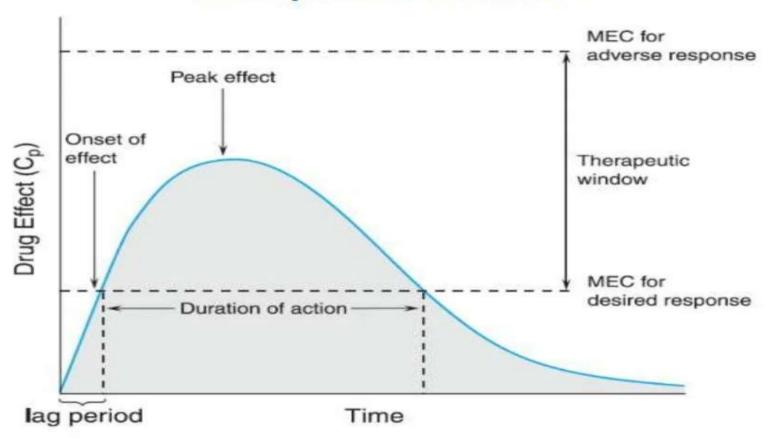
- Certain drugs have a narrow therapeutic range In concentrations above the upper limit of the range, the drug can be toxic
- In concentrations below the lower limit of the range, the drug can be ineffective. Not all patients have the same response at similar doses

Therapeutic range/ therapeutic window

 The therapeutic range/ therapeutic window is the concentration range of drug in plasma where the drug has been shown to be efficacious without causing toxic effects in most people.




Therapeutic window



Where to find information regarding therapeutic range

- Recommended therapeutic ranges can generally be found in the product inserts for drugs that require monitoring.
- They are also available in books such as the Physicians Desk Reference, and articles in the primary medical journals.





Digoxin

- Plasma concentration –response relationship
 - 0.5μcg/L: No therapeutic effect
 - − 0.7 μcg/L: some ↑ in force of contraction of heart
 - 0.8- 2 μcg/L: Optimum therapeutic range
 - 2 -2.5 μcg/L: ↑ risk of toxicity although tolerated in some patients
 - 2.5 μcg/LGastrointestinal, cardiovascular and CNS toxicity

Theophylline

- Plasma concentration response relationship
 - 5mg/L: Ndoronchodilation
 - 5-10 mg/L: Some bronchodilation and possible anti-inflammatory action
 - 10-20 mg/L: optimum bronchodilation, minimum side effects
 - 20-30 mg/L: increased incidence of nausea, vomiting and cardiac arrhythmias
 - 30 mg/L: cardiac arrhythmias & Seizures



Lithium

- Plasma concentration response relationship
 - 0.4mmol/L: Little therapeutic effect
 - 0.4 to 1 mmol/L: Optimum range for prophylaxis of mania
 - 0.8 to 1.2 mmol/L: Optimum range for acute mania
 - 1.2 to 1.5 mmol/L: Causes possible renal impairment
 - 1.5 to 3 mmol/L: Renal impairment, weakness, drowsiness, thirst and diarrhoea
 - 3 to 5 mmol/L:
 Confusion, spasticity, convulsions, coma and deat

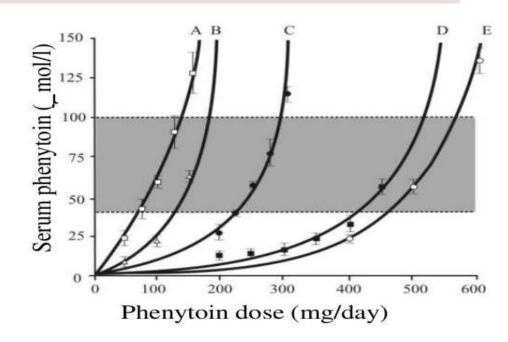
Phenytoin

- 0.5 mg/L: No therapeutic effect
- 5 to 10 mg/L: Some anti-convulsant action
- 10 to 20 mg/L: optimum concentration for anticonvulsant effect
- 20-30 mg/L: Nystagmus, blurred vision
- 30 mg/L: Ataxia, drowsiness, coma



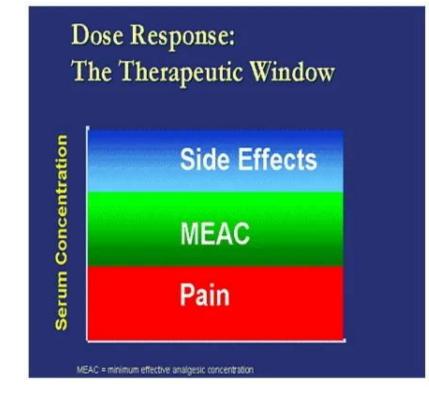
What are indications of TDM

 Drugs for which relationship between dose and plasma concentration is unpredictable, e.g Phenytoin

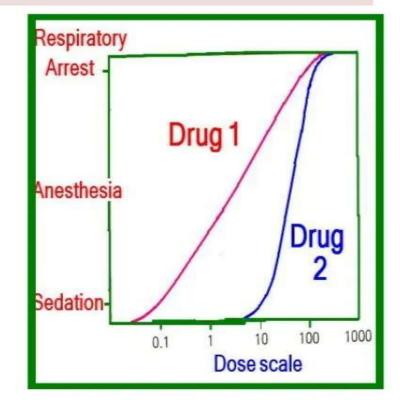


(from A. Richens and A. Dunlop, Lancet ii:247, 1975)

2. Drugs with a narrow therapeutic window:measurement of plasma concentrations of such drugs will allow dosage alterations to be made in order to produce optimal therapeutic effect or to avoid toxic effects.



3. Drugs with steep dose response curve for which a small increase in dose can result in a marked increase in desired or undesired response e.g. theophylline.



- 4. To evaluate compliance of patient
- 5. Drugs for which there is difficulty in measuring or interpreting the clinical evidence of therapeutic or toxic effects:-Nausea & vomiting occur in both digitalis toxicity & congestive heart failure.
- For diagnosis of suspected toxicity & Determining drug abuse

- Renal disease: Alter the relationship between dose & the plasma concentration. Important in case of digoxin, lithium & aminoglycoside antibiotics.
- When another drug alter the relationship between dose & plasma concentration e.g. plasma concentration of lithium is increased by thiazide.

Drugs not suitable for TDM

- Drugs that are used for treating diseases of which their clinical end points can easily be monitored, e.g., BP, HR, cardiac rhythm, blood sugar, blood cholesterol and triglycerides, urine volume, body temperature, pain, headache, etc.
- Drugs whose serum concentrations do not correlate with therapeutic or toxic effects.
- Drugs with less complicated pharmacokinetics.
- Drugs having wide therapeutic index
- Hit and run drugs: omeprazole, MAO inhibitors

Clinical significance of TDM

- 1. Maximizes efficacy
- 2. Avoids toxicity
- 3. Identifies therapeutic failure
 - Non compliance, subtherapeutic dose
- 4. Facilitates adjustment of dosage

New dose = Old dose X Desired C_{ss} /Old C_{ss}

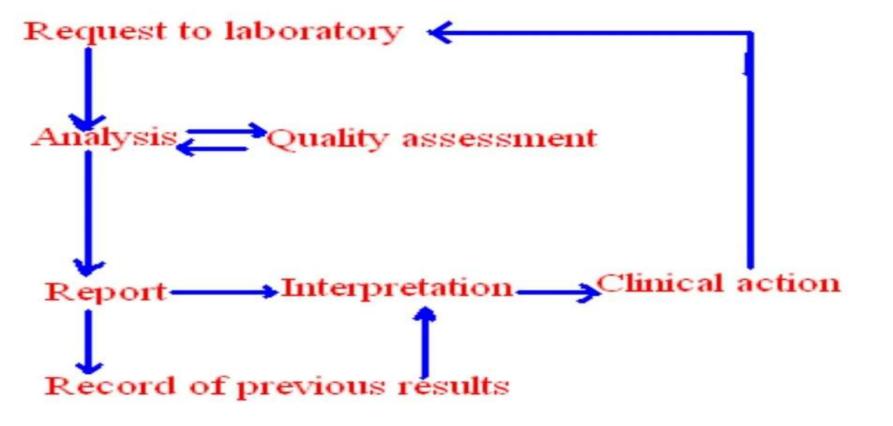
- Facilitates the therapeutic effect of drug by achieving target drug concentration
- 6. Identify poisoning, drug toxicity and drug abuse

Examples of drugs requiring TDM

- Digoxin: 0.8 -2 μcg/L
- Theophylline:10-20 mg/L
- Gentamicin: 2-12 mg/L
- Lithium: 0.8-1.2 mmol/L
- Phenytoin: 10-20 mg/L

- Carbamazepine: 4-12 mg/L
- Ciclosporin: 100-200 ng/Ml
- Vancomycin
- Procainamide

The management of therapy using plasma concentration



REQUEST FORM OF TDM	
Patient Name	
Date HN	
Age Sex	
Wt Ht	
WardOrdered	
by Phone No	
DRUG LEVEL	
REQUESTED	

REASON FOR REQUEST:	
Suspected toxicity Compliance	
Therapeutic confirmation Absence of therapeutic respon	ıse
Please indicate when level is needed :	
within h within - h stat	
others	
TIME AND DATE OF LAST DOSE :	
Date Route : IV, IM, SC, PO, Others	
Time Dose	
Freq	
THIS DRUG LEVEL IS FOR: SAMPLING TIME:	
Trough or predose level Date	
Time	
Peak level Date	

Can drug concentration in other fluids of body be measured

Yes

- Urine: benzodiazepines
- Sweat: cocaine & heroin
- Saliva: marijuana, cocaine, alcohol
- Breath: alcohol





Summary

- TDM is monitoring of plasma concentration of drug for individualization of dose in patients
- Mainly indicated for drugs having narrow therapeutic index, or to check compliance and titration of dose
- Most common drugs to undergo TDM are anticonvulsants, lithium, digoxin, gentamicin

THANK YOU