

By:-

Dr. Vijay Bhushanam T

# Objectives

- Definition of terms associated with Adverse Drug Reactions (ADRs)
- Classification of ADRs
- Discussion on each type of ADR with examples

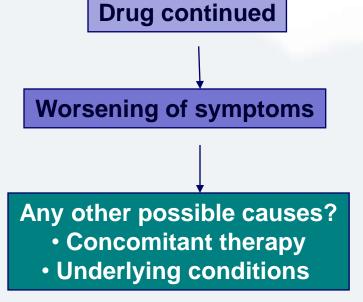
## **Definitions**

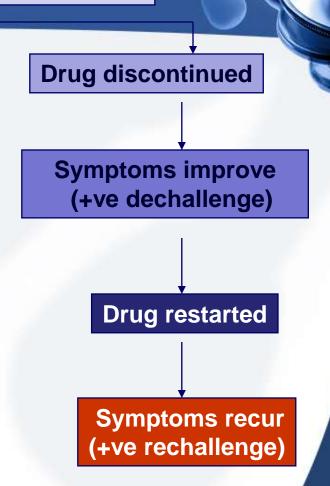
- Adverse Event (AE): Any untoward medical occurrence
  that may present during treatment with a pharmaceutical
  product but which does not necessarily have a causal
  relationship with this treatment.
- Adverse Drug Reaction (ADR): Any noxious change which is <u>suspected to be due to a drug</u>, occurs at doses normally used in man, requires treatment or decrease in dose or indicates caution in future use of the same drug.
- Therefore, an adverse drug reaction is an adverse event with a causal link to a drug.

### **Drug administered**

Pt. develops a new condition/symptom **ADE Drug suspected?** Yes **Check literature Documented?** (for the product Or similar class of products) Yes Highly suggestive of ADR

#### Not documented in literature

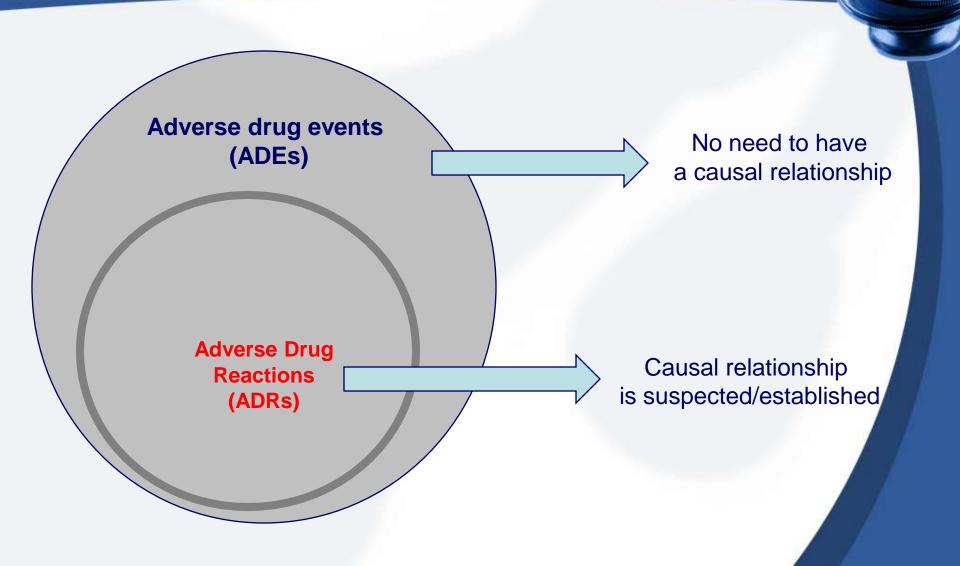




## Simply....

- Adverse: Untoward, unintended, possibly causing harm (noxious)
- AE: Adverse Event, Effect or Experience
- ADE (Adverse Drug Event): An AE which happens in a patient taking a drug
- ADR (Adverse Drug Reaction): An ADE in which a causal association is suspected between the drug and the event

## **ADEs Vs ADRs**



## Classification of ADRs

- Depending on....
- Onset of event: Acute (<60 minutes), Sub-acute (1-24 hrs) and Latent (>2 days)
- Type of reaction: Type A (Augmented), B (Bizarre), C (Chemical),D (Delayed), E (Exit), F (Familial), G (Genotoxicity), H (Hypersensitivity), U (Un classified)
- Severity: Minor, Moderate, Severe, Lethal ADRs
- Others: Side effects, Secondary effects, Toxic effects, Intolerance, Idiosyncrasy, Drug allergy, Photosensitivity, Drug Dependence, Drug Withdrawal Reactions, Teratogenicity, Mutagenicity, Carcinogenicity, Drug induced disease (latrogenic)

# Classification of ADRs.... Wills and brown

- Type A (Augmented)
- Type B (Bizarre)
- Type C (Chemical)
- Type D (Delayed)
- Type E (Exit/End of treatment)
- Type F (Familial)
- Type G (Genotoxicity)
- Type H (Hypersensitivity)
- Type U (Un classified)

# Type A (Augmented) reactions

- Reactions which can be predicted from the known pharmacology of the drug
- Dose dependent,
- Can be alleviated by a dose reduction

#### E.g.

- Anticoagulants → Bleeding,
- Beta blockers → Bradycardia,
- Nitrates → Headache,
- Prazosin → Postural hypotension.

# Type B (Bizarre) reactions

- Cannot be predicted from the pharmacology of the drug
- Not dose dependent,
- Host dependent factors important in predisposition

#### E.g.

- Penicillin → Anaphylaxis,
- Anticonvulsant → Hypersensitivity

# Type C (Chemical) reactions

 Biological characteristics can be predicted from the chemical structure of the drug/metabolite

#### **E.g.**

Paracetamol → Hepatotoxicity

# Type D (Delayed) reactions

- Occur after many years of treatment.
- Can be due to accumulation.

#### E.g.

- Chemotherapy → Secondary tumours
- Phenytoin during pregnancy 

   Teratogenic effects
- Antipsychotics → Tardive dyskinesia
- Analgesics → Nephropathy

# Type E (End of treatment) reactions

Occur on withdrawal especially when drug is stopped abruptly

#### E.g.

- Phenytoin withdrawal → Seizures,
- Steroid withdrawal → Adrenocortical insufficiency.

# Classification of ADRs.... Depending on Severity

- Minor ADRs: No therapy, antidote or prolongation of hospitalization is required.
- Moderate ADRs: Requires change in drug therapy, specific treatment or prolongs hospital stay by atleast 1 day.
- Severe ADRs: Potentially life threatening, causes permanent damage or requires intensive medical treatment
- Lethal: Directly or indirectly contributes to death of the patient.

## Side effects

- Unwanted but often unavoidable, pharmacodynamic effects that occur at therapeutic doses
- Predicted from the pharmacological profile of a drug
- Known to occur in a given percentage of drug recipients
- <u>E.g.</u>
- Side effect based on therapeutic effect:

Atropine (preanaesthetic) → dryness of mouth

Acetazolamide (diuretic-bicarbonate excretion) → Acidosis

- Side effect based on a different action:
  - Promethazine (anti-allergic) → sedation
  - Estrogen (Anti ovulatory) → Nausea
- Depending on the context:

Codeine (anti-tussive) → constipation →Used in Traveller's diarrhea

## Side effects....

#### Drug discovery

 Occasionally, "adverse" effects may be exploited to develop an entirely new indication for a drug.

#### E.g:

- Unwanted hair growth during Minoxidil treatment of severely hypertensive patients → development of the drug for hair growth.
- Sildenafil was initially developed as an antianginal, but its effects to alleviate erectile dysfunction → a new drug indication in erectile tissue.
- Sulfonamides used as antibacterials were found to produce hypoglycemia and acidosis as side effects → development of Hypoglycemic Sulfonylureas and Carbonic anhydrase inhibitor Acetazolamide.

## **Secondary effects**

- Indirect consequences of a primary action of the drug
- <u>E.g.</u>
- Tetracyclines → Suppression of bacterial flora
   → Superinfections
- Corticosteroids → Weaken host defence → Activation of latent tuberculosis

## **Toxic effects**

- Result of excessive pharmacological action of the drug due to over dosage or prolonged use.
- Over dosage may be
  - 1. Absolute (Accidental, homicidal, suicidal)
  - 2. Relative (Gentamycin in Renal failure)
- Result from
  - 1. Extension of therapeutic effect:

E.g. Barbiturates → Coma,Digoxin → Complete A-V block,Heparin → Bleeding

2. Functional alteration:

**E.g.** Atropine → Delirium

3. Drug induced tissue damage:

**E.g.** Paracetamol → Hepatic necrosis

## Intolerance

- Appearance of characteristic toxic effects of a drug in an individual at therapeutic doses
- Converse of tolerance,
- Indicates a low threshold of the individual
- <u>E.g.</u>
- Triflupromazine (single dose) → Muscular dystonias in some individuals
- Carbamazepine (few doses) → Ataxia in some individuals
- Chloroquine (single tablet) → Vomiting and abdominal pain in some individuals

## Idiosyncrasy

- Genetically determined abnormal reactivity to a chemical
- Certain Bizarre drug effects due to peculiarities of an individual for which no definite genotype has been described, are also included.
- Drug interacts with some unique feature of the individual, not found in majority subjects, and produces the uncharacteristic reaction.
- <u>E.g.</u>
- Barbiturates → Excitement and mental confusion in some individuals
- Quinine 
   — Cramps, diarrhea, asthma, vascular collapse in some individuals
- Chloramphenicol → Aplastic anemia in rare individuals

## **Drug allergy**

- Immunologically mediated reaction producing stereotype symptoms, unrelated to the pharmacodynamic profile of the drug
- Generally occur even with much smaller doses
- Also called Drug hypersensitivity
- Types:
  - Type I: Immediate, anaphylactic (IgE)
    - E.g: Penicillins → Anaphylaxis
  - Type II: Cytotoxic antibody (IgG, IgM)
    - E.g: Methyldopa → hemolytic anemia
  - Type III: Serum sickness (IgG, IgM)
    - Antigen-antibody complex
    - **E.g:** Procainamide-induced lupus
  - Type IV: Delayed hypersensitivity (T cell)
    - **E.g:** Contact dermatitis

Humoral immunity

Cell mediated immunity

## **Photosensitivity**

- Cutaneous reaction resulting from drug induced sensitization of the skin to UV radiation. The reactions are of two types
- Phototoxic: Drug or its metabolite accumulates in the skin, absorbs light and undergoes a photochemical reaction resulting in local tissue damage (sunburn-like, i.e., erythema, edema, blistering, hyper pigmentation)
  - **E.g.** Tetracyclines (esp. Demeclocycline), and Tar products, Nalidixic acid, Fluoroquinolones, Sulfones etc
- Photo allergic: Drug or its metabolite induces a cell mediated immune response which on exposure to light (longer wave length) produces a papular or eczematous contact dermatitis like picture.
  - **E.g.** Sulfonamides, Sulfonylureas, Griseofulvin, Chloroquine, Chlorpromazine

## Drug dependence

- Drugs capable of altering mood and feelings are liable to repetitive use to derive euphoria, withdrawal from reality, social adjustment, etc.
- Psychological dependence: Individual believes that optimal state of well being is achieved only through the actions of the drug.
- **E.g.** Opioids, Cocaine.
- Physical dependence: Altered physiological state produced by repeated administration of a drug which necessitates the continued presence of the drug to maintain physiological equilibrium.
   Discontinuation of the drug results in a characteristic withdrawal (abstinence) syndrome.
- **E.g.** Opioids, Barbiturates, Alcohol, Benzodiazepines

## Drug dependence....

 Drug abuse: Use of a drug by self medication in a manner and amount, that deviates from the approved medical and social patterns in a given culture at a given time.

Drug abuse refers to any use of an illicit drug.

- Drug addiction: Compulsive drug use characterized by overwhelming involvement with the use of a drug.
- Drug habituation: Less intensive involvement with the drug, withdrawal produces only mild discomfort.
- Habituation and addiction imply different degrees of psychological dependence.

## **Drug withdrawal reactions**

 Sudden interruption of therapy with certain drugs result in adverse consequences, mostly in the form of worsening of the clinical condition for which the drug was being used.

- <u>E.g:</u>
- Corticosteroid → Adrenal insufficiency
- β-blockers → worsening of angina, precipitation of MI
- Clonidine → severe HTN, restlessness, sympathetic over activity

## **Teratogenicity**

- Capacity of a drug to cause foetal abnormalities when administered to the pregnant mother.
- Drugs can affect the foetus at 3 stages:
  - 1. Fertilization and implantation (Conception to 17 days): failure of pregnancy which often goes unnoticed.
  - 2. Organogenesis(18 days to 55 days): most vulnerable period, deformities are produced.
  - 3. Growth and development (> 56 days): developmental and functional abnormalities can occur.
- **E.g**:
- Thalidomide → Phocomelia, multiple defects
- Anticancer drugs → Cleft palate, hydrocephalus, multiple defects
- ACE inhibitors → Hypoplasia of organs (lungs, kidney)

# Mutagenecity and Carcinogenicity

- Capacity of a drug to cause genetic defects and cancer respectively.
- Chemical carcinogenesis generally takes several (10-40) years to develop.
- E.g.
- Anticancer drugs,
- Radio-isotypes,
- Estrogens,
- Tobacco.

## Drug induced disease

- Also called latrogenic(Physician induced) diseases.
- Functional disturbances caused by drugs which persist even after the offending drug has been withdrawn and largely eliminated
- E.g.
- Salicylates, Corticosteroids → Peptic ulcer
- Phenothiazines, other antipsychotics → Parkinsonism
- Isoniazid → Hepatitis
- Hydralazine → DLE

## Summary

- Adverse Drug Reactions (ADRs) are adverse events with a causal link to a drug.
- Types of Classification of ADRs:
- Onset of event: Acute (<60 minutes), Sub-acute (1-24 hrs) and Latent (>2 days)
- Type of reaction: Type A (Augmented), B (Bizarre), C (Chemical),D (Delayed), E (Exit), F (Familial), G (Genotoxicity), H (Hypersensitivity), U (Un classified)
- Severity: Minor, Moderate, Severe, Lethal ADRs
- Others: Side effects, Secondary effects, Toxic effects, Intolerance, Idiosyncrasy, Drug allergy, Photosensitivity, Drug Dependence, Drug Withdrawal Reactions, Teratogenicity, Mutagenicity, Carcinogenicity, Drug induced disease (latrogenic)