#### Biofloc and it's use in Aquaculture

### Introduction:

- As the human population continues to grow, food production industries such as aquaculture will need to expand as well.
- Shrimp farming has become competitive and such as the technology utilized needs to be efficient in all aspects productivity, quality, sustainability, bio-security and to be in line with market demand.
- In order to preserve the environment and the natural resources, this expansion will need to take place in a sustainable way.

## **Goals of Aquaculture**

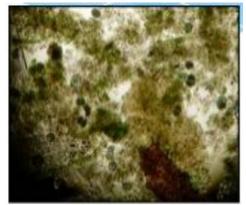
- The prime goal of aquaculture expansion must to be produce more aquaculture product without significant increasing the uses of the basic natural resources of water and land.
- The second goal is to develop sustainable aquaculture systems that will not damage the environment.
- The third goal is to build up systems providing an equitable cost/benefit ratio to support economic and social sustainability.

All these three prerequisites for sustainable aquaculture development can be met by biofloc technology.

#### What is biofloc?

> It is a protein rich macro aggregate of organic material and macro-organism including diatoms, bacteria, protozoa, algae, fecal pellets, remaining of dead organisms and other





invertebrates.

#### **Brown floc**

#### **Green floc**

# **Biofloc technology**

- Biofloc technology is a technique of enhancing water quality in aquaculture through balancing carbon and nitrogen in the system.
- > The technology has been recently gained attention as a sustainable method to control water quality with the added value of producing protein rich feed in situ.
- > The basic technology developed by Dr. Yoram Avnimelech in Israel and initially implemented commercially in Belize by Belize Aquaculture.
- Biofloc technology has become a popular technology in the farming of pacific white shrimp, Litopenaeus vannamei.
- > It is a possible that this microbial protein has a higher availability than feed protein.
- The basic requirements for biofloc system operation include high stocking density, high aeration and line ponds.
- A crucial factor in the system is the control of biofloc in ponds during operation. Fish/shrimp are fed with a lot of feed.
- > About 70-80% of it remains in the pond, in the water or the sediment.
- Ponds contain high load of nutrients.

#### **Conditions for bacteria**

There is a lot of available food for bacteria. The pond is loaded with organic residues.

- > The pond is fully aerated (needed for proper fish growth).
- > The pond is well mixed (typically 24 hours a day)
- > The number of bacteria in such ponds is 10<sup>6</sup> up to 10<sup>9</sup> bacteria in one cm3 of pond.
- > The pond becomes a biotechnological industry Biofloc Technology


#### Manipulating bacteria

- Normally, there is enough nitrogen in ponds for new cell production.
- By adding carbohydrate (e.g. starch, flour, molasse etc.) to the pond, heterophobic bacterial growth is stimulate and nitrogen uptake through the production of microbial protein take place.
- > Then, there is a need for nitrogen.

- If carbon and nitrogen are well balanced in the solution, ammonium is addition to organic nitrogen waste will be converted into bacterial biomass.
- > The way to do it: Keep C/N ratio higher than 10
- > The bacteria now take the nitrogen from the water and control water quality

#### Mechanism of floc formation

- The fluctuation of microbial communities is a complex process.
- Within the floc's matrix a combination of physical, chemical and biological phenomena is operating.
- The exact mechanism and the methods to engineer microbiological floc's remain largely unknown.
- The main constituent that can be found within the floc matrix are the extracellular polymeric substances.





**Biofloc collecting device** 

# STAGES

# FLOC Development stages (vol) in pond

Stage 1 : Floc found but cannot measured (subjective)

Stage 2 : Floc found in small quantity, < 1.0 ml/litre

Stage 3 : Floc found abundance, 1.0 - 5.0 ml/litre

Stage 4 : Floc found abundance, 5.1 - 10.0 ml/litre

Stage 5 : Floc found abundance, > 10.1 ml/litre

#### Factor influencing floc formation and floc structure in bio-floc technology

- Mixing intensity
- DO
- Organic carbon source
- Organic loading rate
- Temperature
- pH

#### Better nutrition by continuous consumption of biofloc

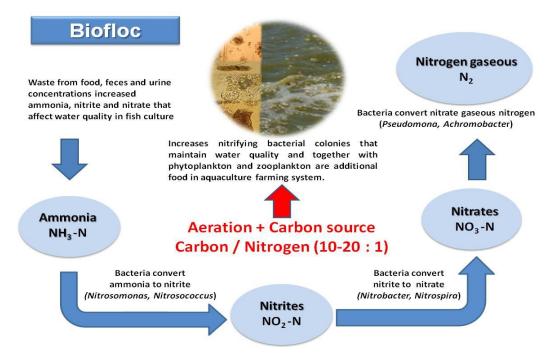
The growth enhancement of *L. vannamei* post larvae reared in nursery BFT is related to a better nutrition by continuous consumption of biofloc, which might positively influence grow-out performance of *L. vannamei*.

#### Enhance growth performance

Increase 50% to almost 80%

#### Increase the survibility rate

- It ranges from 55.9% to 100% and 97% to 100% in nursery pond, respectively.
- > Maintain favourable water quality and enhance production.
- > Decrease FCR and reduce cost of feed.



### Advantages

- 1. Bio-security (from water)- to date WSSV negative using system.
- 2. Zero water exchange- less than 100% exchange for whole culture period.
- 3. Production (caring capacity)- 5-10% better than normal system
- 4. FCR low- between 1.0 to 1.3
- 5. Production cost lower by around 15-20%.

#### Disadvantages

- 1. High energy input- paddlewheels
- 2. Power failure critical- maximum one hour at any time(better zero hour failure)
- 3. Technology similar but more advance- need to train technicians