



A CRT monitor contains millions of tiny red, green, and blue phosphor dots

An electron beam that travels across the screen to create a visible image

Heated filament - electron gun

Naturally pour off a heated cathode into the vacuum( -ve)

Anode is positive, so it attracts the electrons pouring off the cathode

Screen is coated with **phosphor**, -glows when struck by the electron beam

Phosphor glows when exposed to radiation, absorbing UV light and emitting visible/colored light

### COMPUTER VISION SYNDROME (MR)



### Direct the beams of electrons

The fields move the electron beams vertically or horizontally

By applying varying voltages to the steering coils, a beam can be positioned at any point on the screen

Each image is "painted" onto the screen numerous times each second

Phosphor only glows for a very short time – while unchanged pic also need to paint the phosphor

### COMPUTER VISION SYNDROME (MR)



Three ways to filter the electron beam in order to obtain the correct image on the

Shadow mask, Aperture grill and Slot mask

### COMPUTER VISION SYNDROME (MP)



### Shadow-mask

A shadow mask is a thin metal screen filled with very small holes

Three electron beams pass through holes to focus -CRT phosphor surface.

Shadow mask helps to control the electron beams – desired colors & image

- > by striking the correct phosphor
- > Just the right intensity to create the on the display

The unwanted beams are blocked or shadowed



### COMPUTER VISION SYNDROME (VPB)



### Aperture-grill

Which was pioneered by Sony, use an aperture-grill instead of a shadow-mask type of tube.

The aperture grill consists of tiny vertical wires.

Electron beams pass through the aperture grill to illuminate the phosphor on the faceplate.

However, aperture-grill displays are normally more expensive



### COMPUTER VISION SYNDROME (MP)




### Slot-mask

Slot-mask tube uses a combination of the shadow-mask and aperture-grill technologies

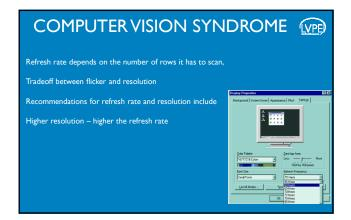
Slot-mask display uses vertically aligned slots

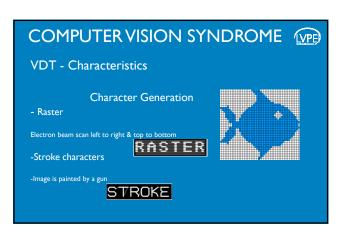
More brightness through increased electron transmissions

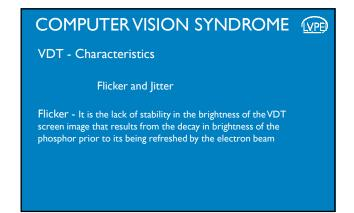
Electron beams passes through vertical and round dots of Phosphor

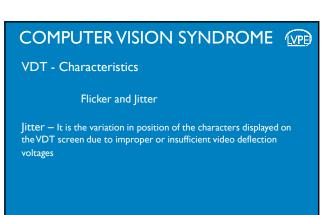


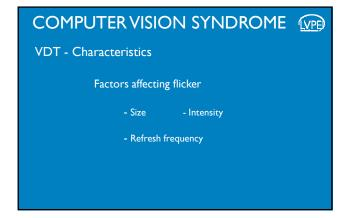


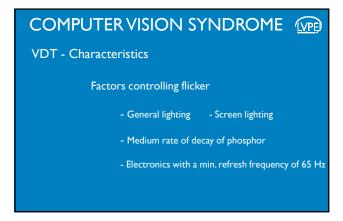


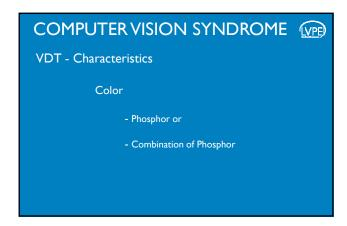


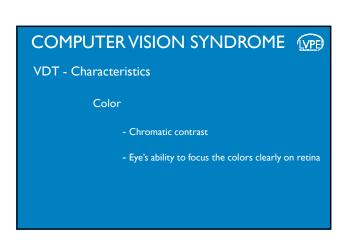


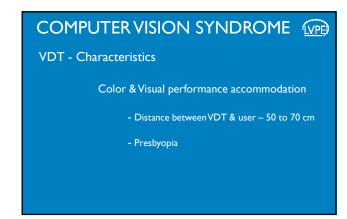


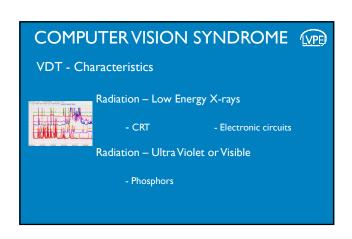














**VDT** - Characteristics

Radiation - Electronic circuits

- Radio Frequency - RF

Radiation – AC power circuits (Electro magnetic field)

- Extra Low Frequency - ELF

### COMPUTER VISION SYNDROME (MP)



Advantages of CRT Monitors

Less expensive

Better color representation

Multiple resolutions

More rugged - harder to damage

### COMPUTER VISION SYNDROME (VPB)



Liquid Crystal Display units

Contradiction - liquid or solid

Liquid crystals are closer to a liquid state than a solid

Fair amount of heat to change solid into a liquid

Very sensitive to temperature

Several phases of crystals- rod shape



### COMPUTER VISION SYNDROME (MP)



Liquid crystals can be divided into

Thermotropic, lyotropic and metallotropic phases

Thermotropic and lyotropic liquid crystals consist of organic molecules

Thermotropic LCs exhibit a phase transition into the liquid-crystal phase as temperature

Lyotropic LCs exhibit phase transitions as a function of both temperature and concentration of the liquid-crystal molecules in a solvent (typically

### COMPUTER VISION SYNDROME (VPB)



Metallotropic LCs are composed of both organic and inorganic molecules

Depends not only on temperature and concentration, but also on the inorganic-organic composition ratio

Thermotropic liquid crystals

Nematic phase - regularly arranged - LCDS

Isotropic – randomly arranged

### COMPUTER VISION SYNDROME (VPB)

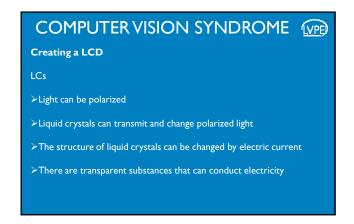


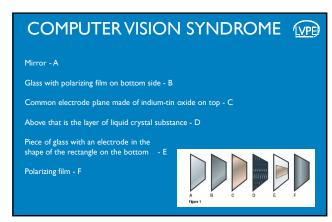
LCDs uses nematic phase

Affected by electric current

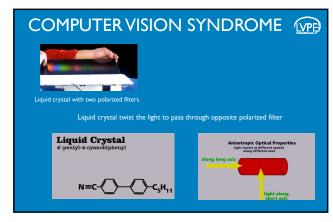
Nematic liquid crystal, called **twisted nematics** (TN), is naturally twisted

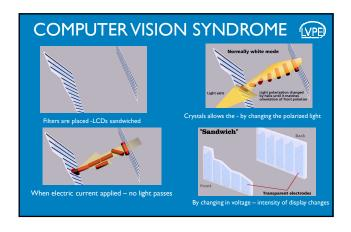
Electric current to these liquid crystals will untwist them to varying degrees

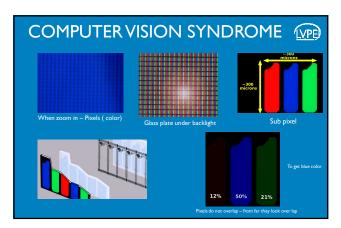


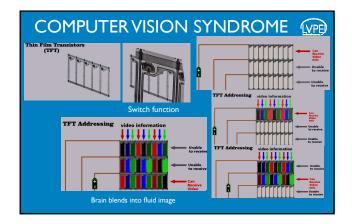




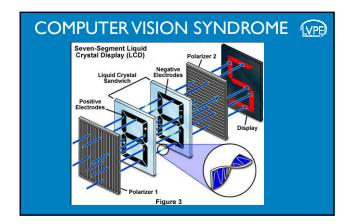


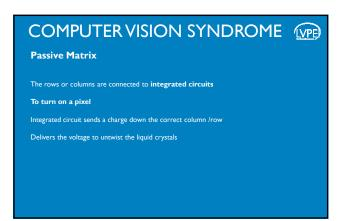


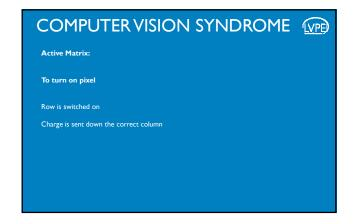


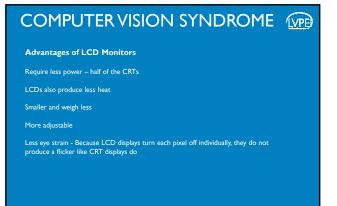














### Radiation

Small amounts of infrared -re-emits it as waste heat

EMF consisting of 50Hz – 60 Hz and higher

### COMPUTER VISION SYNDROME (MP)



EMF exposure above 2 milligauss (mG) begins to harm biological

EMFs include muscle aches, insomnia, stress and fatigue

Photo aging

EMFs to lymphoma, leukemia, autoimmune system deficiencies, birth defects, tumors, insomnia, heart problems and more

Male infertility

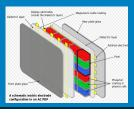
### COMPUTER VISION SYNDROME (MR)



### Plasma work

Flat panel display common to large TV displays 30 inches (76 cm) or larger

Utilizes small cells containing electrically charged ionized gases



### COMPUTER VISION SYNDROME (MR)



A panel typically comprises millions of tiny cells in between two panels of glass

Cells", hold a mixture of **noble gases** and a minuscule amount of another gas( mercury vapor)

Momentarily increasing the energy level of the atom until the excess energy is shed

Mercury sheds the energy as ultraviolet (UV) photons

### COMPUTER VISION SYNDROME (VP)



UV photons then strike phosphor that is painted on the inside of the cell

Phosphor becomes unstable

Sheds the excess energy as a photon UV and IR light

40% are in the visible light range

### COMPUTER VISION SYNDROME (MP)



### Advantages

Wider viewing angles

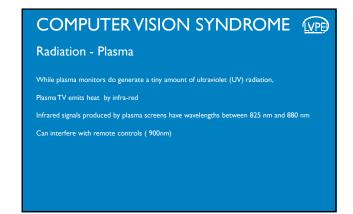
Less visible motion blur - high refresh rates

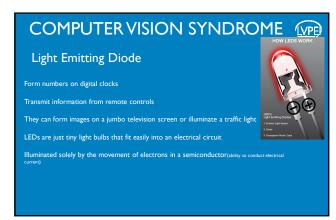
### Disadvantage

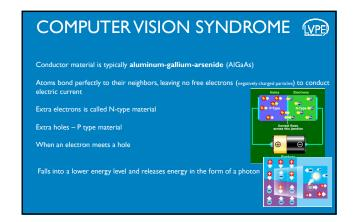
Phosphors that lost luminosity over time, - gradual decline of absolute image brightness

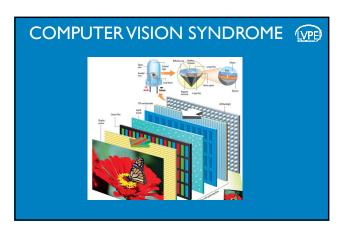
Black lines between rows of pixels – at shorter viewing distances

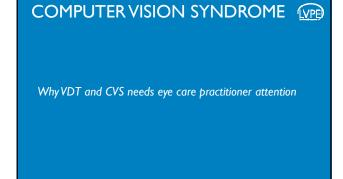
Does not work as well at high altitudes above 2 km - gases expansion



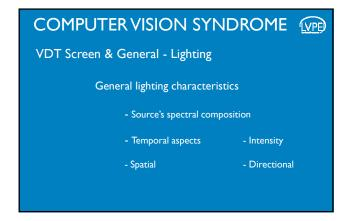


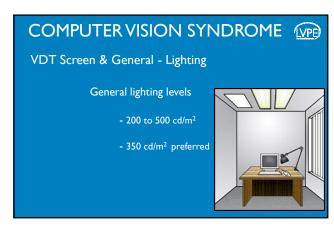


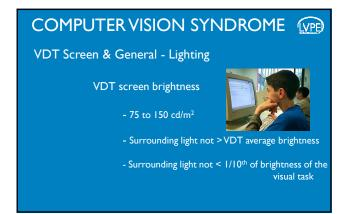




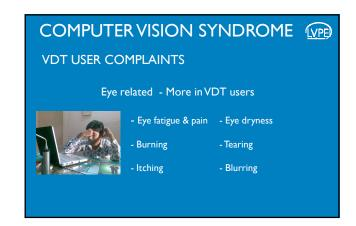




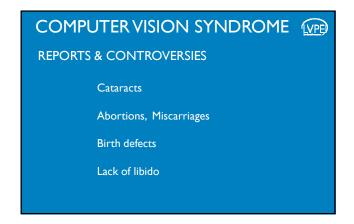


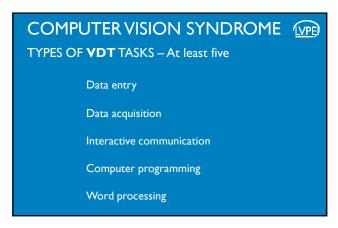




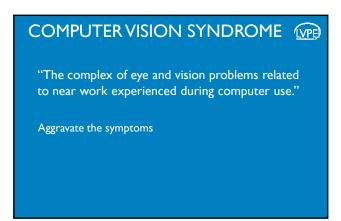


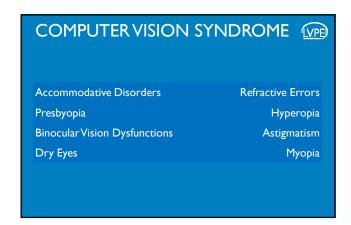


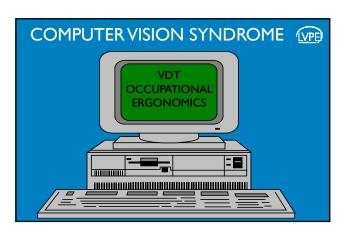








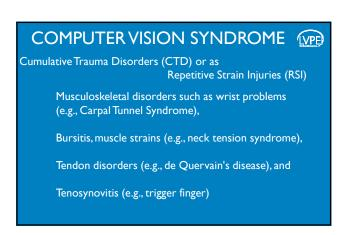


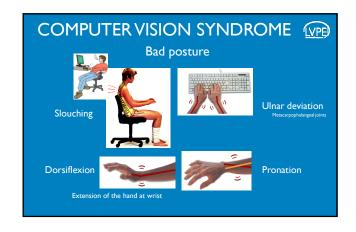



# Repetitive Strain Injury (RSI) - is pain or nerve problems in upper extremity (hands, arms, or shoulders) - can also include neck and back - is a soft tissue disease (muscles and nerves) - is an overuse syndrome

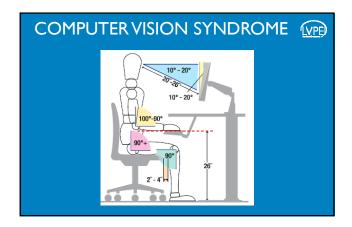
## RSI Symptoms: - burning, numbness, tingling, pins-and-needles - dull aching OR specific, intense pain

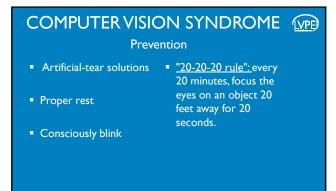
# COMPUTER VISION SYNDROME Carpal tunnel syndrome Carpal Tunnel Syndrome is a specific type of RSI Swelling increases pressure on nerves to fingers Problem is only in wrist Most RSI is more widespread (neck, back, arms, shoulders)

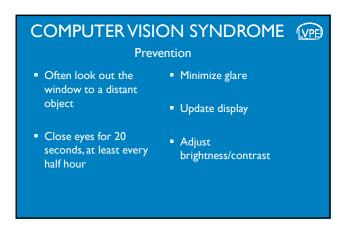




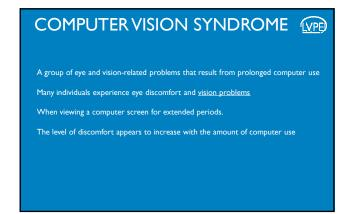


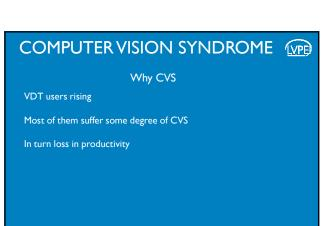






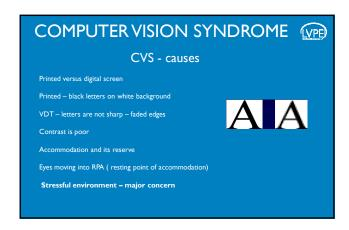


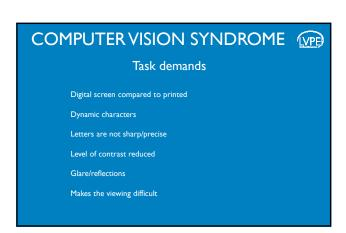


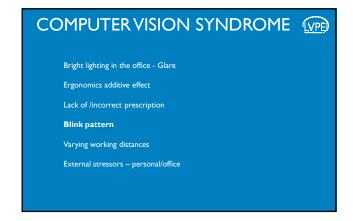


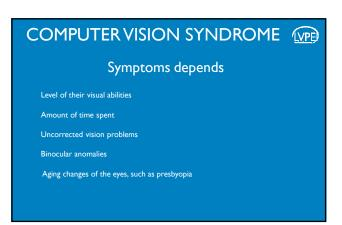


### Aetiology Multifactorial Prolonged continuous usage Blink rate- reduced Blink - partial Dryness causing to squeeze/arch their foreheads - Causing headache Postural problems











### Diagnosis of CVS

Patient history to determine any symptoms the patient is experiencing and the presence of any general health problems, medications taken, or environmental factors that may be contributing to the symptoms related to computer use.

Visual acuity measurements to assess the extent to which vision may be affected.

A **refraction** to determine the appropriate lens power needed to compensate for any refractive errors (nearsightedness, farsightedness or astigmatism).

Testing how the eyes focus, move and work together. In order to obtain a clear, single image of what is being viewed, the eyes must effectively change focus, move and work in unison. This testing will look for problems that keep your eyes from focusing effectively or make it difficult to use both eyes together.

### COMPUTER VISION SYNDROME (MR)



CVS management

Have a regular eye exam Uses proper lighting

Half of the light compared with office with printed Drapes/blinds to reduce exterior light VDT station side to the window

Minimize glare

Adjust the brightness of the screen Display monitor quality

Refresh rate – higher better Resolution – pixel density – higher Dot pitch- sharpness – lower dot pitch

### COMPUTER VISION SYNDROME (MR)



Exercise – every 30 min – 10blinks as a exercise Exercise and stretch eyes

Alternatively focus at far and near - 10-15 sec

Frequent breaks -20/20/20 Every 50 min – change in task for 10 min

Modify workstation

Exercises – neck /arms /legs

### (VPE) Thank you! LV Prasad Eye Institute