Seed Borne diseases of Seed Crops Prof. A. W. Mwang'ombe Seed Enterprises Management Institute University of Nairobi

Prof. A. W. Mwang'ombe-Seed borne diseases



Seed Borne diseases of Seed Crops

- Seeds are attacked by plant pathogens at various stages:
 - The mother plant get infected by the pathogen, it can attack seed also.
 - > During processing.
 - > At the time of transportation 2 ement Institute
 - > During storage iversity of Nairobi

Diseases in seed crop production

Seed contamination or infestation

Pathogen itself or parts of it stick or mix with seeds during:

□Harvesting
□Extraction

Seed Enterprises Management Institute

□Selection

□ Packing

University of Nairobi

Accompanying contamination

Physical mixing of the seed with pathogen's propagation organs

□Spores

□Sclerotium

□Nematode's galls

□Contaminated plant parts or soil particles containing pathogens

University of Nairobi

Diseases in seed crop production: Location of pathogen in seed

- ☐ Infection of the embryo
- □Under the seed coat
- □In the endosperm or cotyledon
- □On the surface of seed

Seed Enterprises Management Institute
University of Nairobi

Diseases in seed crop production

- How pathogens infect seed:
- □ Systemic Infection of the Seed
- >Through flowers, fruits or funiculus
- ➤ Through the stigma
- Through the wall of the ovary or Seed Enterprises Management Institute
- immature seed covers
- >Through wounds & natural openings

Diseases in seed crop production:

- ☐ Seed contamination or infestation
- > Pathogens that stick to the surface of the seed

- ☐ Accompanying contamination
- > Structures of the pathogens
- > Mix with infected plant parts an agement Institute
- > Soil

University of Nairobi

Seed Borne diseases of Seed Crops

- In summary: There are three types of infections:
 - √ 1) Internally seed borne: Pathogen attacks seed sod, endosperm & embryo

- √2) Externally Seed borne: Pathogens
 externally carryover on the seeds.

 Institute

 1. **The content of the seeds of the seeds of the seeds of the seeds.

 1. **The content of the seeds of the see
- √3) Fruity bodies/spores: 0f Nal1001

Effects of seed infection:

Germination % get reduced.

 Due to changes is morphology, the market level get reduced.

 Due to infection it induces the changes in the content get reduced.

Seed Enterprises Management Institute

 Due to infection it induced the secretion of toxic chemicals ex: Aflatoxin and other mycotoxins

Methods of testing for the presence are of four main types. The seeds may be

- (1) directly examined,
- (2) examined after incubation-using blotter methods,
- (3) plated on agar so that the pathogens grow out into colonies and
 - (4) subjected to techniques which allow the use of modern serological developments viz., ELISA or other Molecular biology techniques

Methods for Detecting Seed Borne Fungi: Examination of dry seeds:

- It is applied for detection of seed borne fungal pathogens which cause discoloration of the seed or change the shape and size of the seed.
- Also applicable for detecting fungal structures present in, on or with seed.
- Examplested Enterprises Management Institute
 - Karnal bunt of wheat caused by Tilletia indica
 - > Ergot of sorghum caused by *Claviceps sorghi*

Washing test:

This method is used particularly for smut and bunt fungi in gramineous hosts except loose smut of wheat and barley.

It can also be used for downy mildew (*Peronospora manshurica*) of soybean.

University of Nairobi

NAOH seed soak method:

- Applied for Karnal bunt of wheat caused by *Tilletia indica*
- and bunt of rice caused by *Tilletia barclayana*

Seed Enterprises Management Institute
University of Nairobi

Blotter method

This method is widely used.

• All kinds of cereals, vegetables, crucifiers, legumes, omamentals and forests seeds are tested by this method.

Seed Enterprises Management Institute
University of Nairobi

Seedling symptom test:

■This test is applicable for those fungi which are capable of producing symptoms on the root and shoot of the young seedlings.

■This test for certain pathogens, provide information pertaining to field performance of the seed lot.

Some Important diseases in Kenya



Some Important diseases in Kenya: **Diseases in seed**crop production

Diseases in seed crop production

Maize



University of Nairobi

Diseases in seed crop production

Diplodia stalk and ear rot of maize





Diseases in seed crop production

Ear rot of maize

Maize

Fusarium ear rot

Diplodia







Trichoderma



7. Mwang'ombe

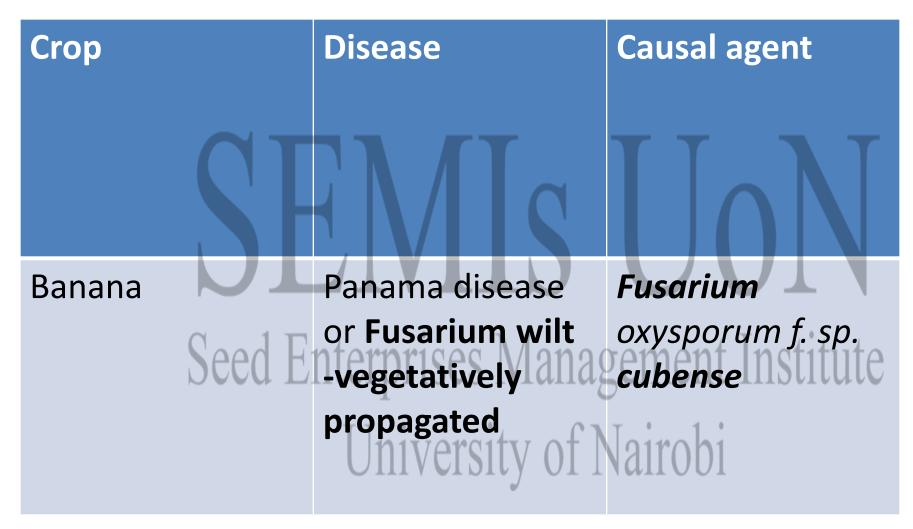
Some Important Seed- Borne Fungal Diseases of Major Crops

Crop		Disease	Causal agent
Wheat		Loost smut Karnal smut Flag smut	Ustilago segetum var. tritci Neovossia indica Urocystis agropyri
Rice	SF	Bunt False Smut Stackburn	Neovossia horrid Ustilaginoidea virens Pyricularia oryzae Trichoconiella padwickii
Maize	Seed En	Black kernel rot Cob rot Southern leaf blight	Botryodiplodiatheobromae Fusarium Moniliformae Drechlera maydis
Pearl millet		Downy mildew Smut 1 Versity of	Sclerospora graminicola Tolyposporium penicillsriae

Some Important Seed- Borne Fungal Diseases of Major Crops

Crop	Disease	Causal agent
Sorghum	Anthracnose Kernel or grain smut Downy mildew	Colletotrichum graminicola Sphacelotheca sorghi Peronosclerospora sorghi
Beans	Anthracnose Angular leafspot Charcoal rot	Colletotrichum lindemuthianum Pseudocercospora griseola (Syn. Phaeoisariopsis griseola) Macrophomina phaseolina
Cowpea	Anthracnose Root rots charcoal rot	Colletotrichum lindemuthianum Rhizoctonia solani Macrophomina phaseolina
Pigeonpea	Fusarium wilt 111Versi Macrophomina stem canker	Fusarium udum (Gibberella indica- teleomorph) Macrophomina phaseolina

Some Important Seed- Borne Fungal Diseases of Major Crops



Bacterial Pathogens Borne in True Seed

- Crop Pathogen(s)
- Wheat: Pseudomonas syringae pv. syringae, Xanthomonas campestris pv. translucens
- Maize: Pantoea stewartii subsp. stewartii, Clavibacter michiganensis subsp. nebraskensis
- Rice: X. oryzae pv. oryzae, X. oryzae pv. oryzicola, Acidovorax oryzae

University of Nairobi

- Bean: Pseudomonas savastanoi pv. phaseolicola (P. syringae pv. phaseolicola), Curtobacterium flaccumfaciens pv.flaccumfaciens, Xanthomonas axonopodis pv. phaseoli (Xanthomonas campestris pv. phaseoli) and Xanthomonas axonopodis pv. phaseoli var. fuscans (X. campestris var. fuscans)
- Soybean: P. syringae pv. glycinea
- Cereals, grasses: Rathayibacter sp.
- Alfalfa: C. michiganensis subsp. insidiosus

- Crop Pathogen(s)
- Potato: Clavibacter michiganensis subsp. sepedonicus, Ralstonia solanacearum, Streptomyces scabies, Erwinia/Dickeya spp.,
- Cassava: Xanthomonas axonopodis pv. manihotis and cassavae (Xanthomonas campestris pv. manihotis and cassavae)
- Banana: X. campestris pv. musacearum

- Seed health testing: Important means of reducing disease risk
- Direct testing
- ✓ Symptoms/grow-outs
- ✓ Isolation of pathogen
- ✓ Identification terprises Management Institute
- ✓ Proof of pathogenicity

Indirect testing

- Detection of proteins (serological)
- Detection of nucleic acids: (PCR, isothermal amplification, etc.)

Seed Enterprises Management Institute University of Nairobi


Halo blight of beans: The blackish spots have a small or sometimes large light halo (chlorosis or yellowing tissue) around them



Common bacterial blight of beans



Common Bean: Halo Blight & CBB




Ralstonia solanacearum (bacterial wilt)-Symptoms

Tomato plant showing advanced stages

of bacterial wilt.

Longitudinal section of a tomato stem showing the browning vascular system.



Seed Borne Viral Diseases:

- Bean common mosaic virus (BCMV) is still an important disease of beans worldwide
- BCMV is seedborne in bean.
- Bean yellow mosaic virus (BYMV),
- Bean Common Mosaic Necrotic Virus

Seed Enterprises Management Institute
• Soybean mosaiç virus (SMV)

Soybean mosaic virus (SMV)
 University of Nairob

Maize Lethal Necrosis Disease (MLND):

The Maize Lethal Necrosis Disease (MLND) is a result of a combination of two viruses, the Maize Chlorotic Mottle Virus (MCMoV) and any of the cereal viruses in the Potyviridae group, like the Sugarcane Mosaic Virus (SCMV), Wheat Streak Mosaic Virus (WSMV) or Maize Dwarf Mosaic Virus (MDMV).

The double infection of the two viruses gives rise to what is known as MLND, also referred to as Corn Lethal Necrosis (CLN).

In Kenya: so far: Maize Chlorotic Mottle Virus (MCMoV) and Sugarcane Mosaic Virus (SCMV)=MLND

Seed borne Nematodes

• Wheat: Anguina Tritici

 Potato cyst nematode: Globodera rostochiensis in Kenya

Seed Enterprises Management Institute University of Nairobi

Potato cyst nematode: *Globodera rostochiensis in Kenya.*

