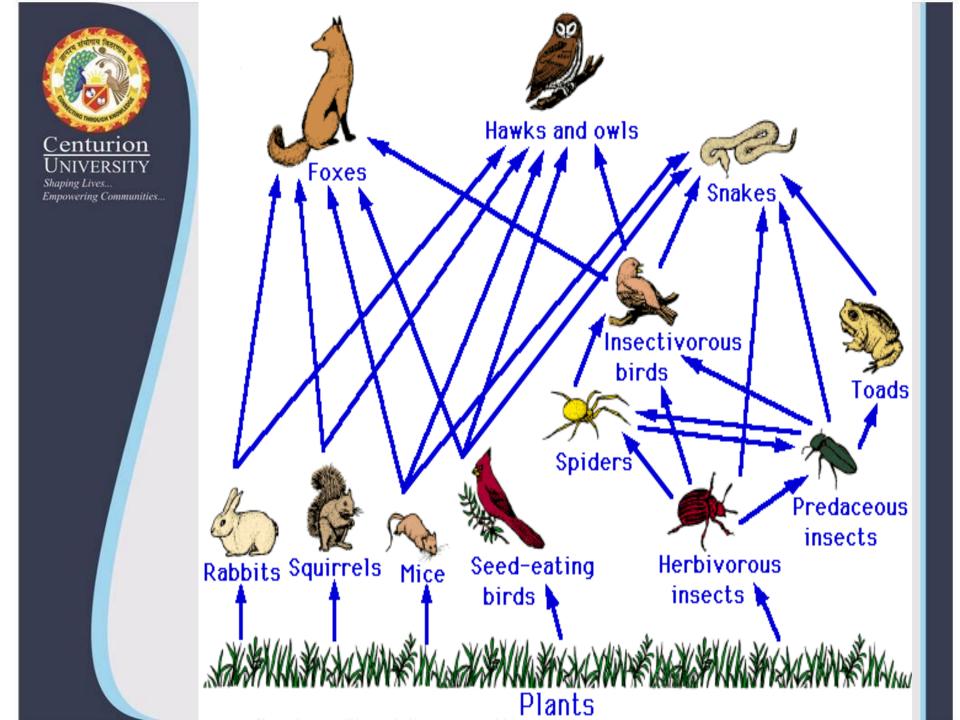


Food Web


- Under natural conditions, the linear arrangement of food chains hardly occurs & these remains connected interconnected with each other through different types of organisms.
- Interlocking pattern of several interlinked food chains is termed as FOOD WEB.
- ✤A food web is a network of food chains where different types of organisms are connected at different tropic levels, so that there are a number of options of eating and being eaten at each tropic level.



UNIVERSIIY Shaping Lives... Empowering Communities...

Significance of food chains and Food webs

- FC & FB play a very significant role in the ecosystem because the two most important functions of energy flow and nutrient cycling takes place through them.
- The fC also help in maintaining and regulating the population size of animals and thus, he maintain the ecological balance.




Trophic level


• The producers and consumers are arranged in the ecosystem in a definite manner and their interaction along with population size are expressed together as trophic level.




Trophic level









Ecological Pyramids:

- An "Ecological pyramid" is a graphical representation that shows the relative amounts of energy or matter contained within each trophic level in a food chain or food web.
- An ecological pyramid shows the relationship between consumers and producers at different trophic levels in an ecosystem
- There are three ecological pyramids recognized by ecologists:


ECOLOGICAL PYRAMID

enturion

Empowering Communities...

g Lives

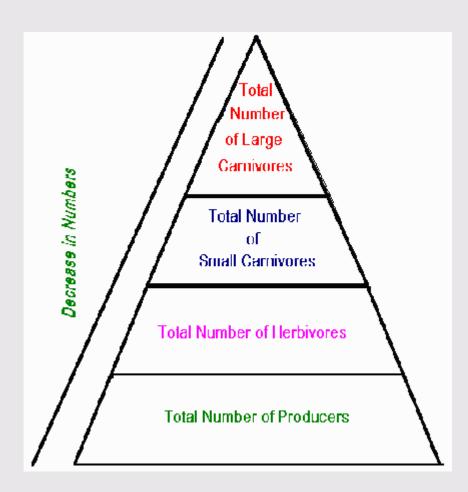
• Graphic representation of trophic structure and function of an ecosystem, starting with producers at the base and successive trophic levels forming the apex is known as an ecological pyramid.

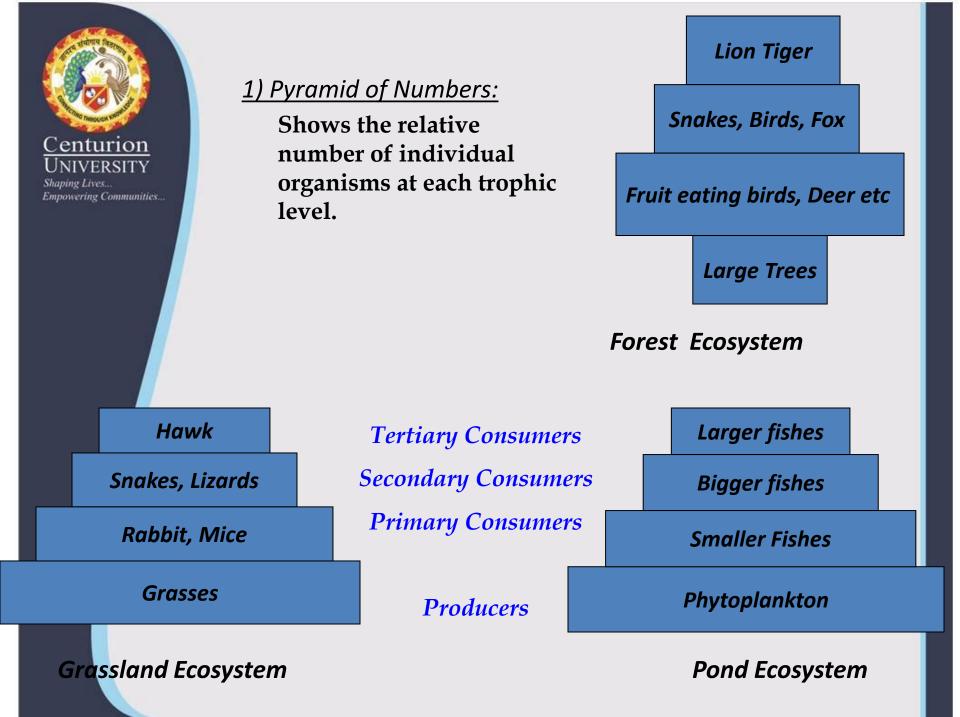


ECOLOGICAL PYRAMID



Number pyramid

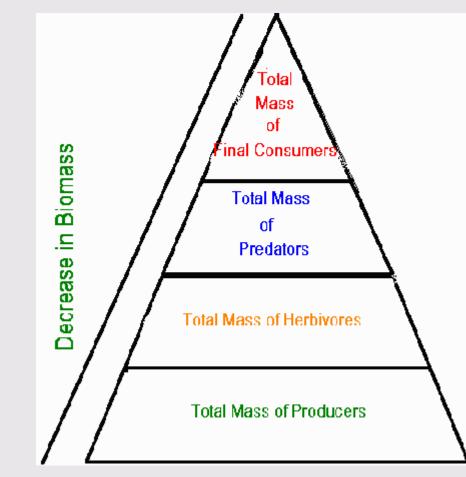


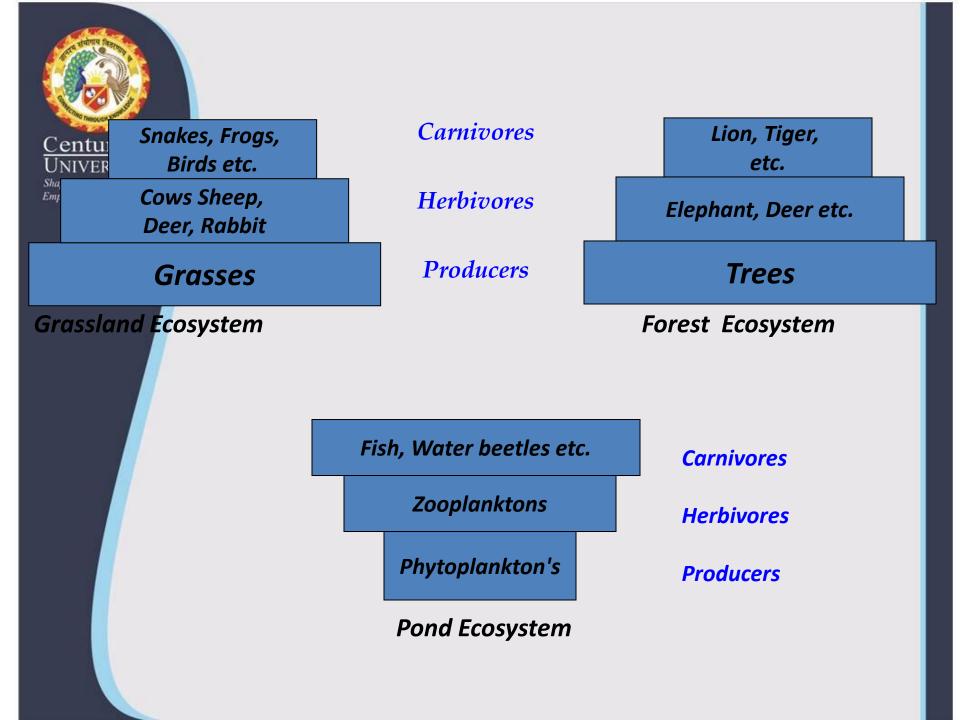


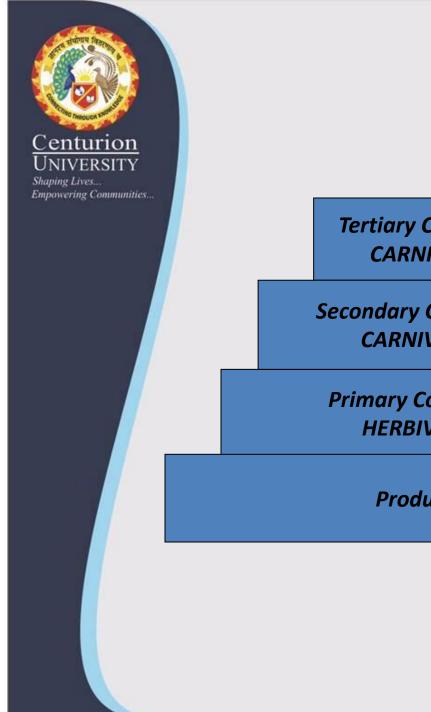
Centurion UNIVERSITY Shaping Lives... Empowering Communities...

2) Pyramid of Biomass:

A pyramid of biomass represents the total dry mass (in grams per square metre of area) of all the organisms in each trophic level at a particular time.








Tertiary Consumers CARNIVORES

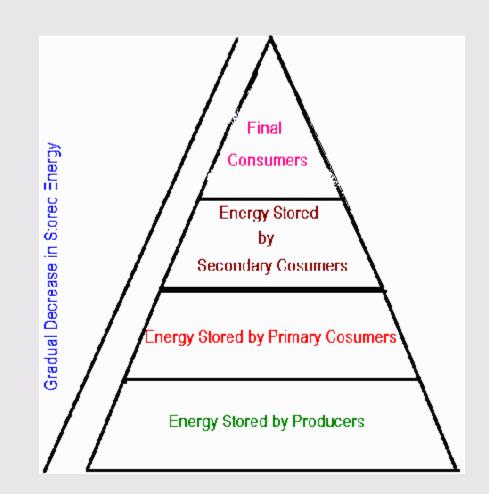
Secondary Consumers **CARNIVORES**

Primary Consumers HERBIVORES

Producers



Energy pyramid





Autotrophs

Producer Pasture area (lm^2) 1% of energy incorporated in photosynthesis 20 000kJ 😫

Incident ray 100% 90%

90% lost

Primary consumer 10% of energy incorporated in new tissues of herbivore 2 000kJ Secondary consumer 10% of energy incorporated in new tissues of carnivore

200kJ

90% lost Heat energy Heat energy Heat energy

Heterotrophs

90% lost Heat energy

Urine and faeces