


Soil and water Conservation Engineering

Presented By-

Shubham Kumar Sarangi

Asst Professor


DEPARTMENT OF AGRICULTURAL ENGINEERING, SOABE CENTURION UNIVERSITY OF TECHNOLOGY AND MANAGEMENT PARALAKHEMUNDI, ODISHA



Engineering/Physical/Mechanical measures are structures built for soil & water conservation.

Aims:

- increase the time of concentration of runoff, thereby allowing more of it to infiltrate into the soil
- divide a long slope into several short ones and thereby reducing amount and velocity of surface runoff
- reduce the velocity of the surface runoff




Contour Bunding

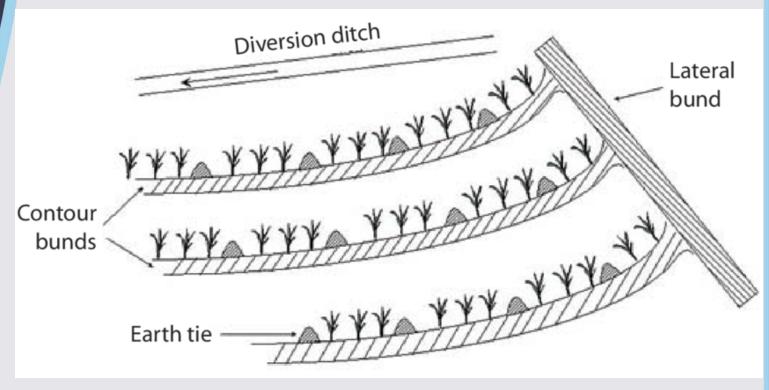
- Bunding is constructing small bunds or embankments across the slope of the land. Bunds constructed along contours or with permissible deviations from contours are called contour bund.
- Long slope is cut into series of short ones which act as barrier to flow.


Thus it:

- Divide the length of slope
- Reduce volume of runoff
- Allows more time for impoundment
- Minimizes the soil erosion
- Annual rainfall less than 600 mm.




Contour Bunding





Contour Bunds






Limitations


The limitations of contour bunds are:

- 1. The contour bunds are suitable for those areas, which receive the annual rainfall less than 600 mm.
- 2. It is not suitable for clayey soils.
- 3. Contour bunding is not suitable on the land slopes greater than 6%.




Graded Bunding

- Graded bunds are laid out in areas where the land is susceptible to water erosion, the soil is less permeable and the area has water logging problems.
- A graded bund system is designed to dispose of excess runoff safely form agricultural fields.
- A graded bund is laid out with a longitudinal slope gradient leading to outlet. The gradient can be either uniform or variable.



Specifications

- In heavy and medium rainfall areas (> 70cm annual rainfall)
- In clay soil with lesser rainfall.
- Grades of bunds is 0.2 to 0.3/0.4% towards outlet.
- Straight natural waterways with vegetation are taken as terrace outlets.



Limitations

- Due to crossing of farm implements, the bunds are disturbed and some soil is lost.
- Proper maintenance is required at regular interval.
- It is not suitable on the land slopes less than 2% or on the slopes greater than 8%.
- It requires establishment of grassed waterway as an outlet for safe disposal of surplus water, accumulated in the bunded areas.