

# Seed Health

## Dr. Prabhat Kr. Singh

Assistant Professor,
Department of Genetics and Plant Breeding
MSSSoA, CUTM, Paralakhemundi, Odisha, India

### What is Seed Health????

- Seed health refers to the presence or absence of disease-causing organisms such as fungi, nematodes, bacteria, viruses and insects, and to the status of seeds in a seedlot.
- Seed health concerns the overall condition of seeds. It includes pathogenic infection of seed, insect infestation, morphological and physiological disorder, inert matter etc.

## Seed born diseases

The term 'seed born' merely indicates that the pathogen and the seed are associated in one of the following ways.


- 1. Accompanying the pathogen may independently accompany the seed without being attached to it. E.g.-ergot, sclerotia, smut, balls etc.
- 2. External the pathogen may be carried passively on the surface of the seeds, such as fungus spores, nematode larvae or a virus.
- 3. Internal it carried imbedded in plant parts essential for the production of the seedlings, for example loose smut of wheat (imbedded in embryo)

#### The seed borne pathogens may result in

- (i) Loss in germination
- (ii) Discoloration and shriveling
- (iii) Development of plant diseases
- (iv) Distribution of pathogen to new areas
- (v) Introduction of new strains or physiologic races of the pathogen along with new germplasm from other countries
- (vi) Toxin production in infected seed etc.









#### Methods for Detecting Seed Borne pathogens

- Visual examination- with or without stereomicroscope
- Water Agar method
- Standard blotter method
- Examination of seed soaked in water
- Examination of seed washing.
- Embryo count method
- Rolled paper towel method
- Examination of dry seeds
- Growing on test- Xanthomonads and pseudomonad's.
- Phage plaque method
- PCR
- ELISA
- Electron microscopy

## Important seed borne diseases

Crop	Disease	Causal organism
Brinjal	Fruit rot	Phomopsis vexans
Carrot	Black root rot or	Alternia radicina
	Seedling blight	A.dauci
Onion	Damping off	Botrytis allii
	Downy mildew	Peronospora destructor
	Purple blotch	Alternia porri
	Stemphylium Blight	Stemphylium vesicarium
Pepper and chilli	Anthracnose or fruit rot	Colletrotrichum capsici
Radish	Grey leaf spot	Alternia brassicae
	Leaf spot	A. Raphani
Crucifers	Grey and black leaf	Alternia brassicae
	Spot	A. Brassicicola
Tomato	Buck eye rot	Phytophthora parasitica
	Damping off	Phythium aphanidermatum
	Early Blight	Alternia solani
	Late blight or Fruit rot	Phytopthora infestans

Crops	Diseases	Causal organism
Wheat	Loost smut	Ustilago segetum var. tritci
	Karnal smut	Neovossia indica
	Flag smut	Urocystis agropyri
Rice	Bunt	Neovossia horrid
	False Smut	Ustilaginoidea virens
	Stack burn	Pyricularia oryzae
		Trichoconiella padwickii
Maize	Black kernel rot	Botryodiplodia theobromae
	Cob rot	Fusarium Moniliformae
	Southern leaf blight	Drechlera maydis
Pearl millet	Downy mildew	Sclerospora graminicola
	Smut	Tolyposporium penicillsriae
Sorghum	Anthracnose	Colletotrichum graminicola
	Kernel or grain smut	Sphacelotheca sorghi
	Downy mildew	Peronosclerospora sorghi

Cotton	Anthracnose	Colletotrichum indicum
	Wilt	F.oxysporum f.sp.vasinfectum
	Alternaria blight	Alternaria macrospora
Sugarcane	Red rot	Colletotrichum falcatum
	Wilt	Fusarium moniliforme
	Pineapple Disease	Ceratocystis paradoxa
	SMUT	Ustilago Scitaminea
	Mosaic(s)	Virus
Groundnut	Charcoal rot	Macrophomina phaseolina
	Crown rot	Aspergillus niger
	Yellow mould/Aflatoxin	Aspergillus flavus
Sunflower	Alternaria blight	Alternaria helianthi
	Downy mildew	Plasmopara halstedii
	Charcoal rot	Macrophomina phaseolina
Soybean	Anthracnose	Colletotrichum dematium
	Pod & stem blight	Phomopsis sojae
	Purple seed stain	Cercospora kikuchii
Chickpea	Ascochyta blight	Ascochyta rabiei
	Wilt	Fusarium oxysporum f.sp. Ciceri
	Gray mold	Botryris cinerea
	Alternaria blight	Alternaria circinum

## Viral diseases

Virus name	Crop
Tobacco mosaic virus	Tomato
Alfa-alfa mosaic virus	Alfa-alfa
Crinkle virus	Black gram
Cucumber mosaic virus	Cucumber
Sugarcane grassy stunt virus	sugarcane
Citrus ring spot virus	Citrus
Banana bunchy top virus	Banana
Cowpea mosaic virus	cowpea

#### MANAGEMENT OF SEED BORNE DISEASES: AN INTEGRAL APPROACH


- A) Seed selection
- B) Quarantine
- C) Seed treatments
- E) Cultural practices.
- F) Cultivation of resistant varieties

## **Approved sources for quality seeds**









**Plant Quarantine**: All activities designed to prevent the spread of quarantine diseases and pests to ensure their official control

"Plant Quarantine is legal enforcement of measures planned to prevent pests and diseases from spreading to new areas, or to prevent them from multiplying and spreading further incase if they have already found entry"



# Domestic quarantine regulations were in vogue for the following pests

Sl. No.	Pest	Prohibited from
1	Banana bunchy top	Assam, Kerala, Orissa, Tamil Nadu, West Bengal
2	Mosaic disease of banana	Gujarat and Maharashtra
3	Potato wart (Synchytrium endobioticum)	West Bengal
4	Apple scab (Venturia inequalis)	Jammu and Kashmir

# SEED TREATMENTS FOR DISEASE MANAGEMENT

- \*Physical seed treatments
- \*Chemical treatments
- \*Biological seed treatments

## Physical seed treatments

#### Hot water treatment:

- Temperature should be sufficiently high to kill the associated pest/pathogen but not the host. However, in most cases, margin of safety is very narrow and, therefore, the temperature should be very accurately controlled. Some recommended hot water treatments (Kahn, 1977) are:
- Against nematodes: chrysanthemum- 48° C for 25 min;
   potato tubers- 45° C for 5 min
- Against insects and mites: strawberry runners- 46° C for 10 min;
- Against viruses: Grape vine, 45° C for 120-180 min; sugarcane sets- 50° C for 120 min; potato tubers- 50° C for 17 min;
- Against fungi: Celery seed, 50° C for 25 min; wheat seed, 52-54° C for 10 min;

#### Chemical seed treatment

#### Important chemicals used for seed treatment

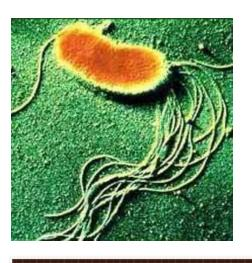
Technical Names	Available formulation
Captan	50% WP
Carbendazim	50% WP
Deltamethrin	2.8 % EC
Imidacloprid	70% Ws, 48% Fs
Metalaxyl	35% Ws
Thiamethoxam	70% Ws, 30% Fs
Thiram	75% Ws

## Biological seed treatment





Trichoderma viride





Pseudomonas fluorescens





Bacillus subtilis


# RECOMMENDATION OF BIOCONTROL AGENTS AS SEED TREATMENT IN DIFFERENT CROPS

Name of	Pests/diseases	Seed treatment
crop		
Rice	Root rot disease, other	Trichoderma 5-10 g/kg. seed (before
	insects/pests,	transplanting)
	bacterial sheath blight	Pseudomonas flourescens 0.5% W.P. 10 g/kg.
Wheat	Termite, bunt/false smut/loose	Teat the seed before sowing.
	smut/covered smut	T. viride 1.15 % WP @ 4 g/kg.
Gram	Wilt, damping off	Seed treatment with Trichoderma viride 1%
		WP @ 9 g/kg seeds
Sunflower	Seed rot, jassids, whitefly	Trichoderma viride @ 6 g/kg seed.
Pigeon pea	Wilt, blight and root rot	<i>Trichoderma</i> spp. @ 4 g/kg. Seed
Pea	Root rot, White rot	Seed treatment with
		Bacillus subtilis or Pseudomonas fluorescens
Sugarcane	Root rot, wilt	Trichoderma sp. 4-6 g/kg.

Coriander	Wilt	Trichoderma viride @ 4 g/kg seed.
Brinjal	Bacterial wilt	Pseudomonas fluorescens @ 10g/kg.
Leguminous Vegetables		Trichoderma viride @ 2 g/100g seed.
	Nematode	
Cruciferous vegetables	Soil / seed borne diseases	Seed treatment with Trichoderma viride
(cabbage, cauliflower,	(Damping off) Root knot	@ 2 g / 100 g seeds
broccoli, knol-khol,	nematode	Pseudomonas fluorescens and Verticillium
radish)		clamydosporium @ 10g/kg seed as seed
		dresser
Capsicum	Root knot nematode	Pseudomonas fluorescens 1% WP, Paecilomyces
		lilacirius and Verticillium chlamydosporium 1%
		WP @ 10g/kg as seed dresser.
Chillies	Anthracnose spp. damping off	Seed treatment with Trichoderma viride
		4g/kg
Bhendi	Root knot nematode	Paecilomyces lilacinus and
		Pseudomonas fluorescens @ 10 g/kg as seed
		dresser.
Tomato	Soil borne infection of fungal	<i>T. viride</i> @ 2 g/100g seed.
	diseases, early blight, damping	Pseudomonas fluorescens and V. clamydosporium
	off, wilt	@ 10g/kg as seed dresser.

## **Pest of stored grains**

- Insects
- Pathogens (fungi)
- Rodents
- Birds







## STORED GRAIN PESTS

- \*About 500 species of insects have been associated with stored grain products. Nearly 100 species of insect pests of stored products cause economic losses
- Storage insect pests are categorized into two types viz.
- Primary storage pests: Insects that damages sound grains (Internal and External feeders)
- Secondary storage pests: Insects that damage broken or already damaged grains

## Primary storage pests

Common name	Pest (Scientific name)		
Int	Internal Feeders		
Rice weevil	Sitophilus oryzae, S. zeamais, S. granarius		
Lesser grain borer	Rhyzopertha dominica		
Angoumois grain moth	Sitotroga cerealella		
Pulse beetle	Callosobruchus chinensis, C. maculatus		
Cigarette beetle	Lasioderma sericorne		
Drug store beetle	Stegobium paniceum		
Tamarind Beetle	Pachymeres gonagra		
Sweet Potato weevil	Cylas formicarius		
Potato tuber moth	Phthorimoea operculella		
Arecanut beetle	Araecerus fasciculatus		

## Primary storage pests

Common name	Pest (Scientific name)	
External Feeders		
Red flour beetle	Tribolium castaneum, Tribolium confusum	
Indian meal moth	Plodia interpunctella	
Fig moth or almond moth	Ephestia cautella	
Rice moth	Corcyra cephalonica	
Khapra beetle	Trogoderma granarium	

# Secondary storage pests

Common name	Pest (Scientific name)
Saw toothed grain beetle	Oryzaephillis surinamensis
Long headed flour beetle	Latheticus oryzae
Flat grain beetle	Cryptolestus minutas
Grain lice	Liposcelis divinitorius
Grain mite	Acarus siro

