# 7S OF CRIME SCENE MANAGEMENT

## INTRODUCTION

- Crime scene examination is a complex process which varies from scene to scene.
- As per the officers approach to the scene the investigation process can be difficult or easier.
- So there are some steps and methods to help us the investigation process to some extent

### 7S OF CRIME SCENE INVESTIGATION

- Securing the crime scene.
- Separating the witness.
- Scanning the scene.
- Seeing the scene.
- Sketching the scene.
- Searching the evidence.
- Collecting the evidence.

#### SECURING CRIME SCENE

- Responsibility of first arriving officer is to restrict other people from entering to prevent contamination, loss or manipulation of evidence.
- Chose a wide area and barricade it for more evidence collection without disturbing the public activity further.

#### SEPARATING THE WITNESS

- Separate witnesses from others to avoid disscusion which might create a false stony.
- Ask them following questions:
  - ▶ Time of crime ?
  - ▶ Who called in the crime ?
  - Who is the victim?
  - ▶ What did he/she saw?
  - ► Your location during crime?

#### SCANNING OF SCENE

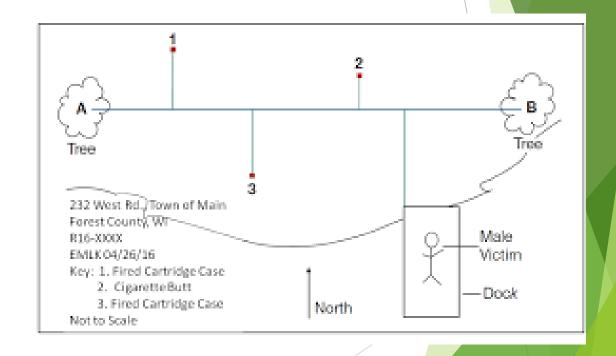
- Identify the primary scene.
  - ▶ Where the crime committed?
- Identify the secondary scene
  - ▶ Related scene which might have evidence related to crime

#### SEEING THE SCENE

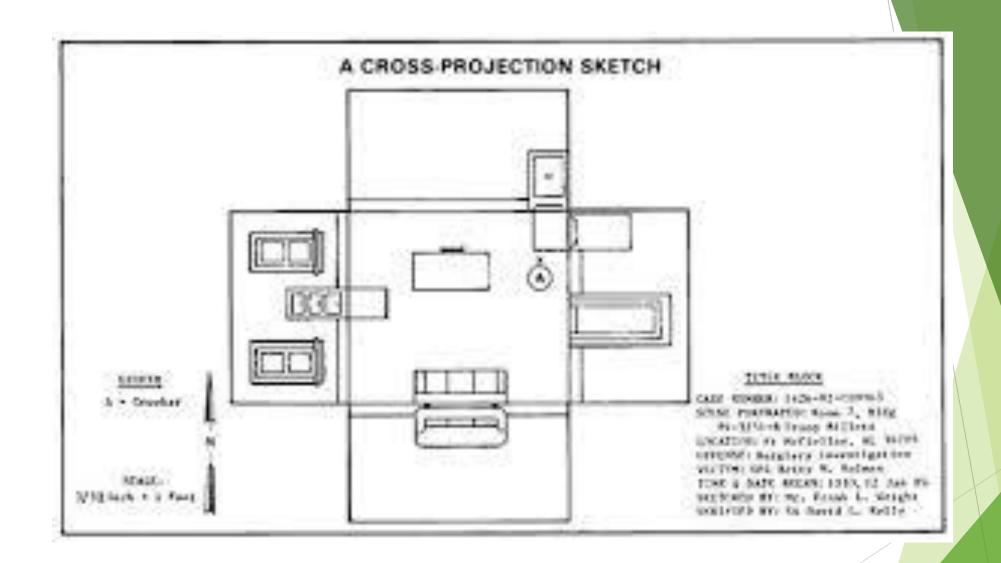
- Investigator sees the scene in person.
- Photograph:
  - ► Close Range, Medium ,over all photography
  - ► Visual, UV ,IR photography
- Videography

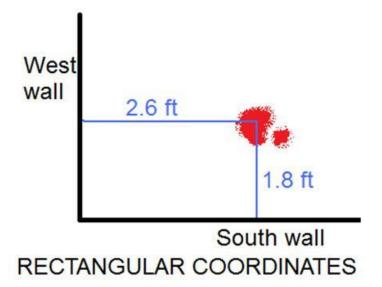
#### SKETCHING THE SCENE

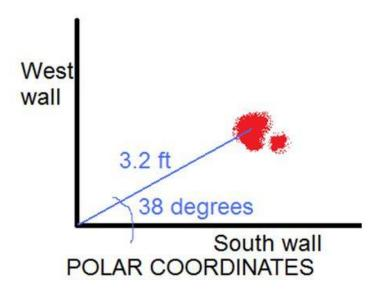
- Rough sketch is made with position of every evidence and body mentioned from particular points/objects.
- Every major objects at crime scene should be mentioned.{Tree, vehicle etc}
- Sketching methods:
  - Cross projection
  - Base line
  - Polar
  - Rectangular



Baseline method

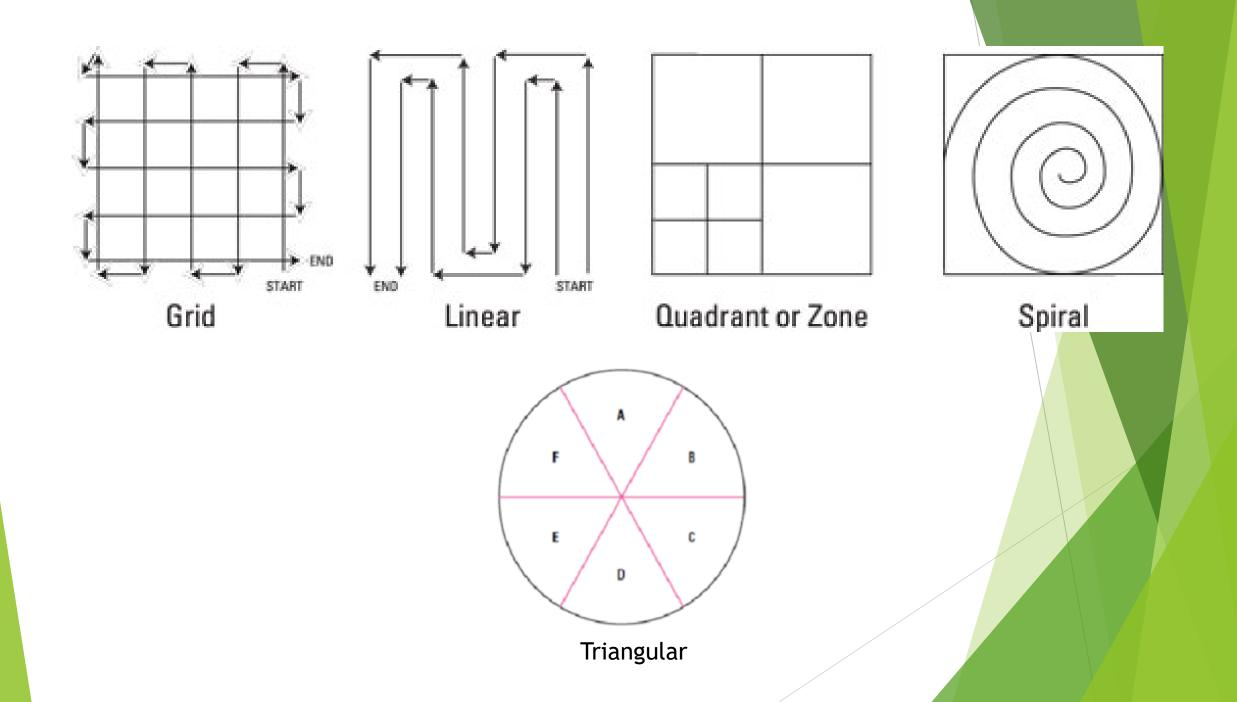






#### SEARCHING FOR EVIDENCE

- Searching is done in a systematic fashion to get more evidence properly at scene.
- Methods used during search:
  - ▶ Grid
  - ▶ Strip/line
  - Spiral
  - ▶ Triangular
  - Quadrant/zone



### COLLECTING THE EVIDENCE

Different type of tools and techniques are used for collection of evidence without tampering or destroying it.

TOOLS	TECHNIQUES
Brush	Hand picking
Tweezers	Tape lifting
forceps	vacuuming
scalpel	sweepings

