

### System Modeling & Control

**Presented by** 

Prof. Amit Kumar Sahoo CUTM, BBSR



## Module III Time Response Analysis

## INTRODUCTION

The concept of poles and zeros, fundamental to the analysis of and design of control system, simplifies the evaluation of system response.

The **poles** of a transfer function are:

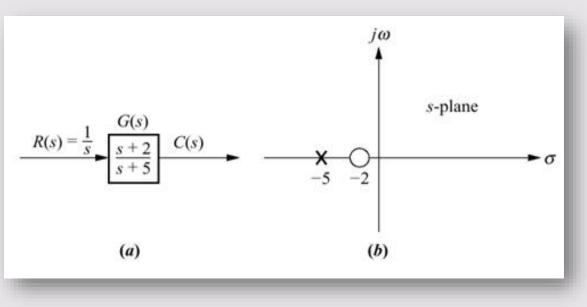
- i. Values of the Laplace Transform variables s, that cause the transfer function to become infinite.
- ii. Any roots of the denominator of the transfer function that are common to roots of the numerator.
- The zeros of a transfer function are:
  - i. The values of the Laplace Transform variable s, that cause the transfer function to become zero.
  - ii. Any roots of the numerator of the transfer function that are common to roots of the denominator.




### INFLUENCE OF POLES ON TIME RESPONSE

#### The output response of a system is a sum of

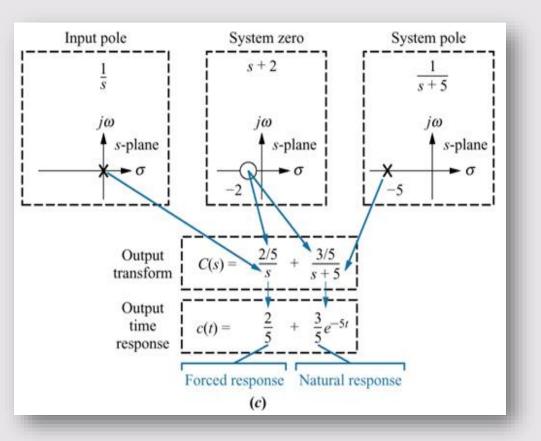
- i. Forced response
- ii. Natural response



- a) System showing an input and an output
- b) Pole-zero plot of the system



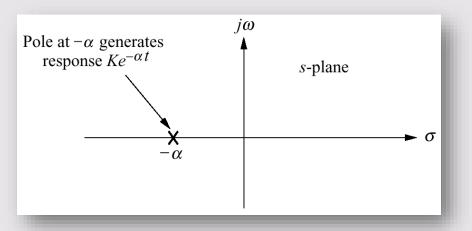
### INFLUENCE OF POLES ON TIME RESPONSE



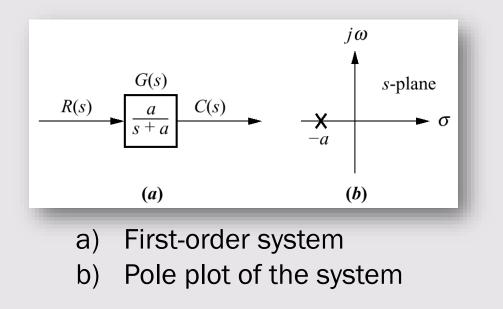
 c) Evolution of a system response. Follow the blue arrows to see the evolution of system component generated by the pole or zero



### INFLUENCE OF POLES ON TIME RESPONSE



#### Effect of a real-axis pole upon transient response

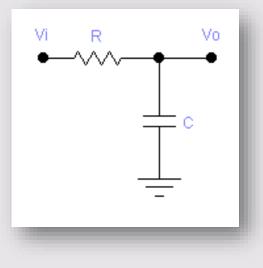




General form:

$$G(s) = \frac{C(s)}{R(s)} = \frac{K}{\tau s + 1}$$

Problem: Derive the transfer function for the following circuit



$$G(s) = \frac{1}{RCs + 1}$$

Transient Response: Gradual change of output from initial to the desired condition.

Block diagram representation:

$$R(s) \longrightarrow \frac{K}{\tau s + 1} \longrightarrow C(s)$$

Where,

- K :Gain
- $\tau$ : Time constant

By definition itself, the input to the system should be a step function which is given by the following:

$$R(s) = \frac{1}{s}$$

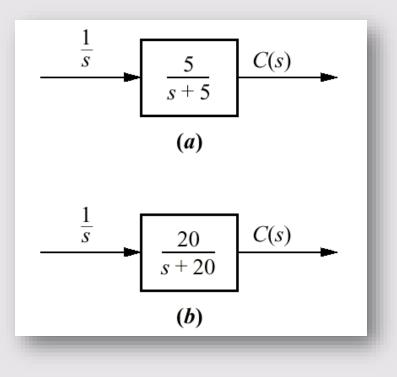


General form:

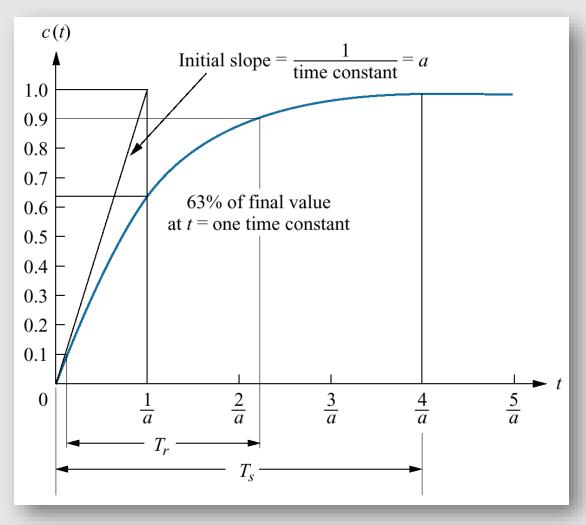
Output response:  $C(s) = \left(\frac{1}{s}\right) \left(\frac{K}{\tau s + 1}\right)$   $= \frac{A}{s} + \frac{B}{\tau s + 1}$   $c(t) = A + \frac{B}{\tau} e^{-t/\tau}$ 



Problem: Find the forced and natural responses for the following systems







First-order system response to a unit step



#### SECOND-ORDER SYSTEM General form:

$$G(s) = \frac{K\omega_n^2}{s^2 + 2\varsigma\omega_n s + \omega_n^2}$$

Where,

K : Gain

 $\boldsymbol{\varsigma}$  : Damping ratio

 $\omega_{\text{n}}$  : Undamped natural frequency

#### Roots of denominator: $s^2 + 2\varsigma \omega_n s + \omega_n^2 = 0$

$$s_{1,2} = -\varsigma \omega_n \pm \omega_n \sqrt{\varsigma^2 - 1}$$



Natural frequency,  $\omega_n$ 

Frequency of oscillation of the system without damping.

#### Damping ratio, $\varsigma$

Quantity that compares the exponential decay frequency of the envelope to the natural frequency.

Exponential decay frequency

Natural frequency (rad/s)



Problem: Find the step response for the following transfer function

$$G(s) = \frac{225}{s^2 + 30s + 225}$$

Answer:

$$c(t) = 1 - e^{-15t} - 15te^{-15t}$$



Problem: For each of the transfer function, find the values of  $\varsigma$  and  $\omega_n$ , as well as characterize the nature of the response.

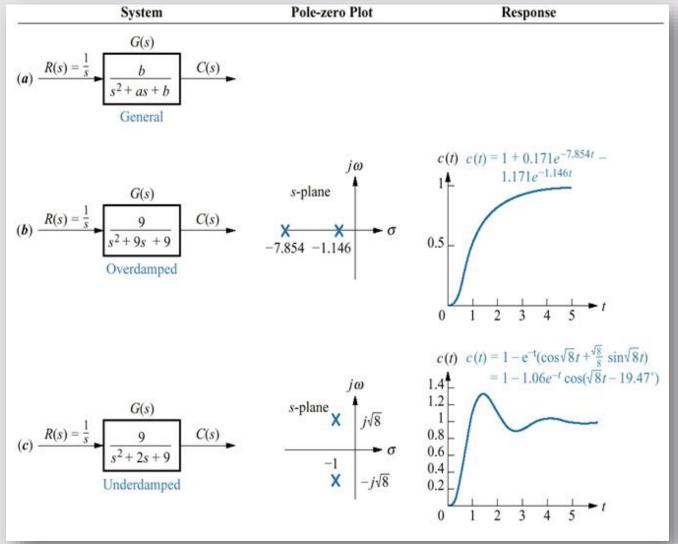
a) 
$$G(s) = \frac{400}{s^2 + 12s + 400}$$

b) 
$$G(s) = \frac{900}{s^2 + 90s + 900}$$

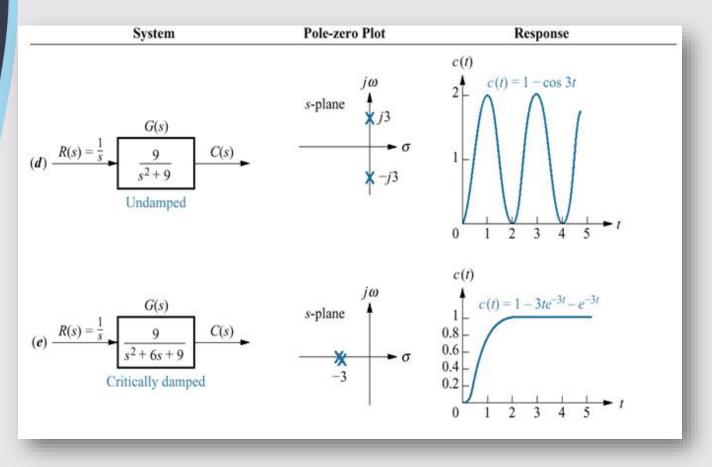
c) 
$$G(s) = \frac{225}{s^2 + 30s + 225}$$

d) 
$$G(s) = \frac{625}{s^2 + 625}$$



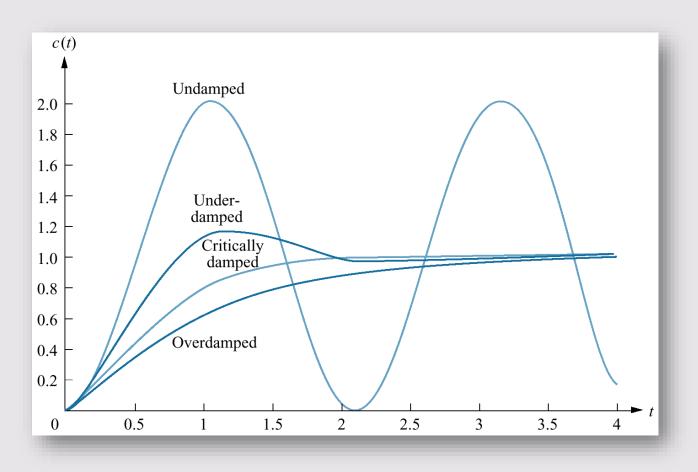






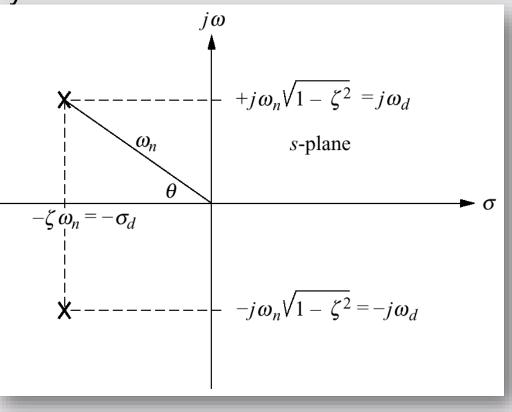



Step responses for second-order system damping cases



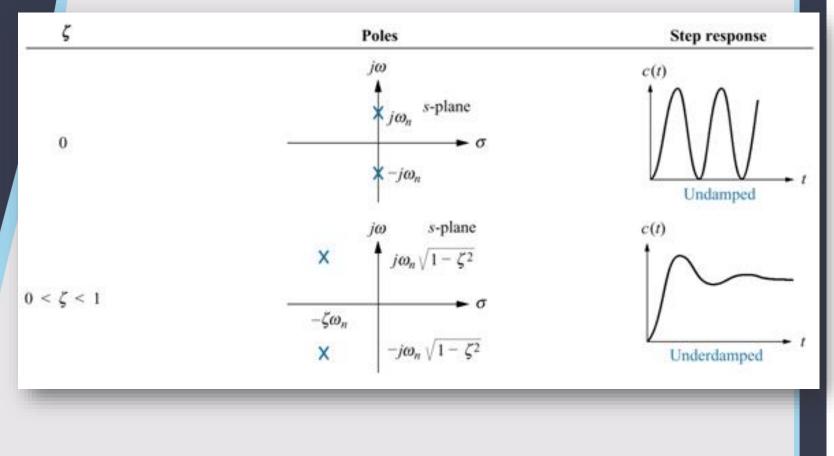


Pole plot for the underdamped second-order system



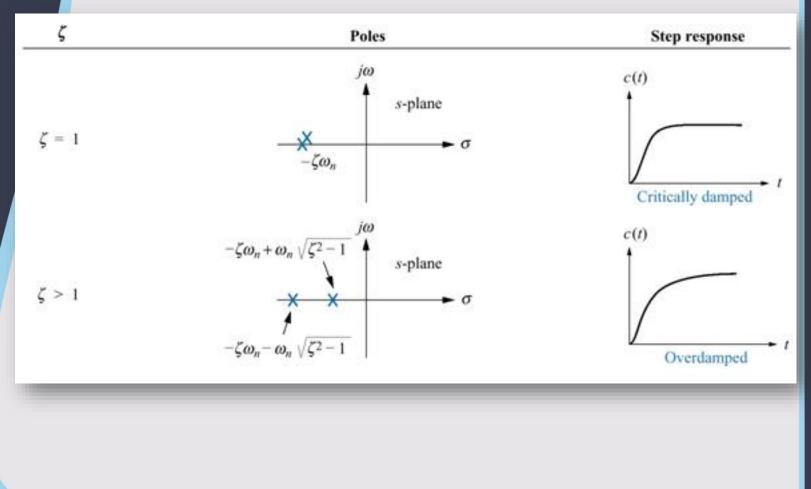


Second-order response as a function of damping ratio





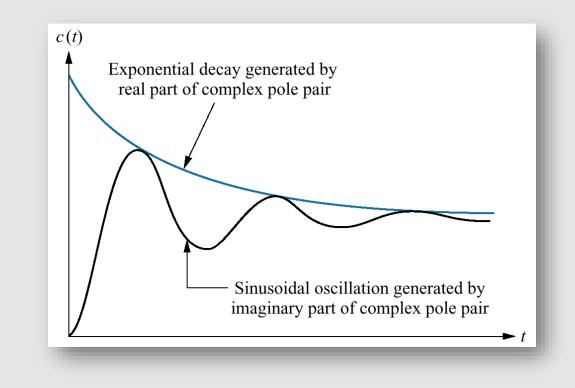
Second-order response as a function of damping ratio



#### SECOND-ORDER SYSTEM enturion $\varsigma < 1$ , the transfer function is given by the following. Shaping Lives... Empowering Communities. $\frac{K\omega_n^2}{(s+\zeta\omega_n+j\omega_d)(s+\zeta\omega_n-j\omega_d)}$ Where, $\omega_d = \omega_n \sqrt{1 - \zeta^2}$ Pole position: jω $+j\omega_n\sqrt{1-\zeta^2} = j\omega_d$ $\omega_n$ *s*-plane - σ $-\zeta \dot{\omega}_n = -\sigma_d$ $----i\omega_n\sqrt{1-\zeta^2}=-j\omega_d$



Second-order response components generated by complex poles





Second-order underdamped responses for damping ratio value

