

# Presented By:

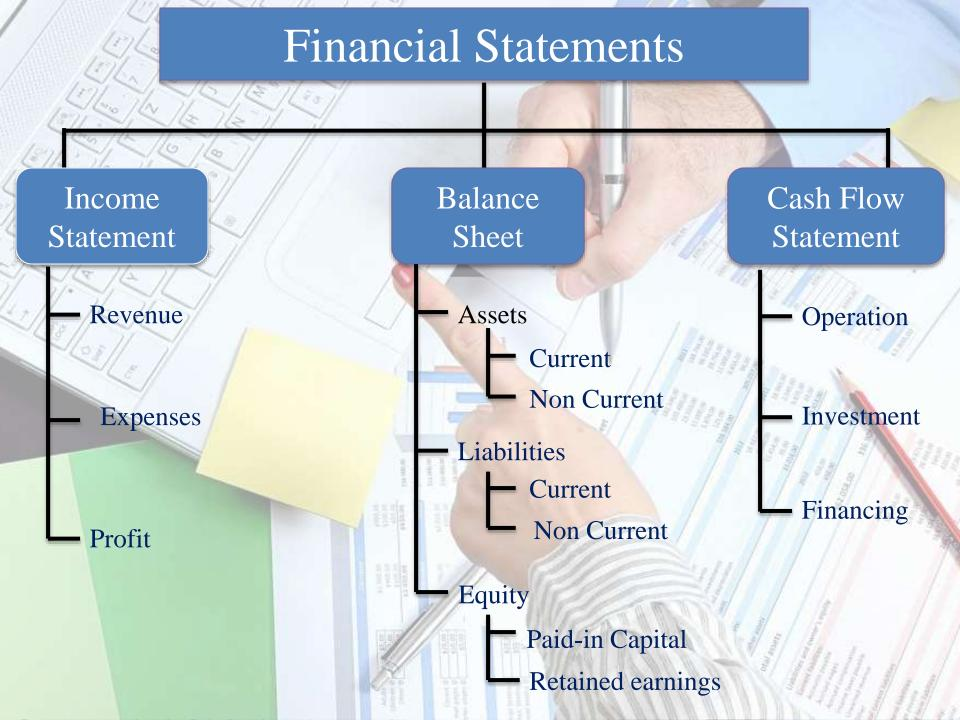
	Sr. No.	Names	Roll No.
(0)	1.	Kimaya Patil	01
4	2.	Ankita Iswalkar	11
	3.	Sagar Kolhe	21
	4.	Manali Pawar	31
	5.	Sandesh Kadole	41
	6.	Manish Tiwari	51
	7.	Nandini Warkade	61

## Topics to be covered:-

- > What Is Financial Statement?
- > Overview Financial Statement
- **➤ What Is Income Statement?**
- **►** Why Income Statement?
- Usefulness
- **Limitation**
- > Proforma of income statement
- > Contents of income statement
- > Sum solving
- > Presentation of actual income statement (Wipro)

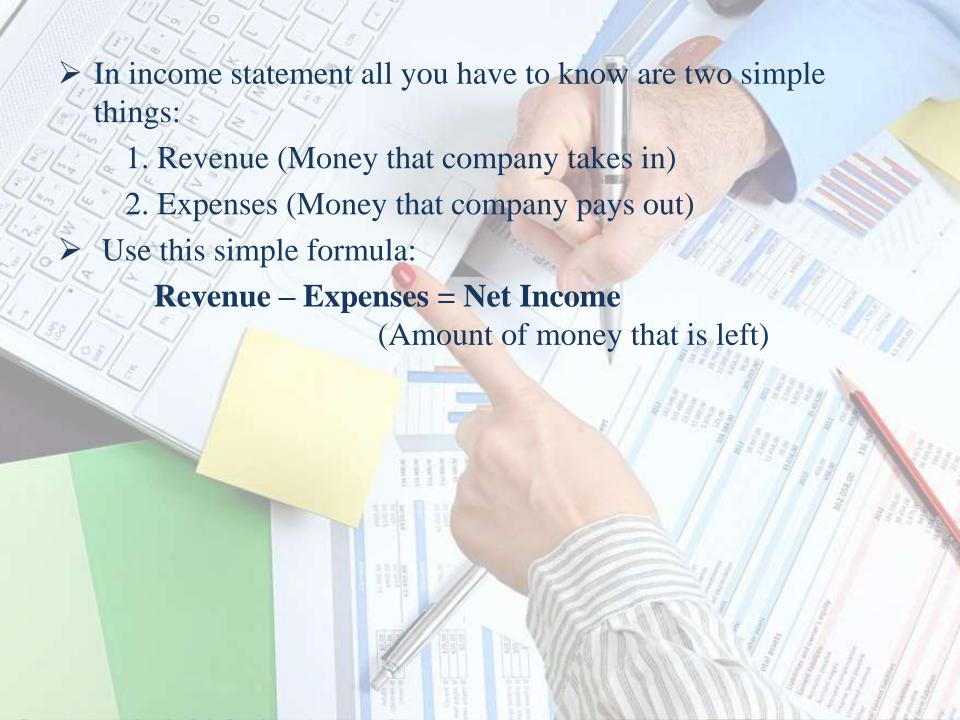
## What is Financial Statement?

- Financial Statement is a group of reports that tell a company's financial status
- From company owners to potential investors everyone in between are interested
- People are interested because they want to know how much money they made or how much money they spent
- Some want to know how much money was reinvested in the company
- There are three financial reports that are created during the accounting cycle



## What is Income Statement?

- Income Statement is the member of Financial Statement that tell us whether or not a company made a profit or incurred a loss.
- ➤ It is something refers to Profit & Loss statement, Statement of Income
- Important because it shows the profitability of a company during the time interval
- ➤ It varies from company to company:
- ✓ Three months
- ✓ Four weeks
- ✓ Fiscal years (1st April 31st March)



## Why income statement?

- The <u>Income Statement</u> is one of the major financial statement used by accountants and business owners
- It shows the Profitability of a company during the time interval specified in its heading
- ➤ It helps in Identifying Risk And Opportunities and forecast future performance for :-
  - Owners
  - Creditors
  - Competitors
  - Investors

## Usefulness

- Income statement should help investors and creditors of financial statement predict future cash flow in numbers of ways
- Evaluate the past performance of the enterprise
- > Provide a basis for predicting future performance
- ➤ Help assess the risk of uncertainty of achieving future cash flows

## Limitations

- ➤ Its is based on various assumptions & estimates. Therefore the net income measured by preparing an income statement is not absolutely accurate
- ➤ Items that might be relevant but cannot be easily measure
- ➤ Income numbers are affected by accounting methods
- > Income measurement involves judgments

## Limitations

- ➤ While preparing income statement we take into account only those activities whose value can be objectively measured
- A manipulation in net income is possible by using a particular inventory valuation method

### PART II - STATEMENT OF PROFIT AND LOSS

Name of the Company......

Statement of Profit and Loss for the period ended ......

(Rupees in.....) **Particulars** Note **Figures** Figures for the No. for the current previous reporting reportin period g period I Revenue From Operations XXX XXX Other Income Xxx XXX Total Revenue (I) Xxx XXX **EXPENSES** II Cost of materials consumed XXX XXX Purchases of Stock-in-Trade Xxx XXX Xxx Changes in inventories of finished XXX goods, Stock-in -Trade and work-inprogress Employee benefits expense XXX XXX Finance costs Xxx XXX Depreciation and amortization Xxx XXX expense Other expenses XXX XXX Total expenses (II) XXX XXX

III	Profit before exceptional items and tax (I-II)		XXX		XXX
IV	Exceptional Items		xxx		XXX
٧	Profit/(loss) before tax (III-IV)		XXX	7	xxx
VI	Tax expense: (1) Current tax (2) Deferred tax	XXX XXX	xxx	XXX XXX	Xxx
VII	Profit (Loss) for the period from continuing operations (V-VI)		xxx		Xxx
VIII	Profit/(loss) from discontinued operations		xxx		Xxx
IX	Tax expense of discontinued operations		XXX	er.	Xxx
X	Profit/(loss) from Discontinued operations (after tax) (VIII-IX)		XXX		Xxx
XI	Profit/(loss) for the period (VII+ X)		xxx		Xxx

XII	Other Comprehensive Income A (i) Items that will not be reclassified to profit or loss (ii) Income tax relating to items	xxx		xxx	S	
	that will not be reclassified to profit or loss  B (i) Items that will be reclassified	xxx		xxx		
	to profit or loss  (ii) Income tax relating to items that will be reclassified to	xxx		xxx		
	profit or loss	XXX	xxx	XXX	xxx	
XIII	Total Comprehensive Income for the period (XI + XII) (Comprising Profit (Loss) and Other Comprehensive Income for the period)	×	xxx		xxx	
XIV	Earnings per equity share (for continuing operation): (1) Basic (2) Diluted		xxx		xxx xxx	-
XV	Earnings per equity share (for discontinued operation): (1) Basic (2) Diluted	100	xxx		xxx	
XVI	Earnings per equity share(for discontinued & continuing operations) (1) Basic (2) Diluted		xxx		xxx	- 07

See accompanying notes to the financial statements

# CONTENTS OF PROFIT AND LOSS / INCOME STATEMENT

## 1) Revenue From Operation:

	PARTICULARS	AMT	AMT
7	Gross Sale (If Sale Not Given Then Gross Profit)		
100	Less: Returns		

## Note:

In respect of company other than a financial finance company revenue from operation shall disclose separately in the notes revenue from

- Sale of products
- Sale of services
- Other operating revenues

### Less:

**Excise duty** 

while, in respect of a finance company revenue from operation shall include from

- Interest and
- Other financial services

Revenue under each of above heads shall be disclosed separately by way of notes to accounts to extent applicable

## 2) Other Income

PARTICULARS	AMT	AMT
Rest Income		
Dividend Received		
Rent Received		
Transfer fees		
Profit on sale of fixed assets		

## 3) Cost Of Material Consumed, Purchase Of Stock In Trade:

1	PARTICULARS	AMT	AMT
1	Opening Stock Add: Purchase		
5,	Add: Purchase		
1	Less: Closing Stock		

# 4) Changes In The Inventories of Finished Goods, Stock In Trade, Work-in-progress:

7	PARTICULARS	AMT	AMT
	Opening Stock		
1	Less: Closing Stock		

## 5) Employee Benefits Expenses:

PARTICULARS	AMT	AMT
Salaries And Wages		
Staff Welfare Expenses		
Contribution To Provident Fund		
Managing Directors Remuneration		

## 6) Finance Cost:

	PARTICULARS	AMT	AMT
4	Interest On Debentures		
Ž	Interest From Borrowings From Banks/Financial Institution		
	Interest By Tax Department		
2	Discount on issue of debentures w/off		

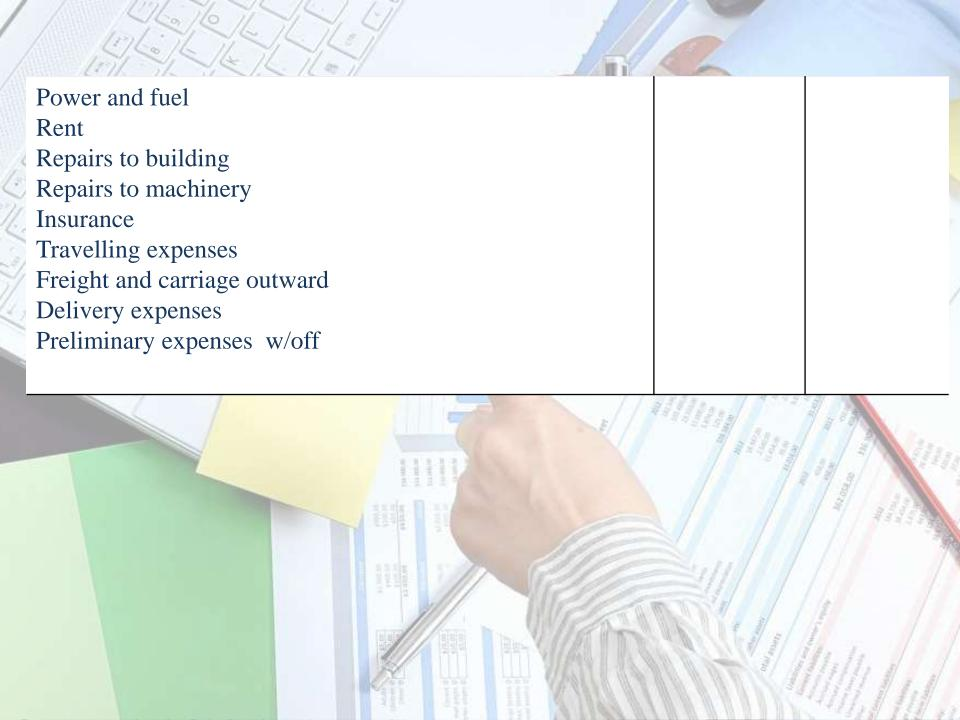
## 7) Depreciation And Amortization Expense:

PARTICULARS	AMT	AMT
Depreciation Of Plant And Machinery Depreciation On Furniture, Building		

Amortization and depreciation are non-cash expenses on a company's income statement. Depreciation represents the cost of capital assets on the balance sheet being used over time, and amortization is the similar cost of using intangible assets like goodwill over time.

## **Other Expenses:**

PARTICULARS	AMT	AMT	
Rates			
Payment To Auditor			
Consumables			
Bad Debts			
Discount			
Commission			1
Advertisement			
Trade Expenses			
Transit Expenses			
Transit Insurance			
Directors Sitting Fees			3
Printing And Stationery			
Provision For Bad Debts			N.
Maintenance Of Motor Car			70
General Expenses			
Loss No Sale Of Asset			
Establishment Expenses			
Selling Expenses			1
	Rates Payment To Auditor Consumables Bad Debts Discount Commission Advertisement Trade Expenses Transit Expenses Transit Insurance Directors Sitting Fees Printing And Stationery Provision For Bad Debts Maintenance Of Motor Car General Expenses Loss No Sale Of Asset Establishment Expenses Selling Expenses	Rates Payment To Auditor Consumables Bad Debts Discount Commission Advertisement Trade Expenses Transit Expenses Transit Insurance Directors Sitting Fees Printing And Stationery Provision For Bad Debts Maintenance Of Motor Car General Expenses Loss No Sale Of Asset Establishment Expenses	Rates Payment To Auditor Consumables Bad Debts Discount Commission Advertisement Trade Expenses Transit Expenses Transit Insurance Directors Sitting Fees Printing And Stationery Provision For Bad Debts Maintenance Of Motor Car General Expenses Loss No Sale Of Asset Establishment Expenses



## **Exceptional items:**

When items of income and expenses from ordinary activities are of such size, nature or incidence that their disclosure are relevant to explain the performance of the enterprise for the period, the nature and amount of such items should be disclosed separately. Eg, the disposal of items of fixed asset, provision for the costs of reconstruction.

### **Extra ordinary items:**

These are those incomes or expenses that arises from event or transaction that are clearly distinct from ordinary activities of the enterprise and therefore are not expected to recur frequently or regularly E.g. loss from earthquake.

# Actual Income Statement



# Statement of Profit and Loss

(₹ in millions, except share and per share data, unless otherwise stated)  Notes  For the year ended March 31,  2015  2014			
	Notes	For the year en	ded March 31,
	Notes	2015	2014
REVENUE			
Revenue from operations (gross)	24	412,100	387,651
Less: Excise duty		2	79
Revenue from operations (net)		412,098	387,572
Other income	25	24,990	16,112
Total Revenue		437,088	403,684
EXPENSES			
Cost of raw materials consumed	26	34	2,053
Purchases of stock-in-trade	27	24,564	22,858
Changes in inventories of finished goods, work-in-progress and stock-in-trade	27	(2,543)	9
Employee benefits expense	28	197,263	183,375
Finance costs	29	3,629	3,747

Depreciation and amortisation expense				7,784	7,367	ķ
Other expenses			30	100,787	88,193	
Total Expenses				331,518	307,602	
Profit before tax				105,570	96,082	
Tax expense						
Current tax				23,766	21,684	3
Deferred tax				(127)	524	
				23,639	22,208	7
Net Profit				81,931	73,874	
EARNINGS PER EQUITY SHARE (Equity shares of par value ` 2 each)			41			
Basic				33.38	30.09	
Diluted				33.28	30.01	9.0
As per our report of even date attached	For and on behalf of the Board	d of Directors				10.00
for BSR & Co. LLP  Chartered Accountants  Firm's Registration No.: 101248W/W-100022	Azim H Premji Chairman & Managing Director	<b>N Vaghul</b> Director		M K S Direct	<b>harma</b> or	
Supreet Sachdev Partner Membership No.: 205385 Bangalore June 3, 2015	<b>Jatin Pravinchandra Dalal</b> Chief Financial Officer	T K Kurien M Sanaulla Khan Chief Executive Officer Company Secretar & Executive Director			1	

### 24. Revenue from operations (gross)

	Year ended March 31,	
	2015	2014
Sale of products	27,492	32,386
Sale of services	384,608	355,265
	412,100	387,651

### (A) Details of revenue from sale of products

	Year ende	Year ended March 31,	
	2015	2014	
Mini computers/micro-processor based systems including accessories, MS licenses	80	9,111	
Networking, storage equipment, servers, software licenses	27,185	15,240	
Others	227	8,035	
	27,492	32,386	
Less: Excise duty	(2)	(79)	
	27,490	32,307	

#### (B) Details of revenue from services rendered

	Year ended March 31,	
	2015	2014
Software services	356,576	328,610
IT enabled services	27,175	25,532
Others	857	1,123
	384,608	355,265

#### 25. Other income

	Year ended March	Year ended March 31,	
	2015	2014	
Income from current investments			
- Dividend on mutual fund units	224	354	
Profit on sale of investments, net	3,948	1,537	
nterest income from banks and others	15,610	12,481	
Other exchange differences, net	4,259	1,385	
Miscellaneous income	949	355	
	24,990	16,112	

#### 26. Cost of materials consumed

	Year ended March 31,	
	2015	2014
Opening stock	36	645
Add: Purchases	-	1,444
Less: Closing stock	(2)	(36)
	34	2,053

### (A) Details of materials consumed

	Year ended March 3	Year ended March 31,	
	2015	2014	
Memory, processors and hard disks	7	1,026	
Monitors and cabinets	8	659	
Operating systems	5	375	
Motherboards and power supplies	4	373	
Peripherals and add-on	8	342	
Others	2	7	
Less : Internal capitalization		(729)	
	34	2,053	

### 27. Changes in inventories of finished goods, work in progress and Stock-in-trade

	Year ended March 31,	
	2015	2014
Opening stock		
Work in progress	16	43
Traded goods	1,236	1,149
Finished products	65	134
	1,317	1,326
Less: Closing stock		
Work in progress	2	16
Traded goods	3,850	1,236
Finished products	8	65
	3,860	1,317
(Increase)/Decrease	(2,543)	9

### Details of purchase of traded goods

	Year ended March 31,	
	2015	2014
Networking equipment's, storage devices and servers	16,415	13,992
Operating systems and software licenses	6,857	7,480
Desktops, laptops, printers and other peripherals	545	715
Others	747	671
	24,564	22,858

### 28. Employee benefits expense

	Year ended March 31,	
	2015	2014
Salaries and wages	188,024	175,523
Contribution to provident and other funds	3,727	3,504
Share based compensation	1,296	535
Staff welfare expenses	4,216	3,813
	197,263	183,375

## 29. Finance costs

	Year ended March 31,	
	2015	2014
Interest	511	732
Exchange fluctuations on foreign currency borrowings, net (to the extent regarded as borrowing cost)	3,118	3,015
	3,629	3,747
30. Other expenses		

	Year ended March 31,	
	2015	2014
Sub-contracting / technical fees / third party application	52,076	44,197
Travel	19,662	15,314
Provision (Reversal) for diminution in the value of non-current investments	26	(1,875)
Repairs to building	343	279
Repairs to machinery	3,412	3,712
Power and fuel	2,426	2,468
Rent	2,682	3,040
Communication	4,011	4,329
Advertisement and sales promotion	1,567	1,407

Legal and professional	2,965	1,868
Staff recruitment	1,119	1,069
Carriage and freight	88	113
Consumption of stores and spares	(28)	574
Insurance	547	643
Rates and taxes	728	552
Auditors' remuneration		
As auditor	34	44
For certification including tax audit	3	2
Reimbursement of expenses	3	2
Miscellaneous expenses	9,123	10,455
	100,787	88,193

http://www.wipro.com/microsite/annualreport/2014-15/financial-statements-notes-to-the-financial-statement-standalone.html

