Genome Database

Genome Databases

- The study of genes and proteins has become an extremely important area in the modern day biology and they are better known as genomics and proteomics
- Genome databases store this information and differently from gene databases the genome databases contain both coding and non-coding inter-genic sequences.

Types of databases

- Many types of databases available for researchers in the field of biology
 - a) Primary sequence databases for storage of raw experimental data
 - b) Secondary databases contain information on sequence patterns and motifs
 - c) Organism specific databases and other databases like Saccharomyces genome database, Mouse genome database, Human genome database, European mutant mouse pathology database

Organism-specific genomic databases

Organism	Database/resource	URL
Escherichia coli	EcoGene EcoCyc (Encyclopedia of <i>E. coli</i> genes and metabolism Colibri	http://bmb.med.miami.edu/EcoGene/EcoWeb http://ecocyc.pangeasystems.com/ecocyc/ecocyc .html http://genolist.pasteur.fr/Colibri
Bacillus subtilis	SubtiList	http://genolist.pasteur.fr/SubtiList
Saccharomyces cerevisiae	Saccharomyces Genome Database (SGD)	http://genome-www.stanford.edu/Saccharmyces
Plasmodium falciparum	PlasmoDB	http://PlasmoDB.org
Arabidopsis thaliana	MIPS Arabidopsis thaliana Database (MAtDB) The Arabidopsis information resource (TAIR)	http://mips.gsf.de/proj/thal/db http://www.arabidopsis.org
Drosophila melanogaster	FlyBase	http://flybase.bio.indiana.edu
Caenorhabditis elegans	A C. elegans DataBase (ACeDB)	http://www.acedb.org
Mouse	Mouse Genome Database (MGD)	http://www.informatics.jax.org
Human	OnLine Mendelian Inheritance in Man (OMIM)	http://www.ncbi.nlm.nih.gov/omim

OMIM

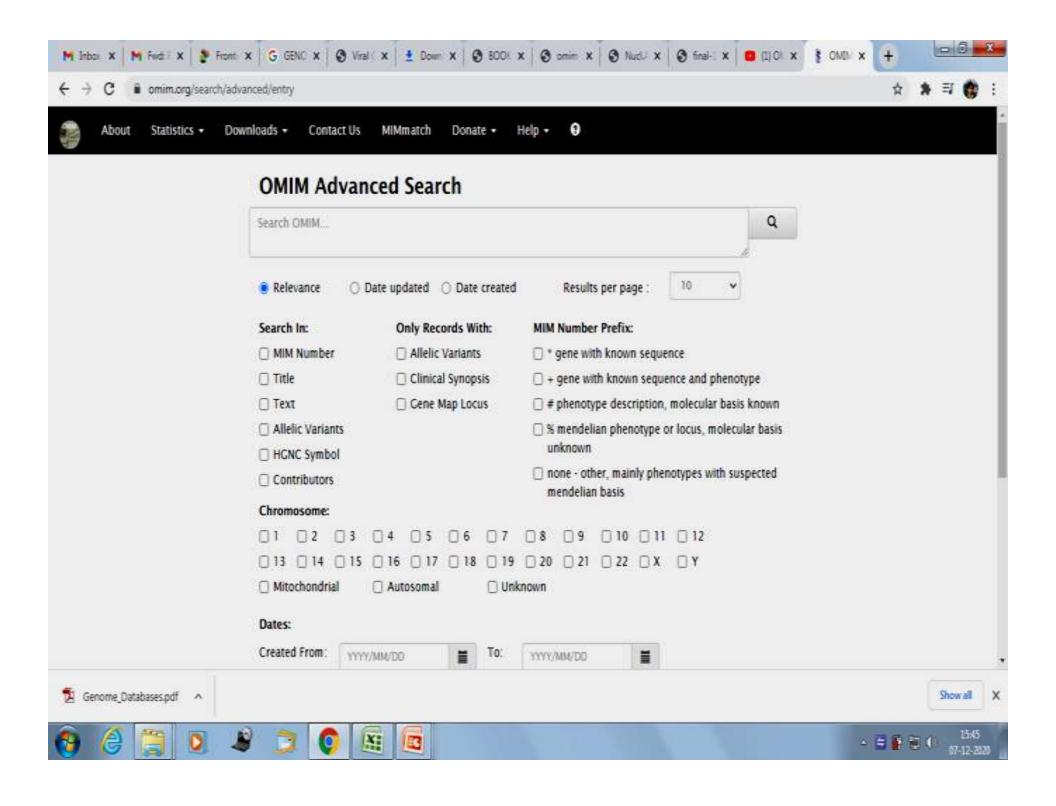
Online Mendelian Inheritance in Man (OMIM) information on all known mendelian disorders linked to over 12,000 genes"

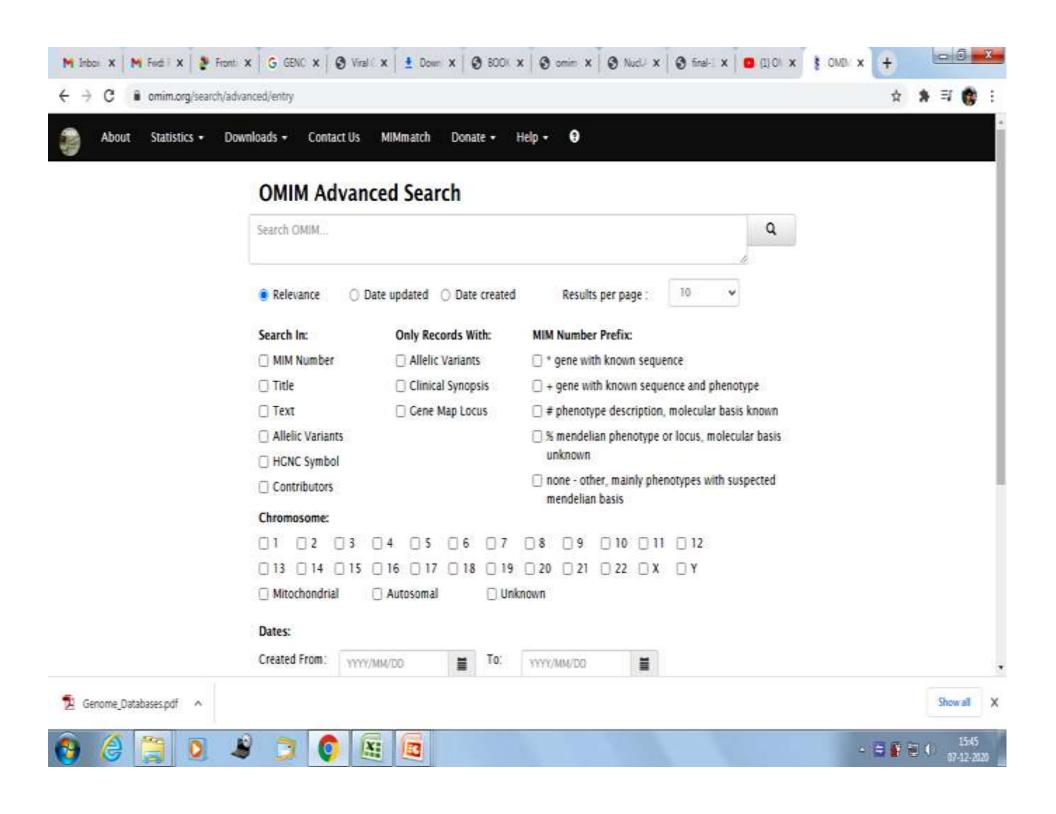
- •"Started at 1960s by Dr. Victor A. McKusick as a catalog of mendelian traits and disorders"
- Linked disease data
- •Links disease phenotypes and causative genes
- •Used by physicians and geneticists

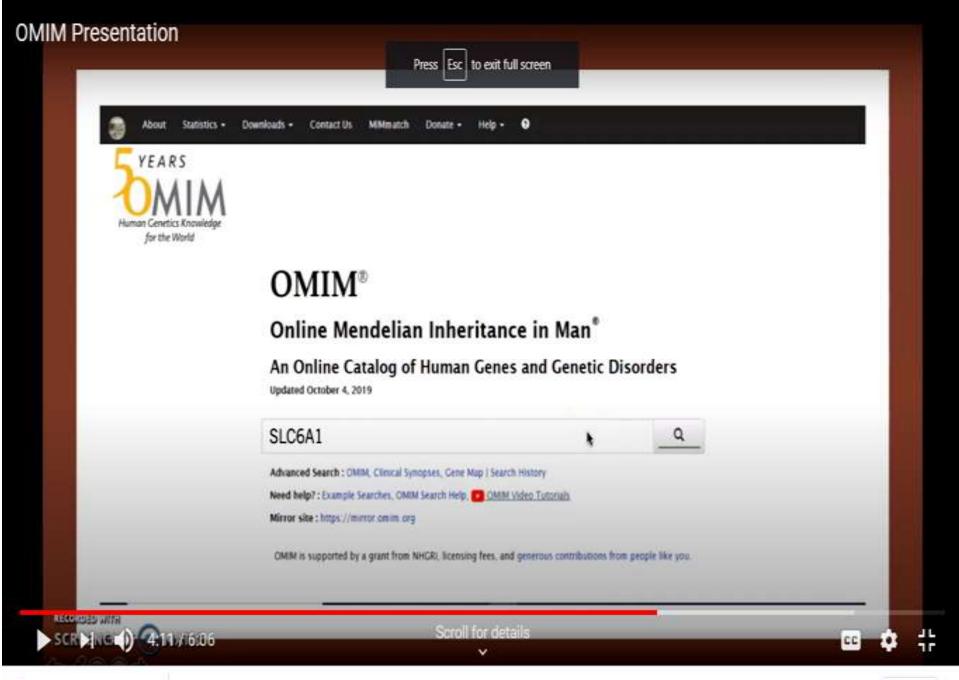
INTRODUCTION

- Online Mendelian Inheritance in Man (OMIM) is a continuously updated catalogue of human genes and genetic disorders.
- OMIM focuses primarily on inherited, or heritable, genetic diseases.
- It is considered to be a phenotypic companion to the human genome project.

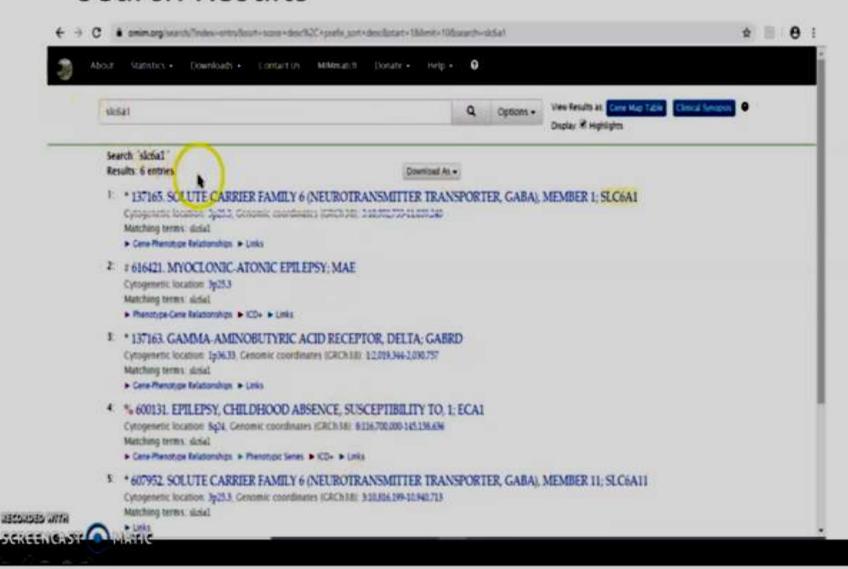
- During search exclude common words like genes or diseases
- Putting + in front of multiple words.

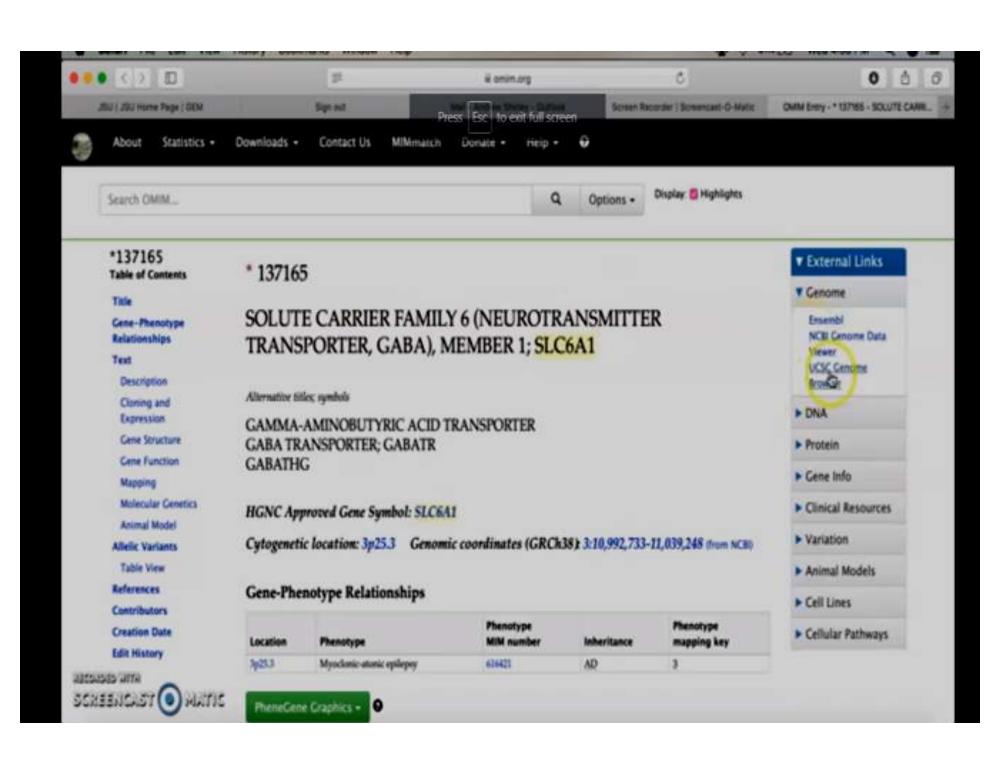


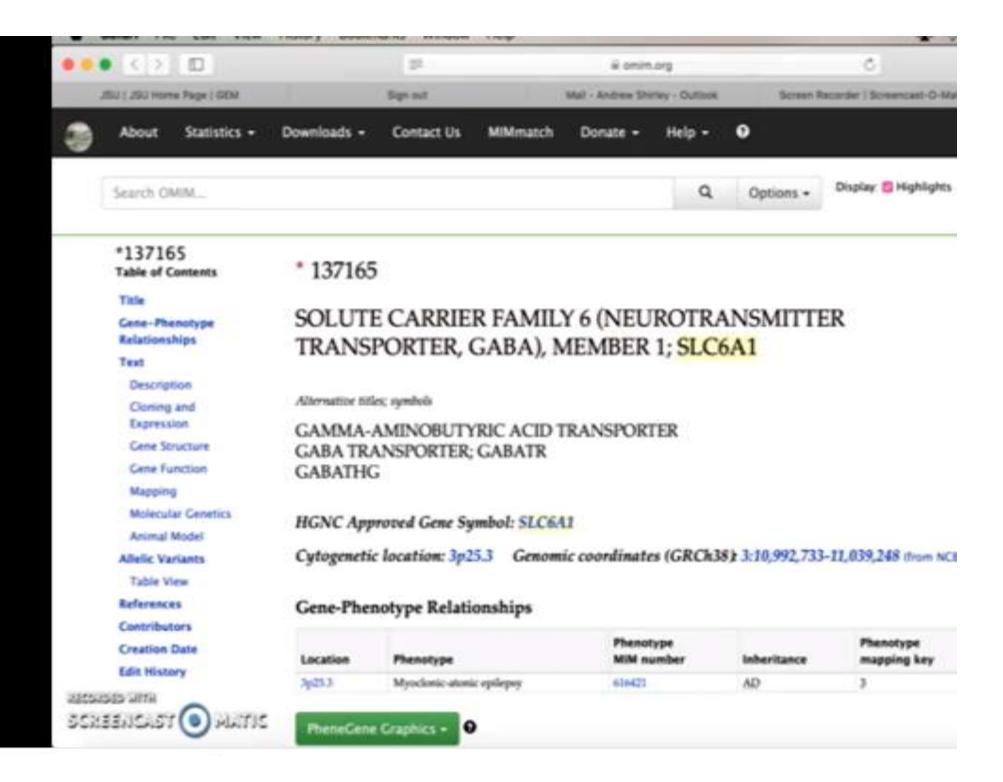




Search Results

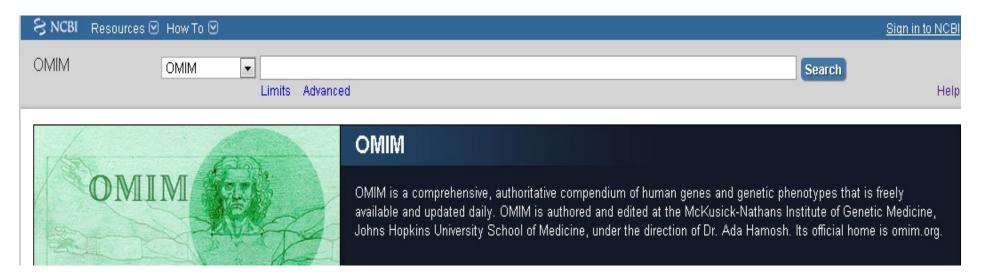






OMIM database

- Online Mendelian Inheritance in Man (OMIM) information on all known mendelian disorders linked to over 12,000 genes"
- "Started at 1960s by Dr. Victor A. McKusick as a catalog of mendelian traits and disorders"
- Linked disease data
- Links disease phenotypes and causative genes
- Used by physicians and geneticists



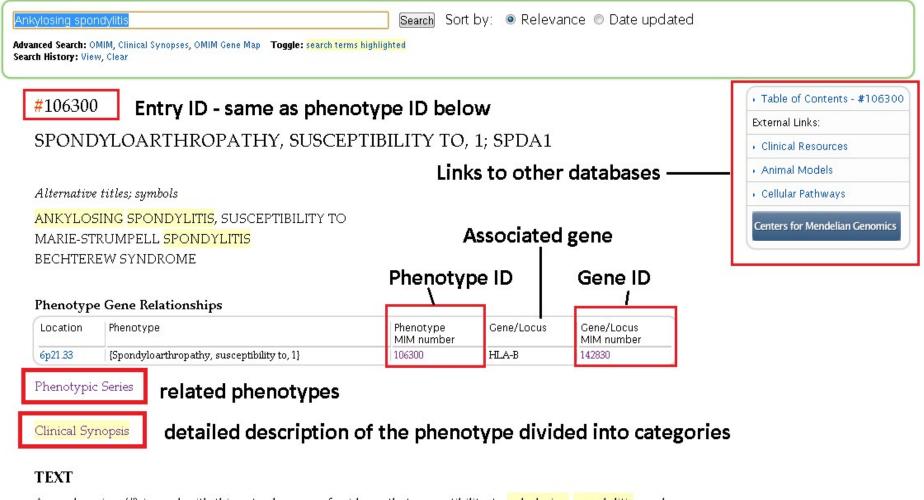
OMIM – basic search

• Each search results entry has *, +, # or % symbol

Number of Entries in OMIM (Updated 12 September 2013) :						
Prefix	Autosomal	X Linked	Y Linked	Mitochondrial	Totals	
Gene description	13,615	664	48	35	14,362	
+ Gene and phenotype, combined	112	4	0	2	118	
Phenotype description, molecular basis known	3,578	278	4	28	3,888	
% Phenotype description or locus, molecular basis unknown	1,600	133	5	0	1,738	
Other, mainly phenotypes with suspected mendelian basis	1,754	119	2	0	1,875	
Totals	20,659	1,198	59	65	21,981	

- # entries are the most informative as molecular basis of phenotype genotype association is known is known
- Will do search on: Ankylosing spondylitis (AS)
- AS characterized by chronic inflammation of spine

OMIM-entries



A number sign (#) is used with this entry because of evidence that susceptibility to ankylosing spondylitis can be conferred by variation in the HLA-B27 allele (142830.0001) on chromosome 6p21.3.

Description

Spondyloarthronathy (SpA) one of the commonest chronic rheumatic diseases, includes a spectrum of related

OMIM Gene ID -entries

+142830

MAJOR HISTOCOMPATIBILITY COMPLEX, CLASS I, B; HLA-B

Alternative titles; symbols

HLA-B HISTOCOMPATIBILITY TYPE

Link to other databases to obtain DNA or protein sequences and any other information

Other entities represented in this entry:

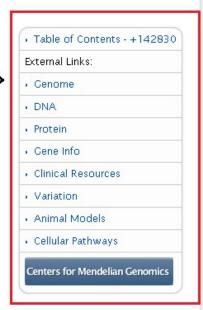
ABACAVIR HYPERSENSITIVITY, SUSCEPTIBILITY TO, INCLUDED

SYNOVITIS, CHRONIC, SUSCEPTIBILITY TO, INCLUDED DRUG-INDUCED LIVER INJURY DUE TO FLUCLOXACILLIN, INCLUDED

HGNC Approved Gene Symbol: HLA-B

Cytogenetic location: 6p 21.33 Genomic coordinates (GRCh37): 6:31,321,648 - 31,324,988 (from NCBI)

Location	Phenotype	Phenotype MIM number
6p21.33	{Abacavir hypersensitivity, susceptibility to}	
	{Drug-induced liver injury due to flucloxacillin}	
	{Spondyloarthropathy, susceptibility to, 1}	106300
	{Stevens-Johnson syndrome, susceptibility to}	608579
	{Synovitis, chronic, susceptibility to}	
	{Toxic epidermal necrolysis, susceptibility to}	608579



Other phenotypes

associated with
the gene

TEXT

For background information on the major histocompatibility complex (MHC) and human leukocyte antigens

OMIM-Finding disease linked genes

- Read the report of given top gene linked phenotype
 - Mapping Linkage heterogeneity section

Mapping

Gu et al. (2009) conducted a genomewide scan followed by fine mapping analysis in a 4-generation Han Chinese family with ankylosing spondylitis and obtained a maximum lod score of 4.02 at D6S273 (theta = 0.0) on chromosome 6, verifying the HLA-B locus.

Linkage Heterogeneity

To identify major loci controlling clinical manifestations of AS, Brown et al. (2003) performed genomewide linkage analysis on 188 affected sib-pair families containing 454 affected individuals. Heritabilities of the traits studied were as follows: age at symptom onset, 0.33 (p = 0.005); disease activity assessed by the Bath Ankylosing Spondylitis Disease Activity Index (BASDAI), 0.49 (p = 0.0001); and functional impairment assessed by the Bath Ankylosing Spondylitis Functional Index (BASFI), 0.76 (p = 0.0000001). No linkage was observed between the MHC and any of the traits studied. Significant linkage (lod = 4.0) was observed between a region on chromosome 18p and the BASDAI. Age at symptom onset showed suggestive linkage to chromosome 11p (lod = 3.3). Maximum linkage with the BASFI was seen at chromosome 2q (lod = 2.9; see SPDA3, new). Brown et al. (2003) concluded that these clinical manifestations are largely determined by a small number of genes not encoded within the MHC.

In a multistage study involving 12,701 SNPs and patients with autoimmune diseases, including ankylosing spondylitis, the Wellcome Trust Case Control Consortium and the Australo-Anglo-American Spondylitis Consortium (2007) identified significant association with SNPs in the ARTS1 gene (ERAP1; 606832) (combined results, $p = 1.2 \times 10(-8)$ to $3.4 \times 10(-10)$) on chromosome 5q15. Association was also found with SNPs in the IL23R gene (607562) on chromosome 1p31.3: in combined analysis, the strongest association was at rs11209032 (odds ratio, 1.3; $p = 7.5 \times 10(-9)$). The association remained strong when only individuals who self-reported as not having inflammatory bowel disease (see IBD17, 612261) were considered, and was still strongest at rs11209032 ($p = 6.9 \times 10(-7)$).

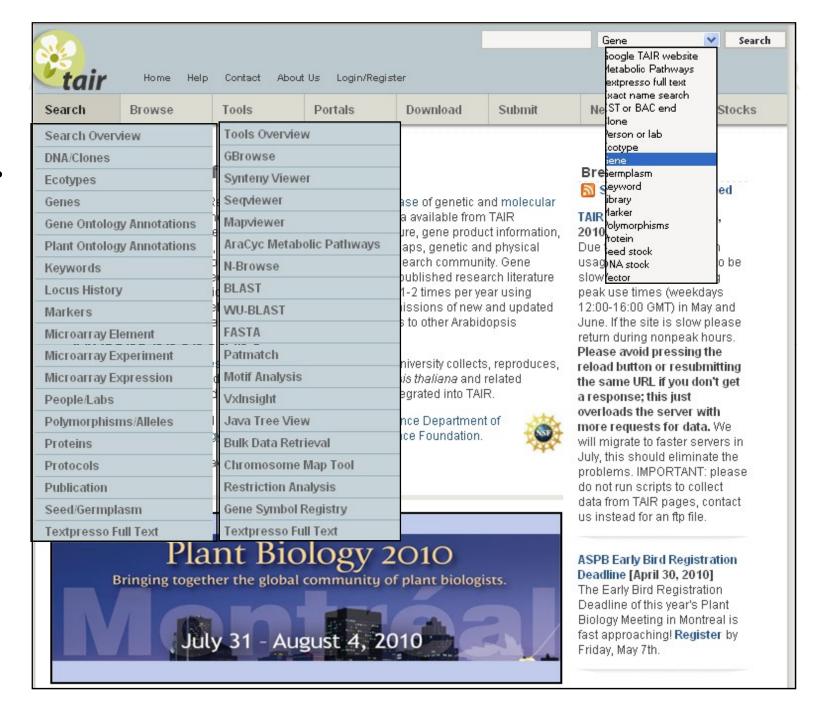
- Go back to the original results
 - Previously seen entry *607562 IL23R

Introduction to TAIR

- The Arabidopsis Information Resource:
 - www.arabidopsis.org
- Curation at TAIR
 - Gene structure annotations
 - Gene / protein functional annotations
 - Partner with the PMN: Metabolic pathway curation
- External resource integration at TAIR
 - Data sets
 - Biological materials
 - Other databases

External resource integration at TAIR

- Data sets (viewable within TAIR)
 - Arabidopsis EST sequences
 - Other plant EST sequences (selected dicots and monocots)
 - Arabidopsis and Brassica cDNAs
 - non-coding RNAs
 - Alternative gene predictions
 - Transcript expression data
 - Peptide expression data
 - Epigenetic features
 - Ecotype-specific polymorphisms
 - Promoter elements
 - Post-translational modifications
 - Interaction partners
 - Orthologs
 - Publications
- Biological materials (provided by Arabidopsis Biological Resource Center-ABRC)
 - Seed stocks
 - DNA resources



•

Accessing data and resources at TAIR

- Gather information about gene(s) of interest
 - Locus page
 - GBrowse
 - NBrowse (interaction viewer)
 - Synteny viewer

THANK YOU