

Starter cultures are selected bacterial or fungal strains of food-grade microorganisms of known and stable metabolic activities, either pure or mixed, used to initiate a fermentation process.



- Starter cultures are group of active, carefully selected and desirable microorganisms used in production of cultured dairy products (dahi, yoghurt and cheese).
- Starter can produce particular characteristics (appearance, body, texture, flavour) in the milk.
- ☐ Produce lactic acid from lactose. Certain starters specifically produce flavouring compounds (diacetyl).

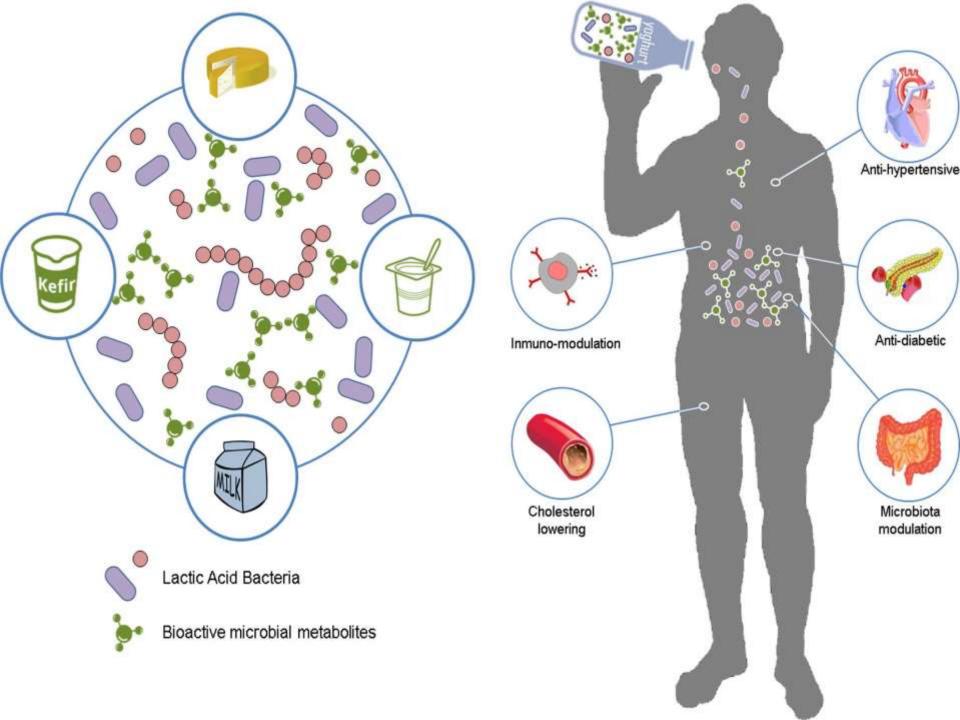


## **Function of Starters.....**

Function	Result
Acid production	☐ Gel formation
	☐ Expulsion (syneresis) of whey for texturing
	□ Preservation of milk
	☐ Helps in the development of flavour
Flavour	☐ Formation of flavour compounds like diacetyl and acetaldehyde
Preservation	☐ Lowering of pH and redox potential
	□ Production of lactic acid
	□ Production of antibiotics
	□ Production of H <sub>2</sub> O <sub>2</sub>
	☐ Production of acetate
Gas formation	☐ Eye formation in certain cheeses
	☐ Production of open texture Ex. blue veined cheese
Stabilizer formation	☐ Development of body and viscosity
	Ex. Polysaccharide materials
Lactose utilization	□Reduces the development of gas and off flavours
	☐ Suitable for lactose intolerant people
Lowering of redox potential	☐ Helps in preservation
	☐ Helps in development of flavour


### Significance of Starters in Milk Fermentation.....

- Enrichment of human diet through a wide variety of flavours, aroma and texture of foods.
- Preservation of foods via lactic acid, alcoholic, acetic acid and alkaline fermentations.
- Bio-enrichment of food with proteins, essential amino acids, essential fatty acids and vitamins.
- Nutritional benefits (promotion of growth and digestion, improvement of bowel movements, suppression of cancer, suppression of blood cholesterol, suppression of tumors and fulfilling the needs of lactose intolerant people).

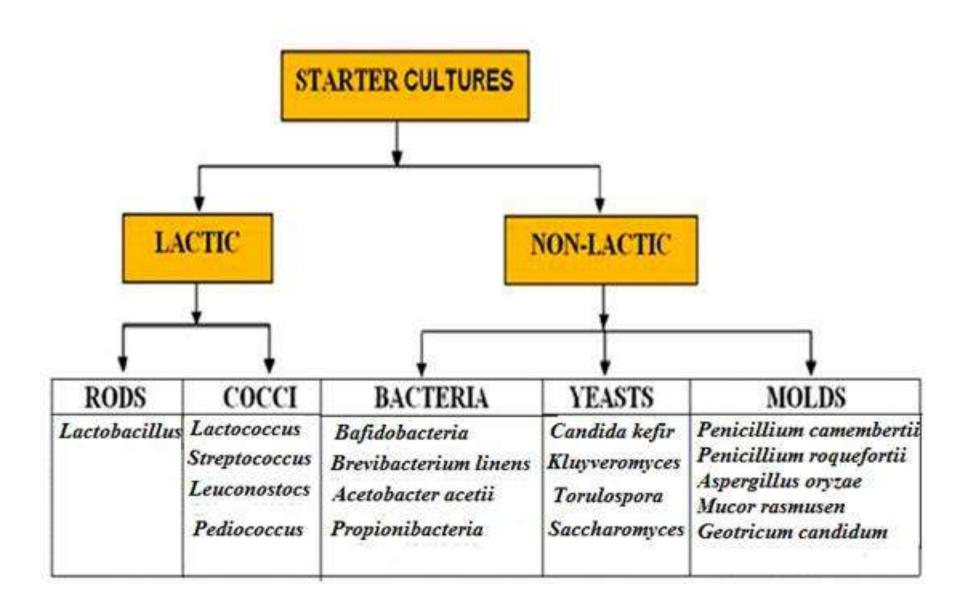


### Scope of Fermented Milk Industry.....

- Probiotic based fermented milk products has taken up the fastest market during the last decade. This led to the promotion of value-added products (probiotic and other functional yoghurts, reduced-fat, enriched milk products, fermented dairy drinks and organic cheese).
- Another important global trend is increasing demand for consumer convenience.
- Fermented milks containing various nutrients are being tested as curatives for specific diseases.



# Classification /taxonomic groups as per Bergey's Manual



#### Genus Lactococcus:

- L. lactis subsp. lactis, subsp. cremoris and subsp. lactis biovar diacetylactis.
- Characteristics (a) possession of identical isoprenoid quinones and enzyme, β-phosphogalactase (b) indistinguishable lactic dehydrogenase
- L. lactis is of significance in dairy fermentations. When grown in milk, >95% of their end product is lactic acid.
- Optimum growth temperature is between 25-30°C and weakly proteolytic.
- L. lactis subsp. lactis var. diacetylactis converts citrate to diacetyl,
   CO<sub>2</sub>, and other compounds.

Lactococcus lactis subsp lactis			3	Acid producer but non-flavour producer	
Lactococcus lactis subsp cremoris				Acid producer but non-flavour producer	
Lactococcus diacetylactis	lactis	subsp	lactis	biovar	Both acid & flavour producer

#### Genus Streptococcus:

- Gram-positive organisms that usually form pairs or chains.
- Four general groups designated by Sherman are (1) pyogenic (S. agalactiae) (2) viridans (S. thermophilus) (3) enterococcus (S. faecalis) (4) lactic (S. lactis, S. cremoris, S. diacetylactis).
- Starter culture is Streptococcus thermophilus. This is a yoghurt culture, thermophilic with optimum growth temperature of 38-42 C.



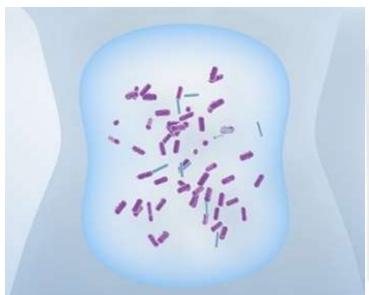
#### Genus Leuconostoc:

- Leuconostoc spp. used in dairy industry are heterofermentative, produce diacetyl, carbon dioxide, and acetoin from citrate.
- Normally used along with lactic acid bacteria in multiple or mixed strain starter cultures for producing flavour compounds.
- Grow poorly in milk and lack sufficient proteolytic ability to grow in milk.
- Convert excess acetaldehyde to diacetyl, thus reducing undesirable "green" flavor. L. cremoris, L. dextranicum

#### Genus Lactobacillus:

- Lactobacillus delbruekii subsp. bulgaricus is used for the preparation of yoghurt along with Streptococcus thermophilus (symbiotic relationship).
- Lactobacillus acidophilus is a probiotic culture, used for preparation of acidophilus milk and other probiotic milk products like Bioghurt etc.







### Classification of lactobacillus based on glucose fermentation

Obligately homofermentative



Ferment hexose sugars to lactic acid by EMP pathway.

Facultatively heterofermentative

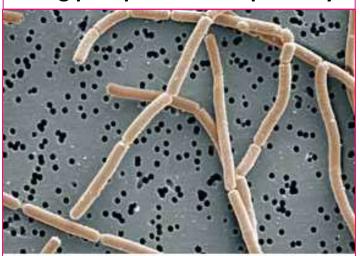
Obligately heterofermentative



Ferment hexose sugars either only to lactic acid or to LA, acetic acid, ethanol. Pentose sugars are fermented to lactic and acetic acid via phosphoketolase pathway.

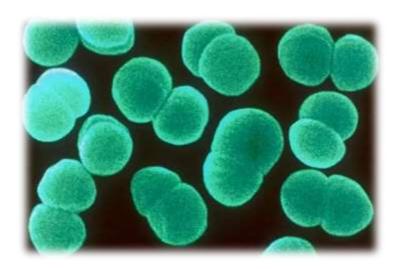
Growth Lactic acid at 45°C Species Products at 15°C isomer Homofermentative L. delbrueckii Yogurt, koumiss, D subsp. bulgaricus kefir, Italian and Swiss cheeses subsp. lactis Hard cheese D DI. L. acidophilus Acidophilus milk, laban Yogurt, Swiss L. helveticus DL cheese Facultatively heterofermentative L. casei subsp. casei Hard cheese Obligately heterofermentative Kefir DI. L. kefir

Ferment hexose sugars to LA, acetic acid (or ethanol), and CO<sub>2</sub> using phosphoketolase pathway.



#### Genus Pediococcus:

- Dairy starter: P. acidilactici and P. pentosaceus.
- It divide alternatively in two perpendicular directions to form tetrads that differentiate them morphologically from other lactic acid bacteria.
- Cells do not form spores or capsules, Gram-positive cocci
  of uniform size, produce DL-lactate, catalase negative
  and non-motile.
- Pediococcus spp. have been found in cheese.



### Genus Bifidobacterium:

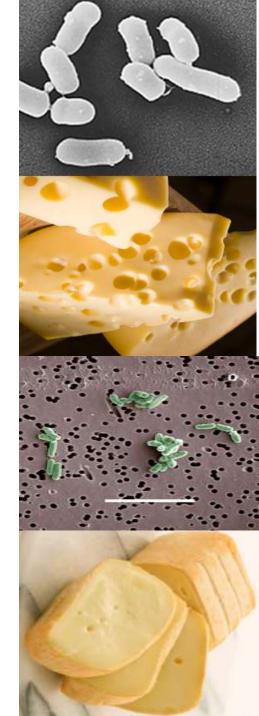
- Produce lactic and acetic acids in the ratio of 2:3.
- Possess enzyme fructose-6-phosphate phosphoketolase which is lacking in LAB.
- Found in gut of infants, intestines of man, animals and honeybees.
- Used in preparation of therapeutic fermented milk products.
- Members: B. bifidum, B. longum, B. infantis etc.
- Optimum growth temperature: 37-41°C.
- Anaerobic conditions are essential for optimum growth.
- Milk fermented with bifidobacteria has distinctive vinegar taste due to production of acetate plus lactate from the metabolism of carbohydrates.

### Genus Propionibacterium:

- Non-spore-forming, pleomorphic, Grampositive rods that produce large amounts of propionic, acetic acid and CO<sub>2</sub> from sugars and LA.
- P. freudenreichii and P. shermanii are used in Swiss cheese.
- Ability to produce large gas holes in cheese during ripening/maturation period. *P. jensenii, P. thoenii* are other organisms in these genera.

#### Genus Brevibacterium:

- *B. linens* is used in preparation of bacterial surface ripened cheeses.
- Imparts distinctive, reddish orange colour to the rind of Brick cheese.



#### Genus Enterococcus:

- Gram-positive, catalase-negative cocci, produce L(+)
  lactic acid homofermentatively from glucose, and also
  derive energy from degradation of amino acids.
- Used as food safety indicators and have a possible involvement in foodborne illness.
- Enterococci are also used as starter cultures in some southern European cheeses.
- E. faecalis and E. faecium are probiotics for prevention and treatment of intestinal disorders.



- White mold is used in manufacture of surface mold ripened cheese (Camembert). eg: P. camemberti,
- Blue mold is used in manufacture of internal mold ripened cheese (Roquefort). eg: P. roqueforti
- Geotrichum candidum is used in the manufacture of Viili (cultured product of Finland) where the mold grows on the surface of the milk to form the white velvety layer.



# Mold ripened dairy products



Yeasts are used in the manufacture of Kefir and Kumiss Kefir grains: Kefir grains consist of a mixture of microorganisms (Candida kefir, Kluyveromyces marxianus, Saccharomyces kefir).

Kumiss: Important starter microflora of kumiss include Torulopsis spp., Kluyveromyces marxianus var lactis, Saccharomyces cerevisiae

