# TETRACYCLINE

Presented by Mr. Chaitanya Prasad Meher, Asst.Prof.



-a broad-spectrum antibiotics.

-It is commonly used to treat acne, infection, and other infections caused by bacteria.

-The first of these compounds was chlortetracycline followed by oxytetracycline and tetracycline.

## **Tetracyclines**

## Definition:

Tetracyclines are octahydro napthacene derivatives which are bacteriostatic and broad spectrum antibiotics that kills certain infection- causing microorganisms and are used to treat wide variety of infections.

# Introduction:

 Tetracyclins isolated from Streptomyces
 Tetracyclines are introduced 50 years ago as potent broad spectrum antibiotics.

They are bio synthesized from acetic acidand propionic acid units in microorganisms.

\* Tetracyclines possess a wide spectrum of activity i.e. gram+ve and gram-ve bacteria.
\* They are mainly designed for oral route but parenteral and topical forms are available.

 At present, for many reasons such as toxicity,drug resistance, the development of more effectives, the uses of tetracyclines have been largely declined. **Classification:** Based on **Duration of action :** Short acting(half-life 6-8hrs) Tetracycline Chlortetracycline Oxytetracycline Intermediate acting(half-life12hrs) Demeclocycline Methacycline Long acting(half-life is 16hrs) Doxycycline Minocycline Tigecycline

According to source : Naturally occurring Tetracycline Chlorotetracycline Demeclocycline Semi-synthetic Doxycycline Lymecycline Meclocycline **Prodrugs:** Rolitetracycline Lymelicycline Pipacycline Guamecycline

### sources

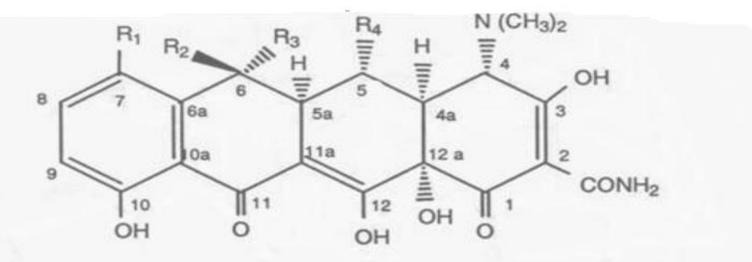
Tetracyclines are obtained from various species of Streptomyces bacteria by fermentation technology

Chlortetracyclin(aureomycin) – from streptomyces aureofaciens.

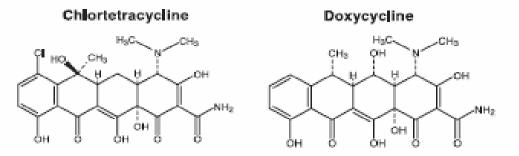
Oxytetracycline (Terramycin)– from Streptomyces rimosus.

**Chemistry** 

- The basic tetracycline structure consists of four benzene rings with various constituents on each ring.
- The crystalline bases are faintly yellow, odorless, slightly bitter compounds. They are only slightly soluble in water at pH 7 but they can form soluble sodium salts and hydrochloride.

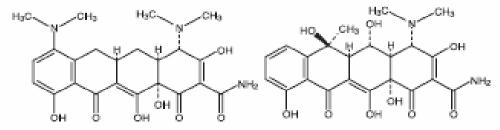


Name	R <sub>1</sub>	R <sub>2</sub>	R <sub>3</sub>	R <sub>4</sub>
Name	R1	112	13	14
Tetracyclines	H	OH	CH <sub>3</sub>	Η
Chlortetracycline	Cl	OH	CH <sub>3</sub>	Н
Oxytetracycline	Н	OH	CH <sub>3</sub>	OH
Demeclocycline	Cl	OH	H	Н
Methacycline	Н	CH <sub>2</sub>	-	OH
Doxycycline	H	CH <sub>3</sub>	Н	OH
Minocycline	N(CH <sub>3</sub> ) <sub>2</sub>	Н	Н	Н
Meclocycline	Cl	CH <sub>2</sub>	-	OH

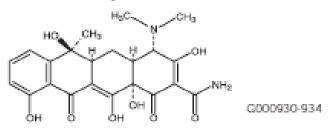


Minocycline

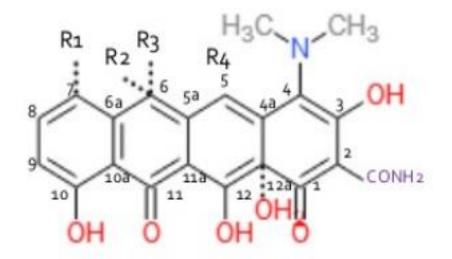
Oxytetracycline



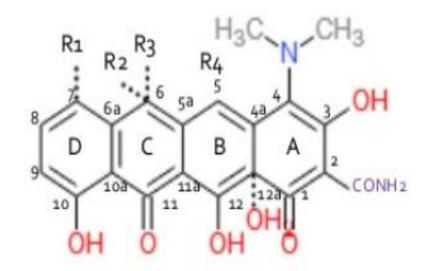
Tetracycline



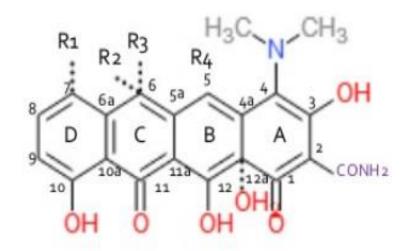
## **Structure activity relationship**



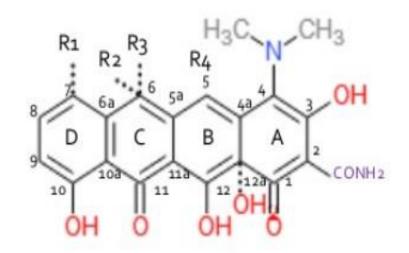
- All derivatives containing less than four rings are inactive
- Substitution at 1,2,3,4,10,11,11a, and 12 represent hydrophillic property that cannot be charged drastically.
- Replacement of amide at c-2 with aldehyde or nitrile abolishes activity



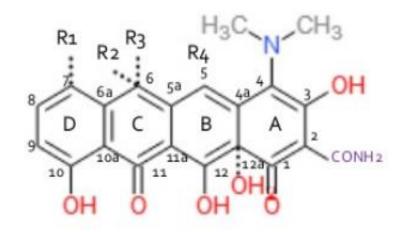
- A slight modification of ring A can be done without much loss of activity
- Aromatisation of ring C gives in hydro tetracycline which is loess active than natural one.



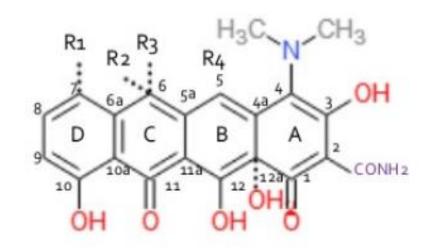
- The hydrophobic part of the molecule from C-5 to C-9 may be altered in various ways:
- modifications at C-6 and C-7 in particular afford products having greater chemical stability.
- increased antibiotic activity and more favourable pharmacokinetics



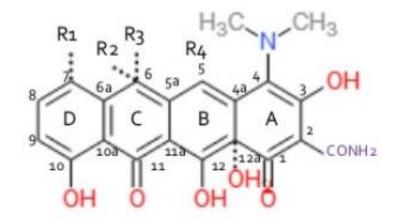
- Dehydrogenation to form a double bond between C-5a and C-11a markedly decreases activity
- Polar substituents at C-5 and C-6 contribute decreased lipid versus water solubility to the tetracycline



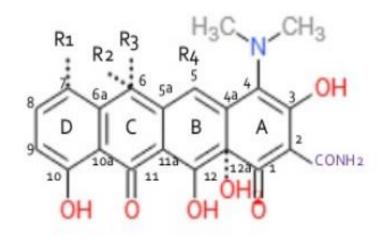
- Retention of the configuration of the asymmetric centres C-4, C-4a and C-12a is essential, whereas the configurations at C-5, C-5a and C-6 may be altered:
- The amide hydrogen may be replaced with a methyl group, but larger groups have a deleterious effect except for those which are elilminated spontaneously in water.



2)The dimethyl amino group may be replaced by a primary amino group without loss of *in vitro* activity but all other changes so far lead to decreased bacteriostatic action.



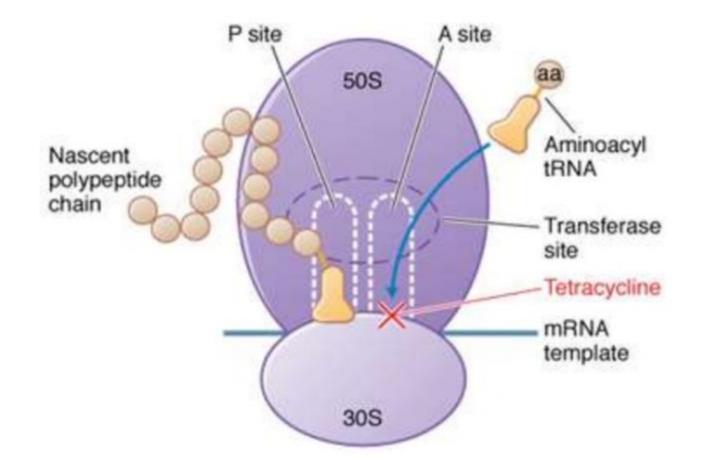
- Mono alkylation of amide group result in loss of activity
- Presence of electron withdrawing group (cl- or Na+) and electron donating group (dimethylamine) at c7 increaes activity.

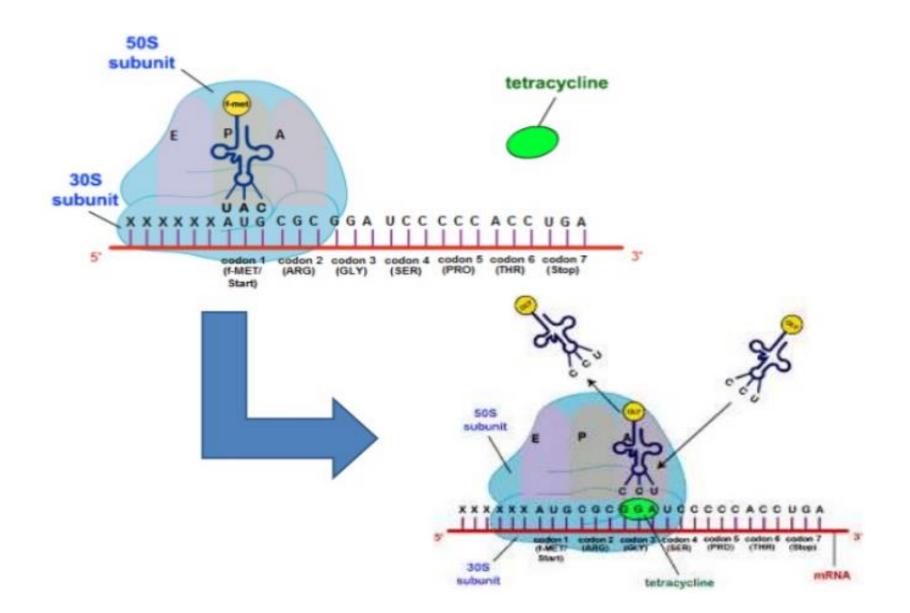


- Epimerization at C-5a gives or dehydrogenation and double bond formation between 5a and 11a markedly decreases activity.
- Alkyl substitution at c-11a leads to inactive compound because inolisable β-diketone at c-11a and 12 is essential for activity.

## **Mechanism of Action**

- Following uptake into susceptible organisms by active transport, tetracyclines act by inhibiting protein synthesis.
- Inside the bacterial cell, tetracycline bind reversibly to the 30s subunit of the bacterial ribosome, blocking the binding of aminoacyl-tRNA to the acceptor site on the mRNA complex.
- This prevents addition of amino acids to the growing peptide & bacterial protein synthesis is blocked.





#### Therapeutic Uses

#### 1. Rickettsial Infections

 Doxycycline is the drug of choice for treatment of Rocky Mountain spotted fever (fever and skin spots caused by ticks).

#### 2. Mycoplasma Infections

 Treatment of pneumonia with tetracycline shortens the duration of fever, cough, malaise (discomfort, illness, or unease), fatigue, pulmonary rashes, and radiological abnormalities in the lungs

#### 3.Chlamydia Infection

- Trachomatis (Eye disorder) and inclusion conjunctivitis
- Nonspecific urethritis, Acute pelvic inflammatory disease.

#### 4. Bacillary Infections

 Tetracyclines are effective for acute and chronic infections including Tularemia (acute plague), Cholera (Vibrio cholera) and gonorrhea.

#### 5. Other Infections

- Acne: Tetracyclines are useful acne vulgaris.
- Gastrointestinal infection
- Sexual infection: Syphilis, Gonorrhoea, etc.

#### Adverse Effect

- GI Problem: Nausea, vomiting, diarrhoea, abdominal discomfort, epigastric burning etc.
- Phototoxicity: Sun burn-like skin reaction on exposed part, Onycholyris (detached nail), pigmentation nail etc.
- Hepatotoxicity: Fatty liver, jaundice, acidosis, azotemia (increased nitrogenous bodies in blood)
- Renal Toxicity: Aggregate uremia, azotemia (due to metabolism of amino acid)
- Noncalcified Bone: discoloration and pigmentation of teeth in children may occur due to tetracycline intake by pregnant women
- Hypersensitivity reaction: Rashes, urticaria, generalized exfoliative dermatitis, angioedema, anaphylaxis, burning eye, vaginitis etc.
- Super infection: through mouth, skin or vagina may be involved; intestinal super infection is most prominent, pseudomembranous enterocolitis is most serious