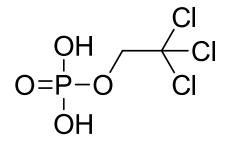
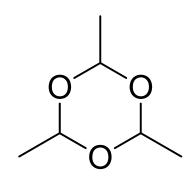
Triclofos sodium



Paraldehyde



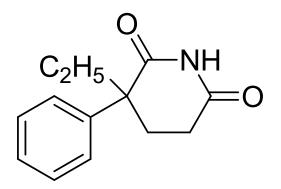
MOA-It is a CNS depressant drug but the exact mechanism is unknown.

USES- Sedative and hypnotics

MOA-The exact mechanism of this effect is unknown. Paraldehyde is believed to reduce the release of acetylcholine in response to neuronal depolarization.

USES-Paraldehyde was used historically as a sedative and hypnotic.

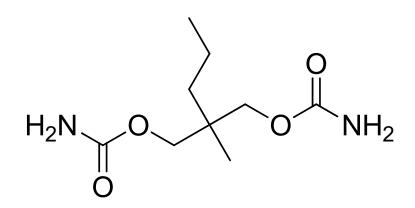
Glutethimide



MOA-Glutethimide, It was introduced in 1954 as a safer alternative to barbiturates. Its exact mechanism of action is unknown but Glutethimide seems to be a GABA agonist which helps induce sedation. It cause addiction and withdrawal symptoms.

Uses-For the treatment of insomnia.

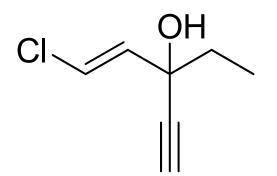
Meprobamate



MOA- Meprobamate's mechanism of action is not fully understood. meprobamate is reported to act at multiple sites in the central nervous system. It binds to the GABA_A receptors, leading to inhibitory effects on the neurons transmitting signals in the reticular formation and spinal cord.

Uses-For the management of anxiety disorders.

Ethchlorvynol

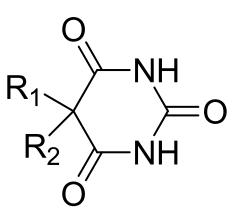


MOA- Although the exact mechanism of action is unknown, ethchlorvynol appears to depress the central nervous system in a manner similar to that of barbiturates. Barbiturates bind at a distinct binding sites associated with a Cl⁻ Ion channel at the GABA_A receptor, increasing the duration of time for which the Cl⁻ ion channel remain open.

USES-Used for short-term hypnotic therapy in the management of insomnia.

SAR of barbiturates

Barbiturates are represented by the general structure



Both hydrogen atoms present at the 5th position of barbituric acid must be replaced because if hydrogens are present at 5th it leads to tautomerisation to highly acidic trihydroxypyrimidine